


Game Rules

Objectives

Players must try to pot their ball with the least number of strokes. Player with the least number of strokes at the end of a course wins.

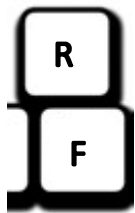
Controls

When it's the players turn:



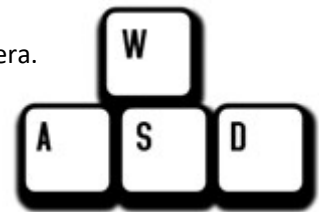
Use the Up and Down arrow keys to control the power of the shot.

Use the Left and Right arrow keys to control the direction of the shot.



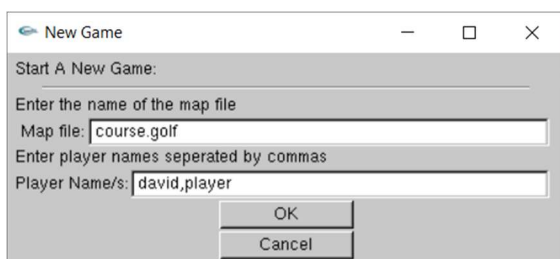
Use R, F keys to Zoom In and Zoom Out.

Use W, A, S, D keys to move the camera.



Start Local Game

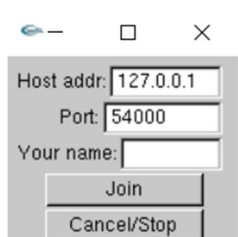
Click Start Local Game to start an offline game.



In the Start Local Game window input the name of the map file, by default 2 course are available course.golf and course2.golf however players can create their own maps using the format of .golf. Input name of players delimited by commas. The game allows for unlimited number of players however a small number of 1-8 players is recommended for enjoyment.

Host Online 1v1

To host an online mini golf game, press this button and input the map file to be used, port and your name. Click Start Listening to start online game a wait for opponent.



Join Online 1v1

To join an online game, input the host IP address and port followed by your name. Click Join.

