

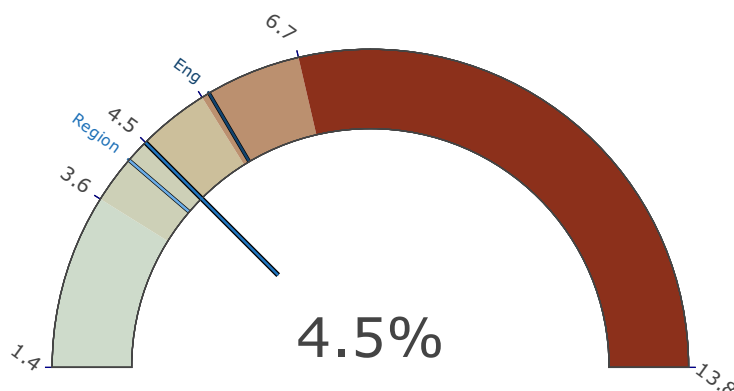


Department
for Education

NEET and participation LA score- card

LA demo

NEET and not known

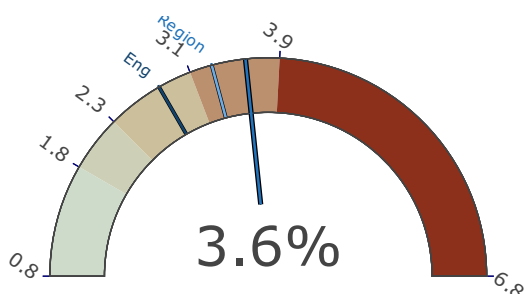


4.5%, up z pts

Region demo: 4.2%, down -0.4 pts.

England: 5.5%, stable 0 pts.

Annual changes are since end 2020.

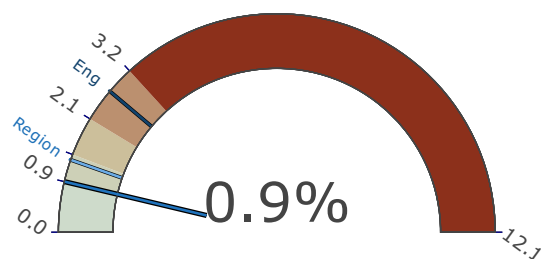


3.6%, down -0.4 pts

Region demo: 3.3%, down -0.5 pts.

England: 2.8%, up 0.1 pts.

Annual changes are since end 2020.



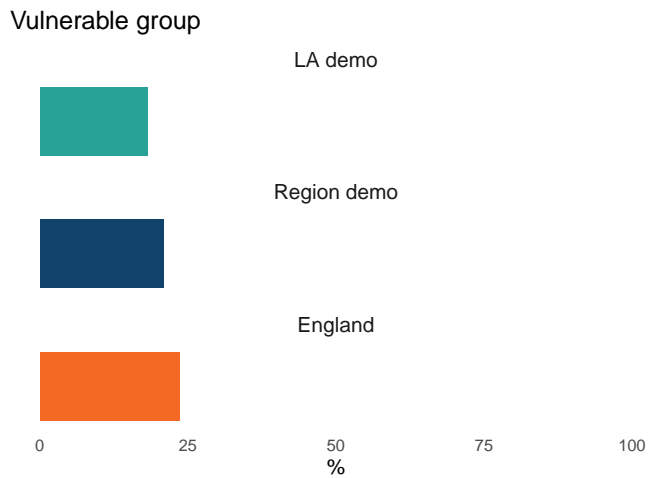
0.9%, stable 0 pts

Region demo: 1.3%, down -0.3 pts.

England: 2.7%, down -0.1 pts.

Annual changes are since end 2020.

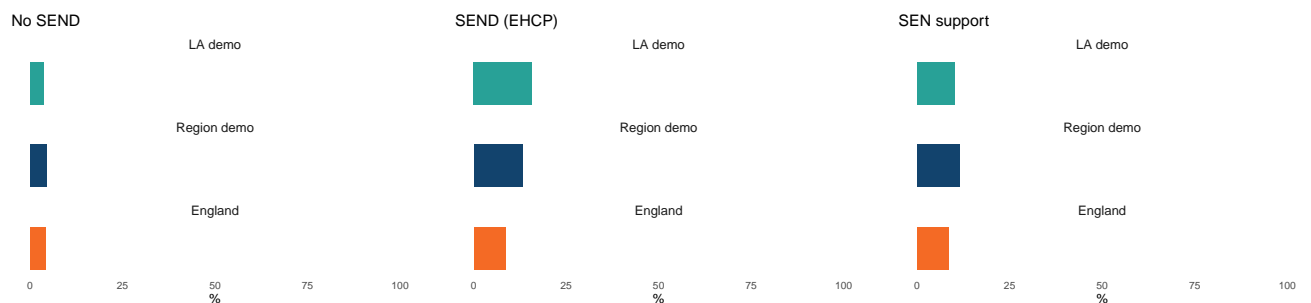
Vulnerable Groups NEET



A young person is said to be in a vulnerable group if they have any of the following characteristics (taken from IC01 of the NCCIS returns):

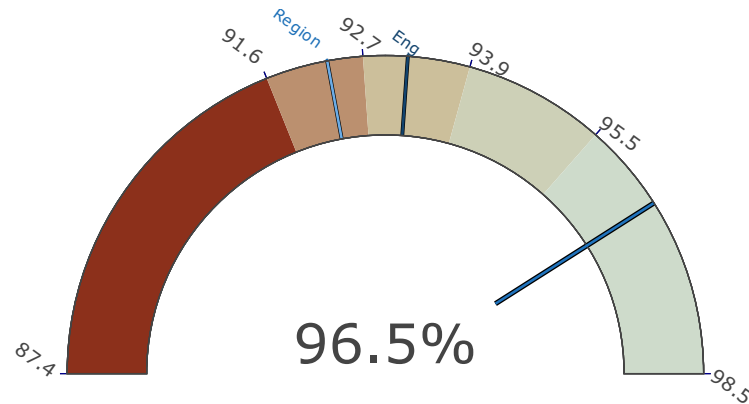
- 110 - Looked after/In care
- 130 - Refugee/Asylum seeker
- 140 - Carer-not own child
- 150 - Disclosed substance misuse
- 160 - Care leaver
- 170 - Supervised by YOT
- 190 - Parent-not caring for own child
- 200 - Alternative provision

210 - Mental health flag



Participation

Participating in education and training



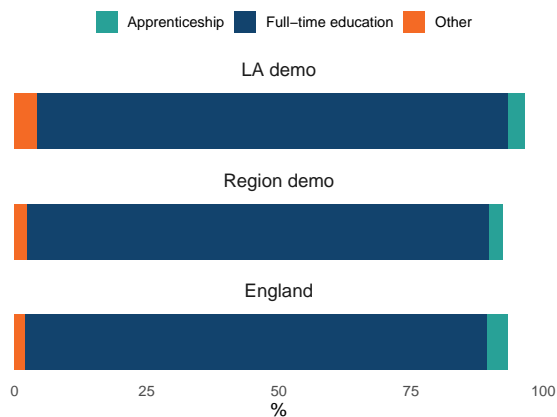
96.5%, down -0.2 pts

Region demo: 92.3%, down -0.4 pts.

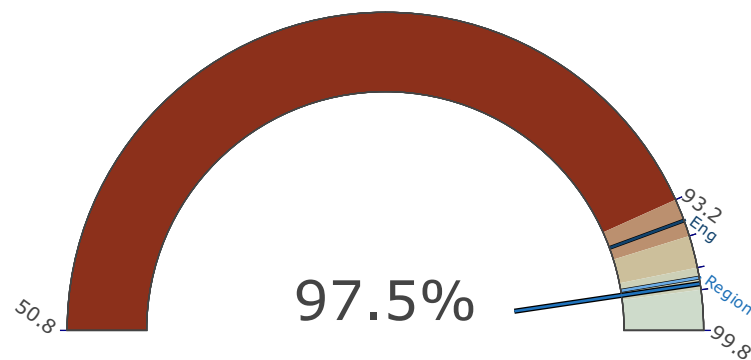
England: 93.2%, up 0.6 pts.

Annual changes are since March 2021.

Type of education and training



September Guarantee: % offered an education place



97.5%, down -0.2 ppts

Region demo: 97.2%, up 0.4 ppts.

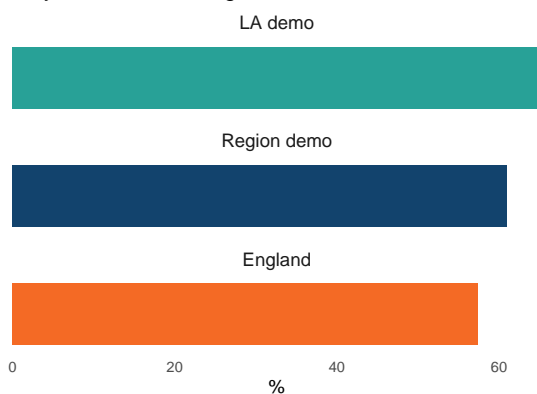
England: 94.3%, down -0.7 ppts.

Annual changes are since September 2020.

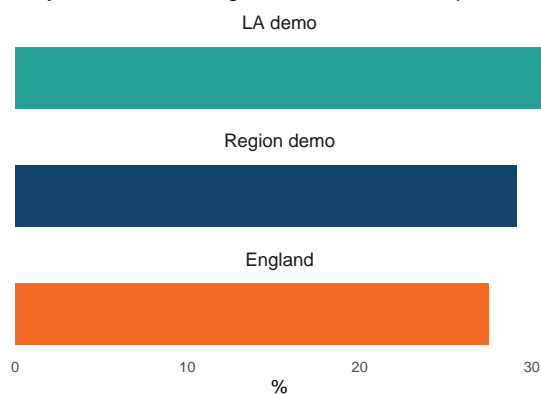
Contextual - attainment and attendance

Post 16 attainment

% 19 year olds achieving level 3

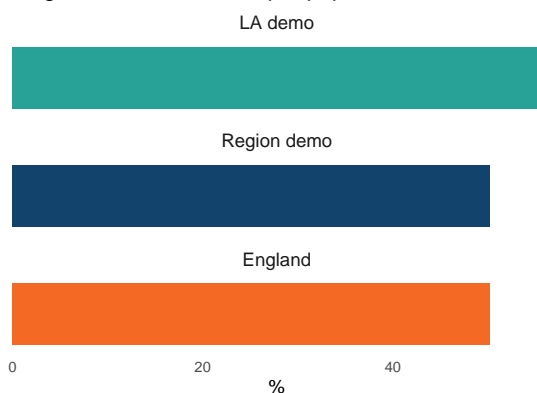


% 19 year olds achieving GCSE 9–4 standard pass in Engl

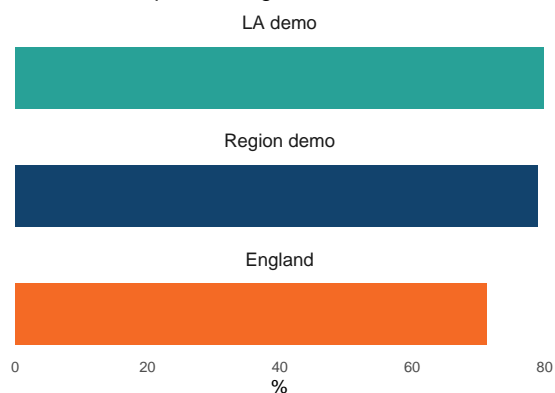


GCSE attainment

Average attainment 8 score per pupil

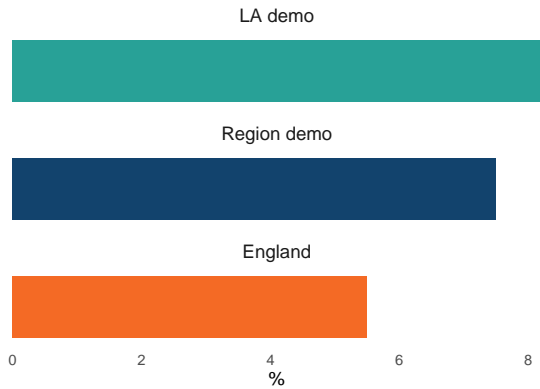


% 9–4 standard pass in English and maths GCSEs

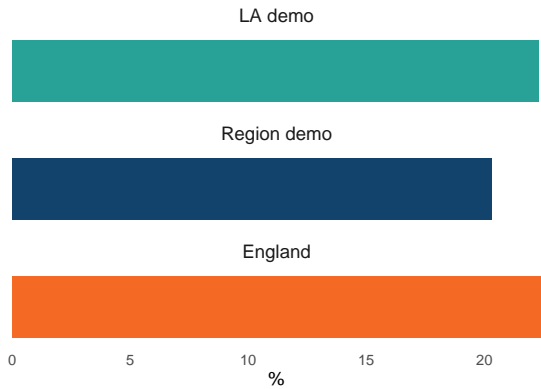


School attendance

Overall absence (% of sessions)



Persistent absentees (% of pupils)



16-17 LA population

4237

ONS estimate

6595

Recorded on CCIS