



City of Detroit Police Department

911 Calls - Leadership Report

Number of 911 Calls

911 Call Category

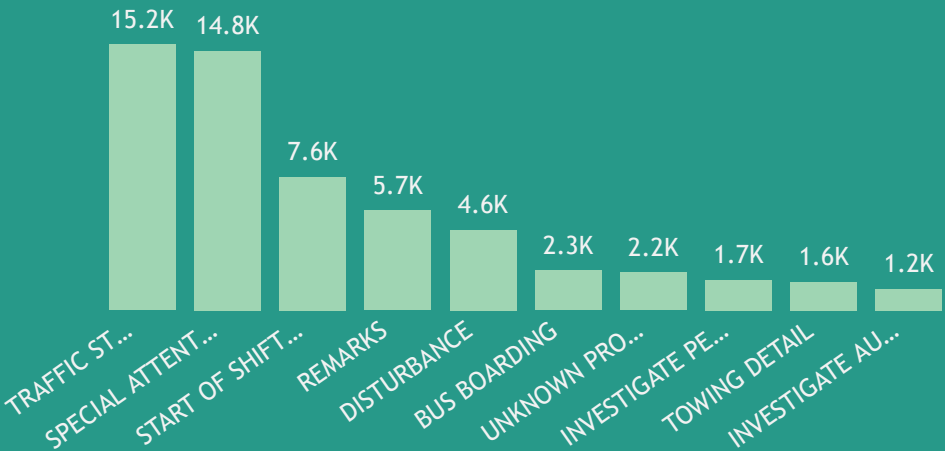
Summary:

- The average daily 911 call volume increased markedly, however, the call volume on the first day was unusually low.
- Traffic Stops and Special Attention calls are most common across most Council Districts.
- The average response time is 3.10 minutes.

City-Wide

1766

Monthly Difference

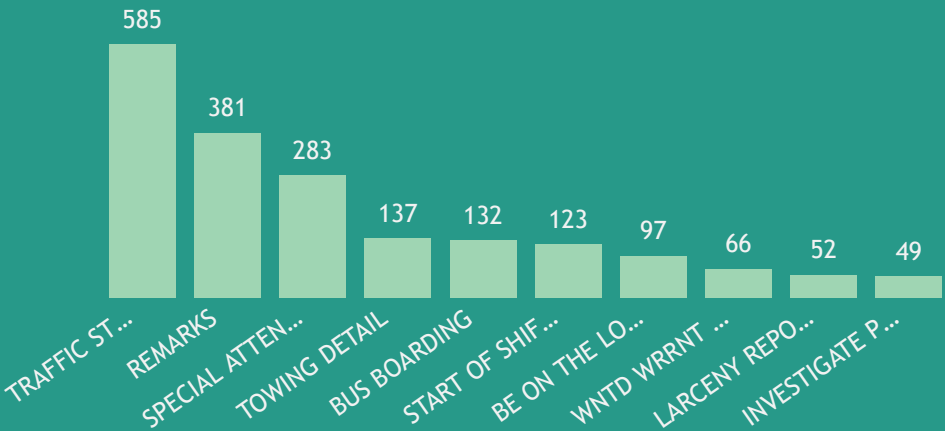
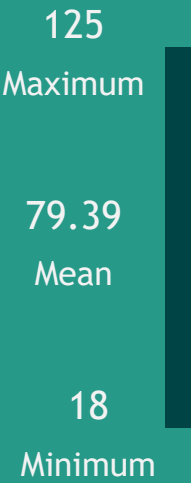


Council District

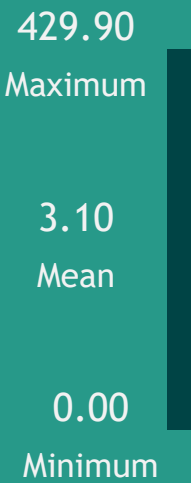
- 1
- 2
- 3
- 4
- 5
- 6
- 7
- None

67

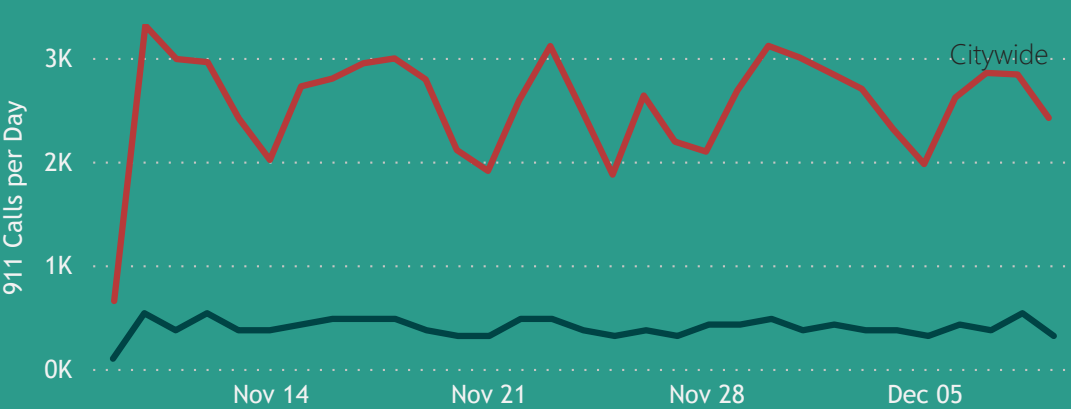
Monthly Difference



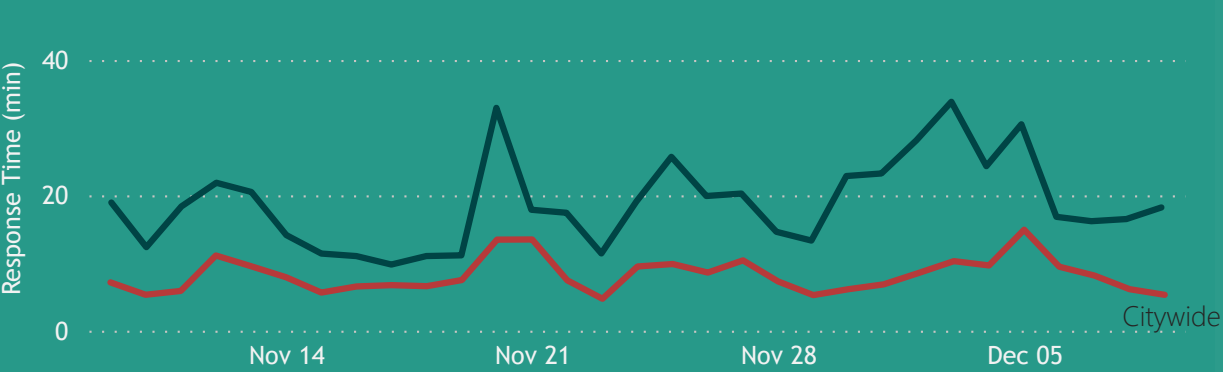
Response Time (min)



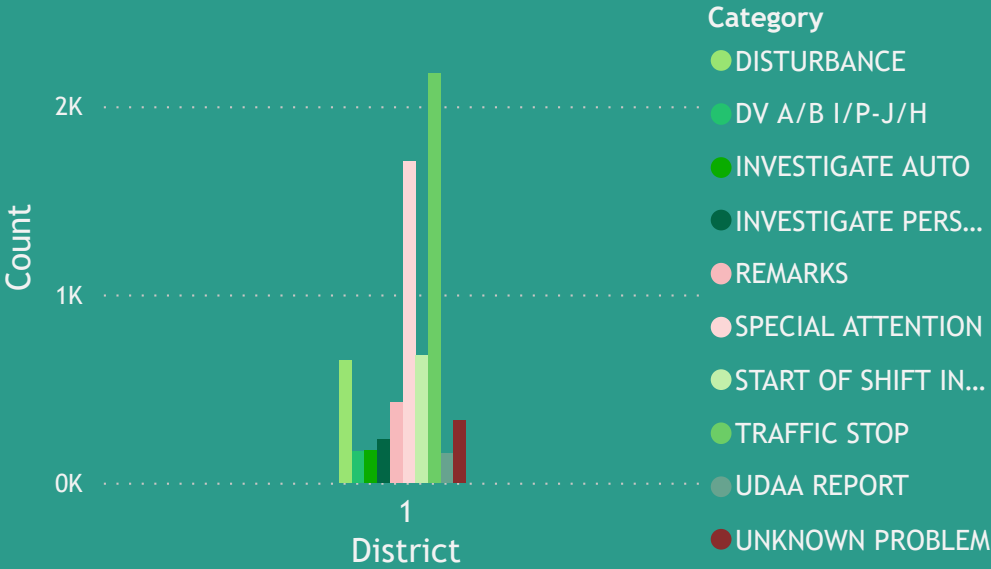
911 Calls per Day (Past 30 Days)



Average 911 Response Time

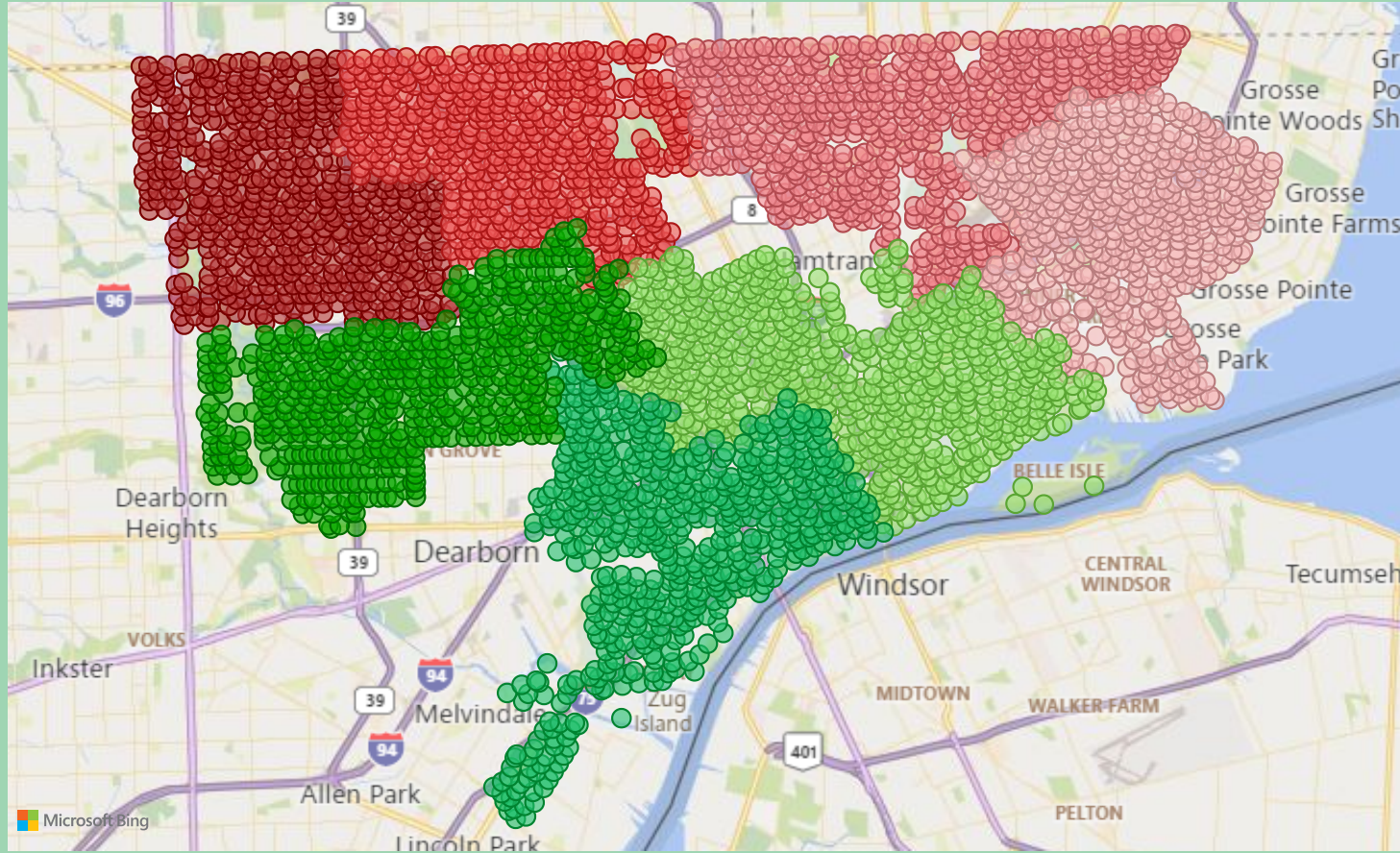


911 Call Categories



Category	Type	Count
UNKNOWN PROBLEM	Miscellaneous	334
UDAA REPORT	Other	157
TRAFFIC STOP	Auto	2178
START OF SHIFT INFORMATION	Miscellaneous	676
SPECIAL ATTENTION	Miscellaneous	1710
REMARKS	Miscellaneous	430
INVESTIGATE PERSON	Person	231
INVESTIGATE AUTO	Auto	172
DV A/B I/P-J/H	Other	165
DISTURBANCE	Person	653

District	Unique Types of 911 Calls
1	141
2	144
3	149
4	150
5	160
6	152
7	149
city	184
None	115



Council District ● 1 ● 2 ● 3 ● 4 ● 5 ● 6 ● 7

Zipcode

All

Council District

☐ Select all

☐ 1

☐ 2

☐ 3

☐ 4

☐ 5

☐ 6

☐ 7

☐ None

Week

☐ Select all

☐ 11/7/2021

☐ 11/14/2021

☐ 11/21/2021

☐ 11/28/2021

☐ 12/5/2021



Click to Find Your Council District