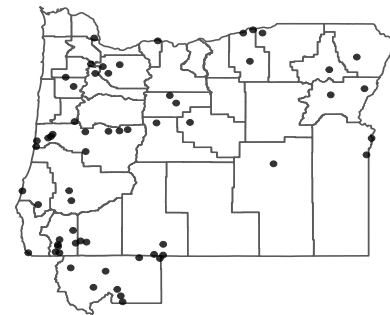


Community Profiles

Data not available for all communities for all measures. See table on back.



60
COMMUNITIES

12
IN CORE COUNTIES

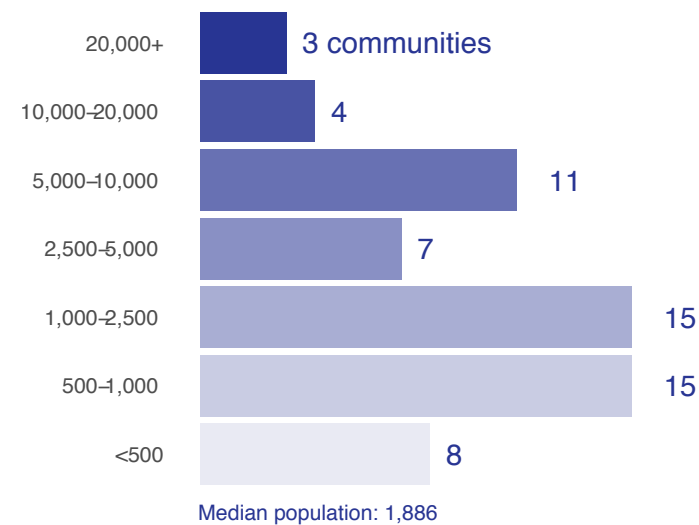
46
INCORPORATED
COMMUNITIES

19
FRONTIER AND REMOTE
(FAR)

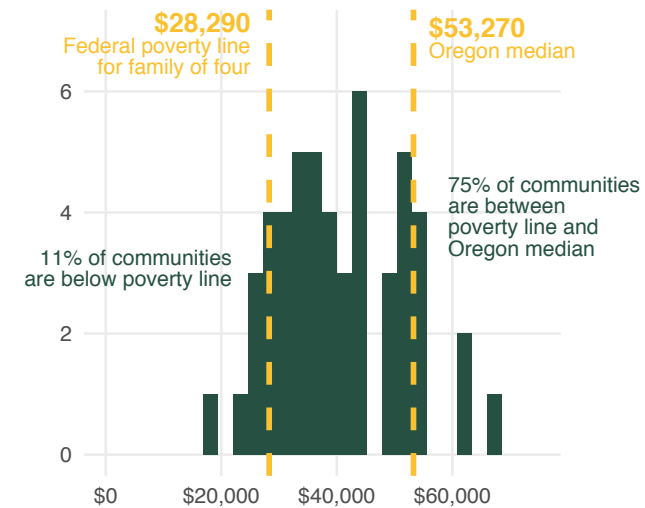
100% of today's communities have ties to one of the 90 FILP hubs (2003-2014). Of the 90 hubs, 38% (42) are involved in current community building efforts.



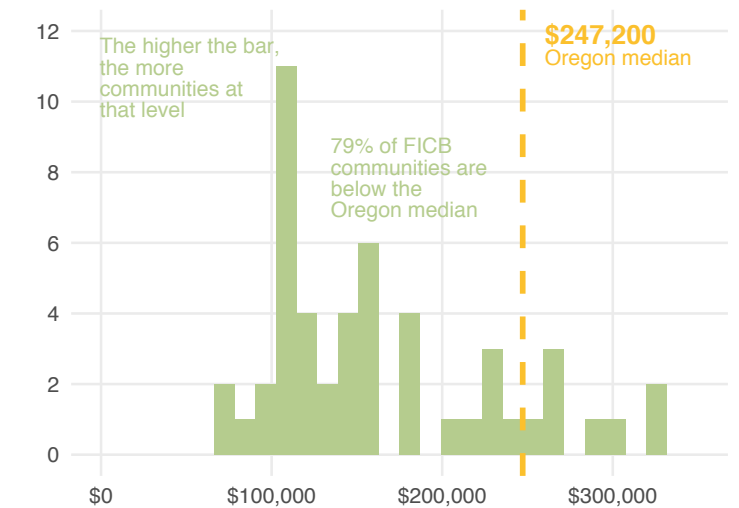
POPULATION SIZE



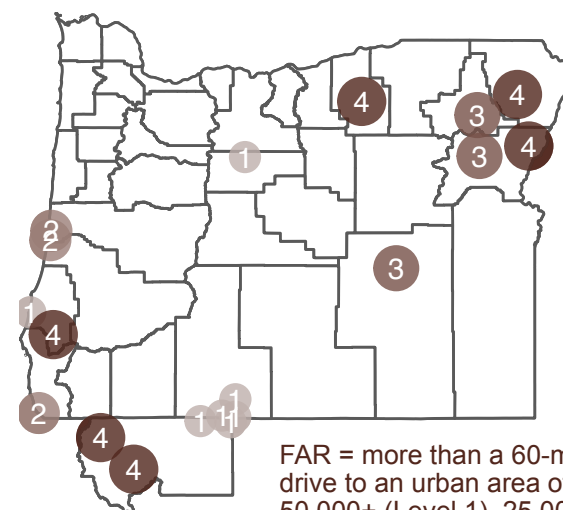
MEDIAN HOUSEHOLD INCOME



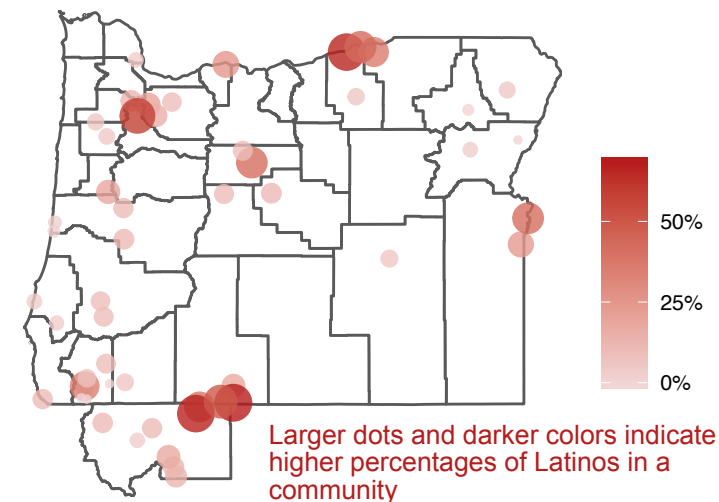
MEDIAN HOME VALUE



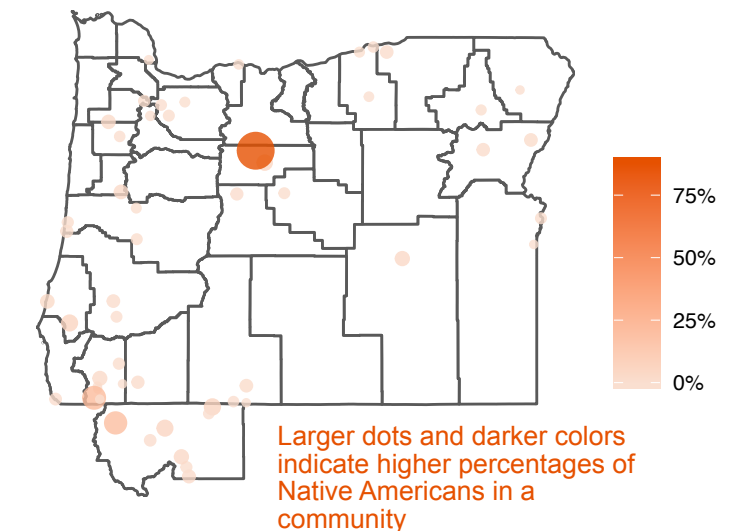
FRONTIER AND REMOTE









LATINX POPULATION



NATIVE AMERICAN POPULATION



									
COMMUNITY	REGION	CORE COUNTY	INCORPORATED	POPULATION	MEDIAN INCOME	MEDIAN HOME VALUE	FAR LEVEL	LATINX	NATIVE AMERICAN
Applegate	Applegate Valley			1,441	-	-		-	-
Ruch	Applegate Valley			683	\$67,525	\$320,000		6%	2%
Williams	Applegate Valley			1,015	\$36,186	\$291,000		0%	0%
Madras	Crook/Jefferson		✓	6,504	\$34,811	\$105,400		41%	5%
Prineville	Crook/Jefferson		✓	9,419	\$31,669	\$133,000		11%	1%
Warm Springs	Crook/Jefferson			3,609	\$40,833	\$109,600	1	9%	88%
Cave Junction	Illinois Valley		✓	2,133	\$26,888	\$113,900		5%	0%
Kerby	Illinois Valley			778	-	-		35%	0%
O'Brien	Illinois Valley			308	\$18,357	-		0%	23%
Selma	Illinois Valley			643	\$42,917	\$228,100		7%	3%
Takilma	Illinois Valley			263	-	-		0%	0%
Blue River	McKenzie River			986	-	-		-	-
McKenzie Bridge	McKenzie River			493	-	-		-	-
Vida	McKenzie River			1,096	-	-		-	-
Bonanza	Rural Klamath		✓	509	\$39,125	\$111,600	1	17%	2%
Dorris	Rural Klamath	✓	✓	862	\$28,963	\$103,200	1	38%	7%
Malin	Rural Klamath		✓	828	\$33,594	\$99,700	1	68%	0%
Merrill	Rural Klamath		✓	818	\$40,060	\$107,400	1	50%	0%
Tulelake	Rural Klamath	✓	✓	1,043	\$31,094	\$78,300	1	67%	0%
Deadwood	Siuslaw			343	-	-		-	-
Dunes City	Siuslaw		✓	1,299	\$53,220	\$297,800	2	1%	2%
Florence	Siuslaw		✓	8,597	\$32,842	\$180,900	2	2%	1%
Mapleton	Siuslaw			731	-	-		-	-
Swisshome	Siuslaw			341	-	-		-	-
Adrian			✓	233	\$43,214	\$81,000		24%	0%
Baker City			✓	9,757	\$40,119	\$120,100	3	3%	2%
Bandon		✓	✓	3,078	\$28,854	\$178,000	1	3%	3%
Boardman			✓	3,347	\$52,829	\$110,400		66%	0%
Brookings			✓	6,390	\$40,316	\$264,400	2	10%	1%
Burns			✓	2,760	\$36,396	\$68,300	3	6%	4%
Canby			✓	17,218	\$62,035	\$256,900		20%	1%
Coburg			✓	1,194	\$51,394	\$261,600		10%	0%
Cottage Grove			✓	9,889	\$38,994	\$161,000		11%	1%
Dallas			✓	15,175	\$51,349	\$179,400		5%	0%
Dunsmuir		✓	✓	1,631	\$32,557	\$152,100		14%	2%
Enterprise			✓	1,872	\$37,941	\$154,700	4	5%	0%
Estacada			✓	3,051	\$50,757	\$226,300		9%	0%
Etna		✓	✓	733	\$36,548	\$154,600	4	3%	1%
Grants Pass			✓	36,776	\$36,016	\$186,200		9%	1%
Halfway			✓	302	\$26,250	\$143,800	4	0%	2%
Happy Camp		✓	✓	874	\$23,667	\$119,100	4	10%	21%
Heppner			✓	1,186	\$43,333	\$96,800	4	6%	0%
Hermiston			✓	17,150	\$49,008	\$143,600		36%	2%
Hood River			✓	7,476	\$47,967	\$324,600		25%	0%
Irrigon			✓	2,249	\$50,675	\$103,200		43%	0%
Molalla			✓	8,867	\$55,082	\$207,200		15%	1%
Monroe			✓	653	\$36,979	\$156,700		18%	3%
Mount Shasta		✓	✓	3,285	\$34,813	\$243,500		12%	1%
Newberg			✓	22,749	\$53,075	\$228,000		13%	1%
Ontario			✓	11,045	\$27,262	\$108,500		42%	1%
Powers		✓	✓	875	\$25,156	\$106,000	4	3%	6%
Riddle		✓	✓	1,259	\$42,917	\$105,400		9%	1%
Scappoose			✓	6,901	\$63,175	\$222,400		3%	0%
Sisters			✓	2,330	\$54,500	\$259,500		10%	1%
Union			✓	2,182	\$43,375	\$124,900	3	1%	0%
Weed		✓	✓	2,750	\$29,427	\$125,000		17%	4%
Willamina			✓	1,899	\$48,750	\$137,100		5%	3%
Winston		✓	✓	5,364	\$31,889	\$149,900		9%	2%
Woodburn			✓	24,765	\$44,228	\$157,900		58%	0%
Yreka		✓	✓	7,598	\$30,202	\$149,800		10%	6%

- data not available