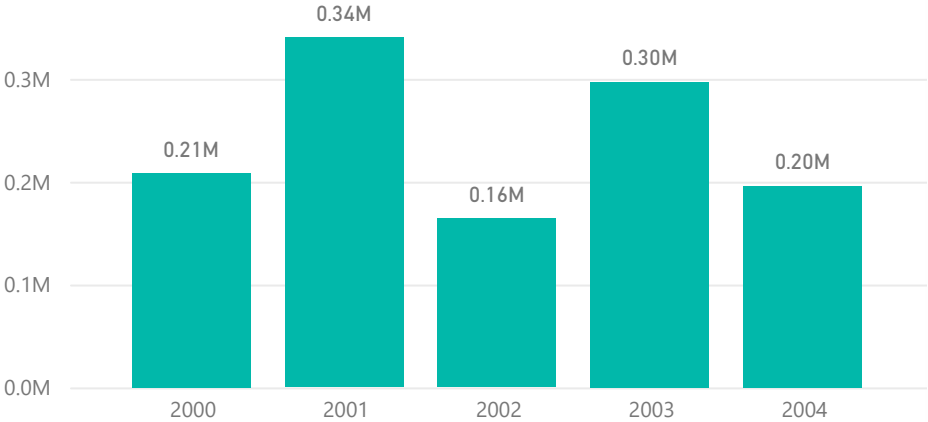




DONATIONS SUMMARY

Yearly Donation Totals



Total Donations

1.21M

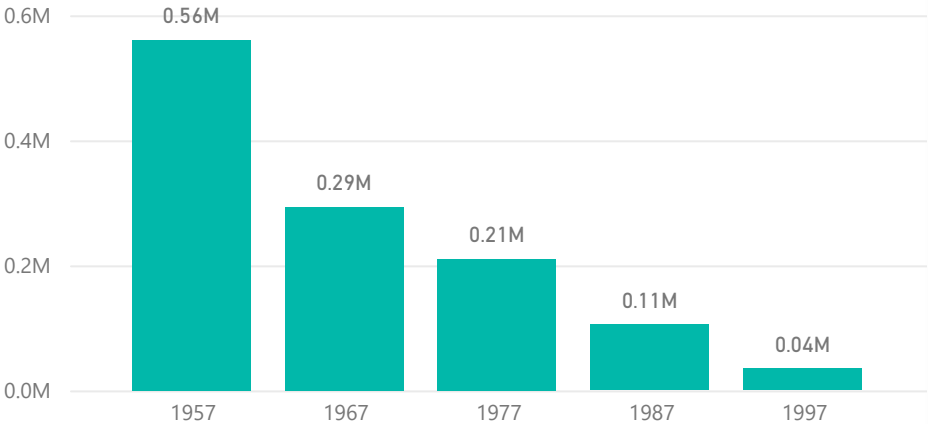
Number of Donors

1230

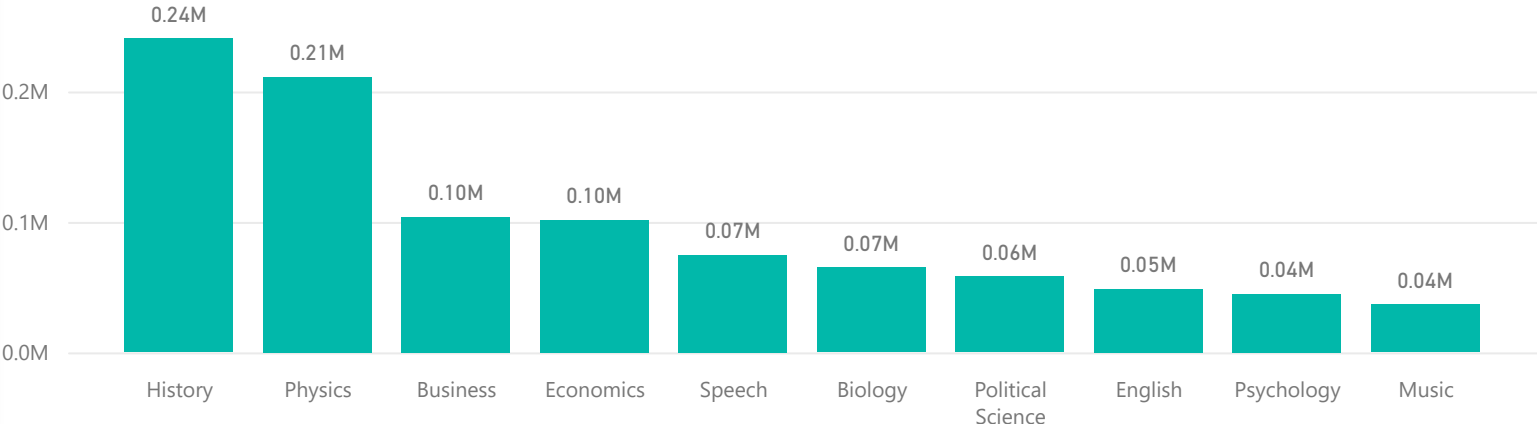
Highest Donation

161.37K

Class Donation Totals



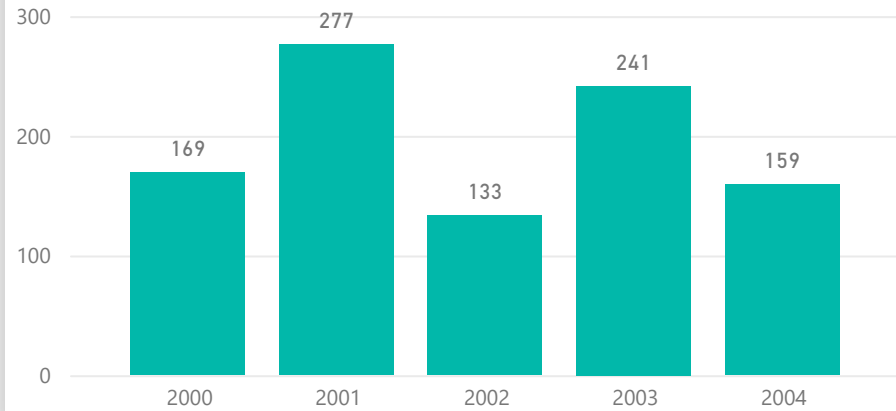
Top 10 Donating Major by Total Amount





AVERAGE DONATIONS SUMMARY

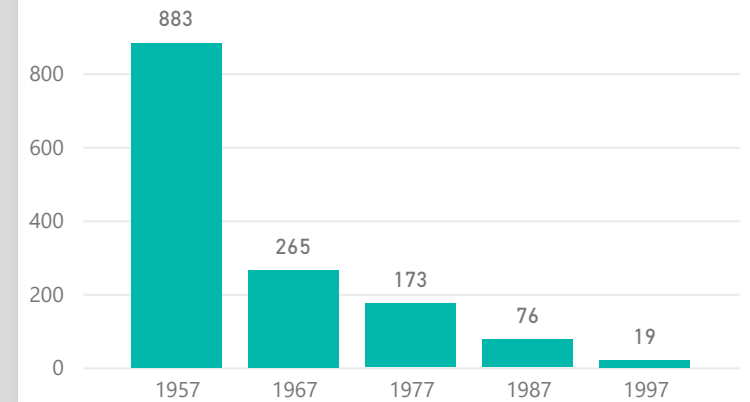
Average Donation Amount Per Year



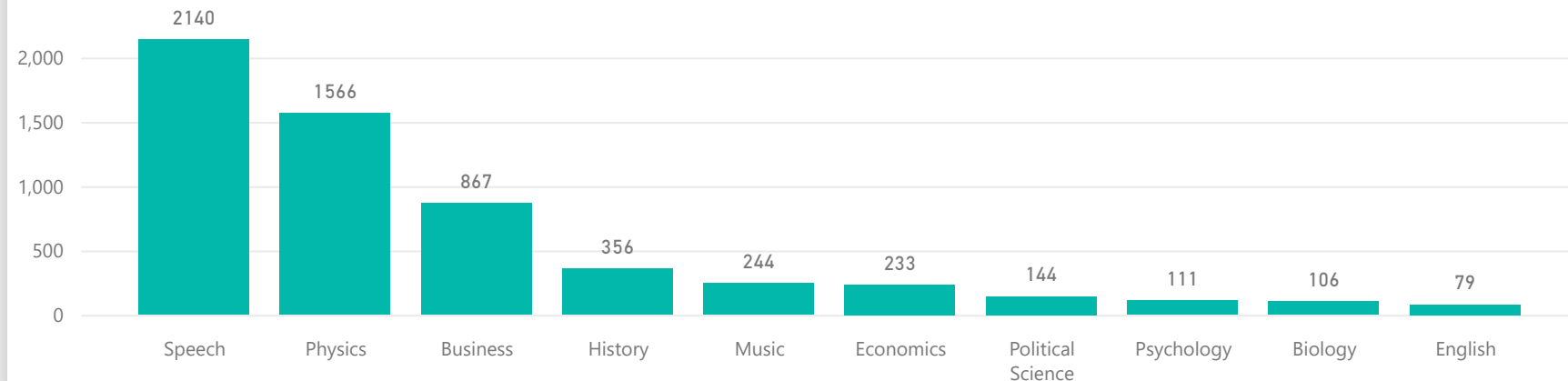
Average Amount Donated

196.01

Average Donation Amount Per Class



Top 10 Major by Average Donation Amount



TOTAL DONATIONS BREAKDOWN

Total donation by each major over the years

| Major | 2000 | 2001 | 2002 | 2003 | 2004 | Total |
|------------------------|------------|------------|------------|------------|------------|--------------|
| Comparative Literature | 0.00 | 0.00 | 0.00 | 0.00 | 0.00 | 0.00 |
| Engineering | 0.00 | 0.00 | 100.00 | 0.00 | 0.00 | 100.00 |
| Speech Correction | 25.00 | 75.00 | 25.00 | 50.00 | 50.00 | 225.00 |
| Chinese | 16.00 | 20.00 | 21.00 | 50.00 | 158.00 | 265.00 |
| Regional Studies | 200.00 | 0.00 | 250.00 | 250.00 | 0.00 | 700.00 |
| Journalism | 25.00 | 60.00 | 74.68 | 1,500.00 | 237.76 | 1,897.44 |
| General Science | 100.00 | 1,100.00 | 1,110.00 | 125.00 | 0.00 | 2,435.00 |
| Education | 535.00 | 600.00 | 560.00 | 587.00 | 560.00 | 2,842.00 |
| Computer Science | 180.00 | 1,080.00 | 1,160.00 | 370.00 | 158.00 | 2,948.00 |
| German | 420.00 | 785.00 | 690.00 | 550.00 | 928.00 | 3,373.00 |
| Philosophy | 818.00 | 1,235.00 | 818.00 | 796.00 | 807.00 | 4,474.00 |
| Theatre | 780.00 | 1,165.00 | 1,555.00 | 709.00 | 610.00 | 4,819.00 |
| Russian | 760.00 | 1,065.00 | 1,045.00 | 945.00 | 1,125.00 | 4,940.00 |
| Religious Studies | 1,005.00 | 1,075.00 | 1,091.00 | 1,345.00 | 895.00 | 5,411.00 |
| Spanish | 1,589.00 | 1,250.00 | 931.00 | 865.00 | 1,075.00 | 5,710.00 |
| French | 1,571.00 | 1,497.00 | 1,235.00 | 865.00 | 975.00 | 6,143.00 |
| Art | 1,415.00 | 2,345.00 | 636.00 | 767.00 | 1,236.00 | 6,399.00 |
| Classics | 1,100.00 | 1,905.00 | 906.00 | 1,457.00 | 1,535.00 | 6,903.00 |
| Independent | 715.00 | 760.00 | 1,795.00 | 2,070.00 | 1,960.00 | 7,300.00 |
| Physical Education | 1,354.00 | 2,355.00 | 1,356.00 | 2,457.00 | 1,908.00 | 9,430.00 |
| Anthropology | 2,224.00 | 2,263.00 | 2,158.00 | 2,200.00 | 2,516.00 | 11,361.00 |
| American Studies | 2,218.50 | 1,861.40 | 2,775.94 | 1,861.18 | 4,370.23 | 13,087.25 |
| Mathematics | 4,707.00 | 4,251.00 | 2,888.00 | 4,413.00 | 5,796.00 | 22,055.00 |
| Chemistry | 5,161.00 | 6,131.86 | 5,495.52 | 4,391.34 | 6,392.00 | 27,571.72 |
| Zoology | 1,055.00 | 3,450.00 | 1,000.00 | 25,800.00 | 2,000.00 | 33,305.00 |
| Sociology | 3,459.00 | 3,952.00 | 2,984.00 | 20,248.50 | 5,091.04 | 35,734.54 |
| Total | 208,093.60 | 340,130.59 | 164,153.80 | 297,013.77 | 196,061.84 | 1,205,453.60 |

Total donation by each alumni class over the years

| Class Year | 2000 | 2001 | 2002 | 2003 | 2004 | Total |
|------------|------------|------------|------------|------------|------------|--------------|
| 1957 | 79,515.24 | 217,768.20 | 53,066.68 | 156,332.00 | 53,824.64 | 560,506.76 |
| 1967 | 51,360.59 | 57,569.25 | 45,931.75 | 73,447.82 | 65,441.33 | 293,750.74 |
| 1977 | 55,108.90 | 35,925.64 | 41,039.97 | 37,280.90 | 41,413.40 | 210,768.81 |
| 1987 | 17,985.37 | 21,382.64 | 17,052.76 | 22,858.00 | 26,009.60 | 105,288.37 |
| 1997 | 4,123.50 | 7,484.86 | 7,062.64 | 7,095.05 | 9,372.87 | 35,138.92 |
| Total | 208,093.60 | 340,130.59 | 164,153.80 | 297,013.77 | 196,061.84 | 1,205,453.60 |

Total donation by marital status over the years

| Marital Status | 2000 | 2001 | 2002 | 2003 | 2004 | Total |
|----------------|------------|------------|------------|------------|------------|--------------|
| D | 31,108.00 | 14,350.00 | 15,034.00 | 10,077.00 | 8,946.00 | 79,515.00 |
| M | 155,146.36 | 297,779.59 | 124,537.19 | 208,014.22 | 156,507.37 | 941,984.73 |
| S | 14,208.00 | 14,012.86 | 14,676.61 | 17,692.05 | 21,183.47 | 81,772.99 |
| W | 7,631.24 | 13,988.14 | 9,906.00 | 61,230.50 | 9,425.00 | 102,180.88 |
| Total | 208,093.60 | 340,130.59 | 164,153.80 | 297,013.77 | 196,061.84 | 1,205,453.60 |

Total donation by gender over the years

| Gender | 2000 | 2001 | 2002 | 2003 | 2004 | Total |
|--------|------------|------------|------------|------------|------------|--------------|
| F | 81,296.37 | 63,293.84 | 65,483.34 | 85,597.15 | 68,480.52 | 364,151.22 |
| M | 126,797.23 | 276,836.75 | 98,670.46 | 211,416.62 | 127,581.32 | 841,302.38 |
| Total | 208,093.60 | 340,130.59 | 164,153.80 | 297,013.77 | 196,061.84 | 1,205,453.60 |

Status

☐ D
☐ M
☐ S
☐ W

Gender

☐ F
☐ M

Donor

☐ No
☐ Yes

Attended

☐ No
☐ Yes

Class

☐ 1957
☐ 1967
☐ 1977
☐ 1987
☐ 1997

Year

☐ 2000
☐ 2001
☐ 2002
☐ 2003
☐ 2004

Major

☐ American Studies
☐ Anthropology
☐ Art
☐ Biology
☐ Business
☐ Chemistry
☐ Chinese
☐ Classics
☐ Comparative Literature

AVERAGE DONATIONS BREAKDOWN

Average donation by each major over the years

| Major | 2000 | 2001 | 2002 | 2003 | 2004 | Total |
|------------------------|--------|----------|--------|----------|--------|----------|
| American Studies | 76.50 | 64.19 | 95.72 | 64.18 | 150.70 | 90.26 |
| Anthropology | 39.71 | 40.41 | 38.54 | 39.29 | 44.93 | 40.58 |
| Art | 36.28 | 60.13 | 16.31 | 19.67 | 31.69 | 32.82 |
| Biology | 74.27 | 91.71 | 100.54 | 114.97 | 147.37 | 105.77 |
| Business | 321.72 | 618.46 | 425.71 | 2,613.02 | 355.75 | 866.93 |
| Chemistry | 75.90 | 90.17 | 80.82 | 64.58 | 94.00 | 81.09 |
| Chinese | 8.00 | 10.00 | 10.50 | 25.00 | 79.00 | 26.50 |
| Classics | 122.22 | 211.67 | 100.67 | 161.89 | 170.56 | 153.40 |
| Comparative Literature | 0.00 | 0.00 | 0.00 | 0.00 | 0.00 | 0.00 |
| Computer Science | 45.00 | 270.00 | 290.00 | 92.50 | 39.50 | 147.40 |
| Economics | 425.23 | 214.35 | 207.43 | 168.00 | 151.91 | 233.38 |
| Education | 89.17 | 100.00 | 93.33 | 97.83 | 93.33 | 94.73 |
| Engineering | 0.00 | 0.00 | 100.00 | 0.00 | 0.00 | 20.00 |
| English | 69.87 | 75.25 | 77.72 | 80.64 | 93.71 | 79.44 |
| French | 68.30 | 65.09 | 53.70 | 37.61 | 42.39 | 53.42 |
| General Science | 25.00 | 275.00 | 277.50 | 31.25 | 0.00 | 121.75 |
| German | 32.31 | 60.38 | 53.08 | 42.31 | 71.38 | 51.89 |
| History | 382.83 | 285.64 | 264.39 | 512.67 | 336.82 | 356.47 |
| Independent | 34.05 | 36.19 | 85.48 | 98.57 | 93.33 | 69.52 |
| Journalism | 25.00 | 60.00 | 74.68 | 1,500.00 | 237.76 | 379.49 |
| Mathematics | 104.60 | 94.47 | 64.18 | 98.07 | 128.80 | 98.02 |
| Music | 388.10 | 213.67 | 210.73 | 210.23 | 199.17 | 244.38 |
| Philosophy | 37.18 | 56.14 | 37.18 | 36.18 | 36.68 | 40.67 |
| Physical Education | 270.80 | 471.00 | 271.20 | 491.40 | 381.60 | 377.20 |
| Physics | 621.22 | 6,194.03 | 335.53 | 389.41 | 289.25 | 1,565.89 |
| Political Science | 127.26 | 132.81 | 131.95 | 135.40 | 191.64 | 143.81 |
| Total | 169.18 | 276.53 | 133.46 | 241.47 | 159.40 | 196.01 |

Average donation by each alumni class over the years

| Class Year | 2000 | 2001 | 2002 | 2003 | 2004 | Total |
|------------|--------|----------|--------|----------|--------|--------|
| 1957 | 626.10 | 1,714.71 | 417.85 | 1,230.96 | 423.82 | 882.69 |
| 1967 | 231.35 | 259.32 | 206.90 | 330.85 | 294.78 | 264.64 |
| 1977 | 226.79 | 147.84 | 168.89 | 153.42 | 170.43 | 173.47 |
| 1987 | 64.93 | 77.19 | 61.56 | 82.52 | 93.90 | 76.02 |
| 1997 | 11.42 | 20.73 | 19.56 | 19.65 | 25.96 | 19.47 |
| Total | 169.18 | 276.53 | 133.46 | 241.47 | 159.40 | 196.01 |

Average donation by marital status over the years

| Marital Status | 2000 | 2001 | 2002 | 2003 | 2004 | Total |
|----------------|--------|----------|--------|----------|--------|----------|
| W | 587.02 | 1,076.01 | 762.00 | 4,710.04 | 725.00 | 1,572.01 |
| M | 218.21 | 418.82 | 175.16 | 292.57 | 220.12 | 264.97 |
| D | 398.82 | 183.97 | 192.74 | 129.19 | 114.69 | 203.88 |
| S | 33.20 | 32.74 | 34.29 | 41.34 | 49.49 | 38.21 |
| Total | 169.18 | 276.53 | 133.46 | 241.47 | 159.40 | 196.01 |

Average donation by gender over the years

| Gender | 2000 | 2001 | 2002 | 2003 | 2004 | Total |
|--------|--------|--------|--------|--------|--------|--------|
| F | 132.19 | 102.92 | 106.48 | 139.18 | 111.35 | 118.42 |
| M | 206.17 | 450.14 | 160.44 | 343.77 | 207.45 | 273.59 |
| Total | 169.18 | 276.53 | 133.46 | 241.47 | 159.40 | 196.01 |

Status

☐ D

☐ M

☐ S

☐ W

Gender

☐ F

☐ M

Donor

☐ No

☐ Yes

Attended

☐ No

☐ Yes

Class

☐ 1957

☐ 1967

☐ 1977

☐ 1987

☐ 1997

Year

☐ 2000

☐ 2001

☐ 2002

☐ 2003

☐ 2004

Major

☐ American Studies

☐ Anthropology

☐ Art

☐ Biology

☐ Business

☐ Chemistry

☐ Chinese

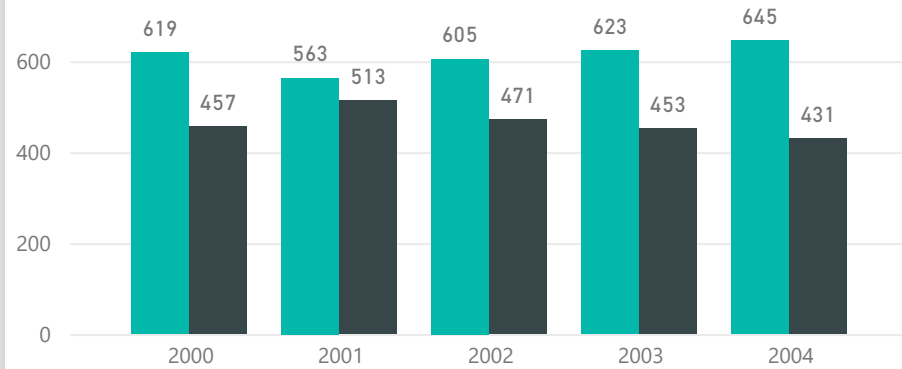
☐ Classics

☐ Comparative Literature

DONOR BREAKDOWN

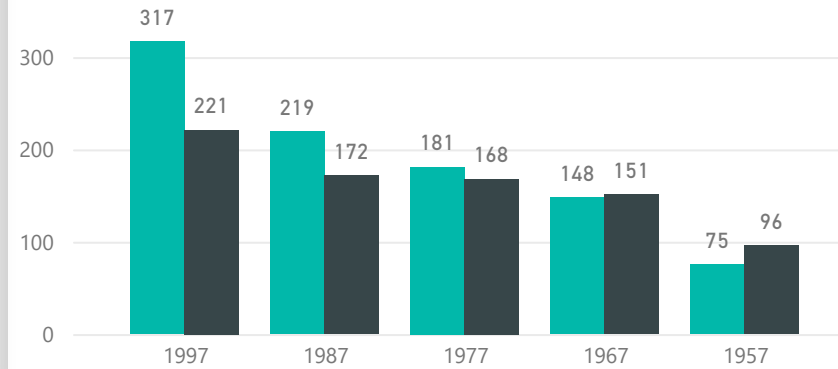
Donor Count by Fiscal Year

Donor ● No ● Yes



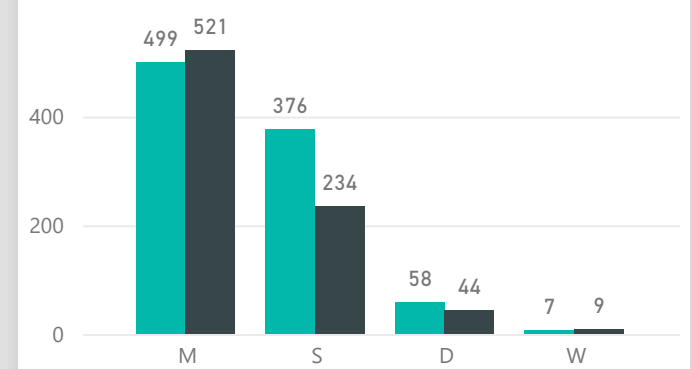
Donor Count by Class

Donor ● No ● Yes



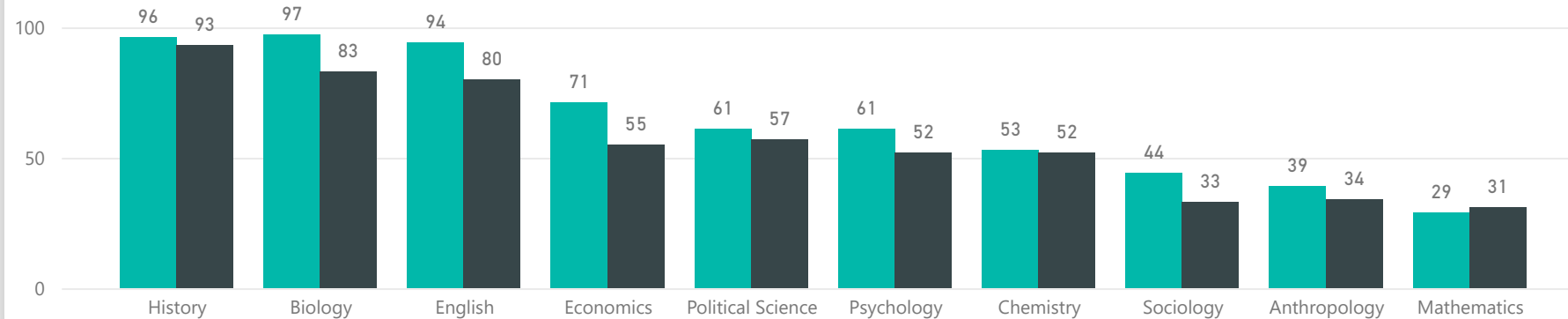
Donor Count by Marital Status

Donor ● No ● Yes



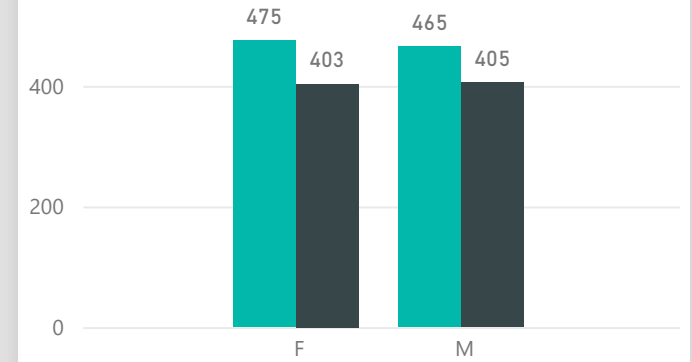
Donor Count by Major (Top 10)

Donor ● No ● Yes



Donor Count by Gender

Donor ● No ● Yes



ALUMI ATTENDANCE

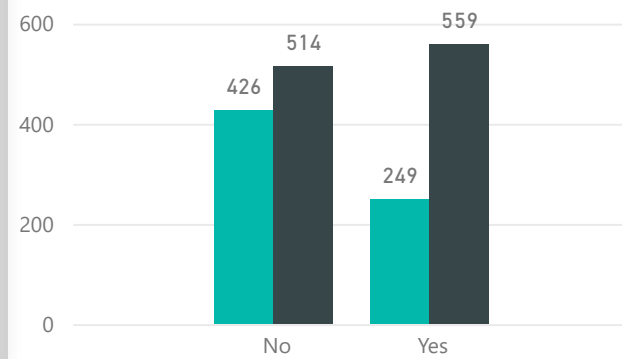
Attendance by Fiscal Year

Attendance ● No ● Yes



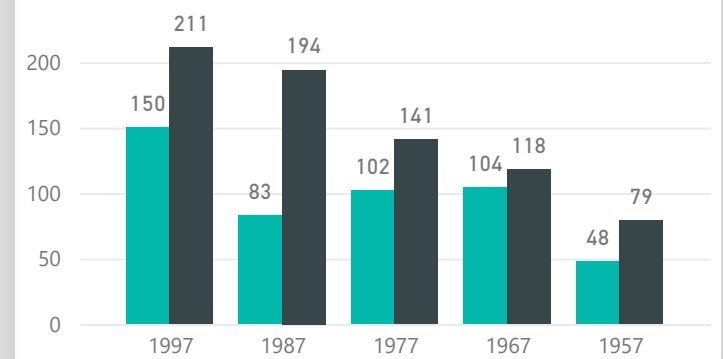
Attendance by Donors

Attendance ● No ● Yes



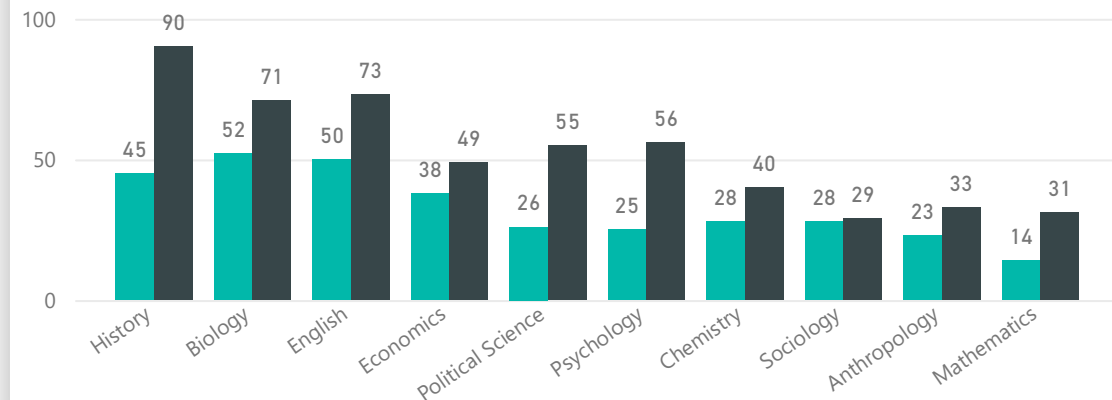
Attendance by Class

Attendance ● No ● Yes



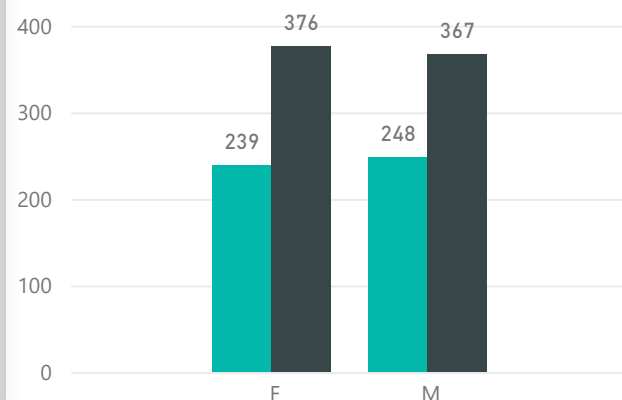
Attendance by Major

AttendanceYN ● No ● Yes



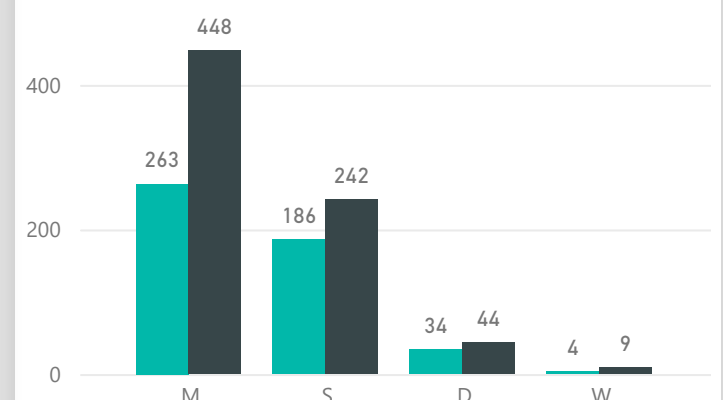
Attendance by Gender

Attendance ● No ● Yes



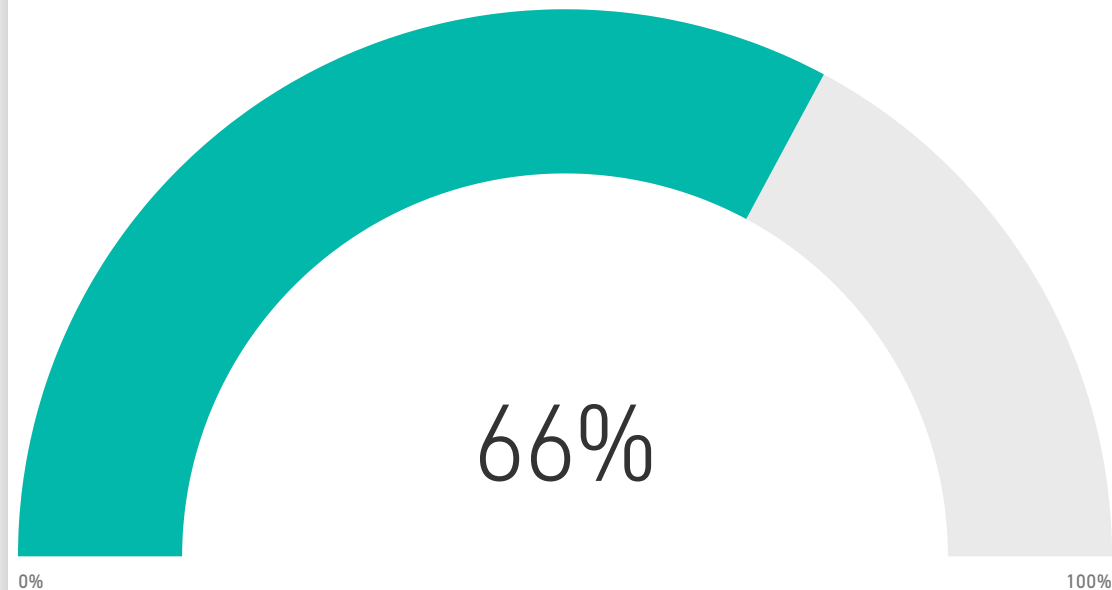
Attendance by Marital Status

Attendance ● No ● Yes



OVERALL ALUMNI ENGAGEMENT

Percentage of Donors



Percentage of Alumni Present

