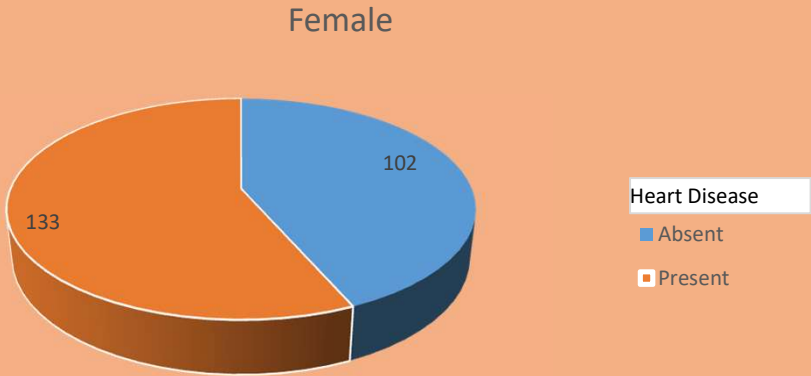
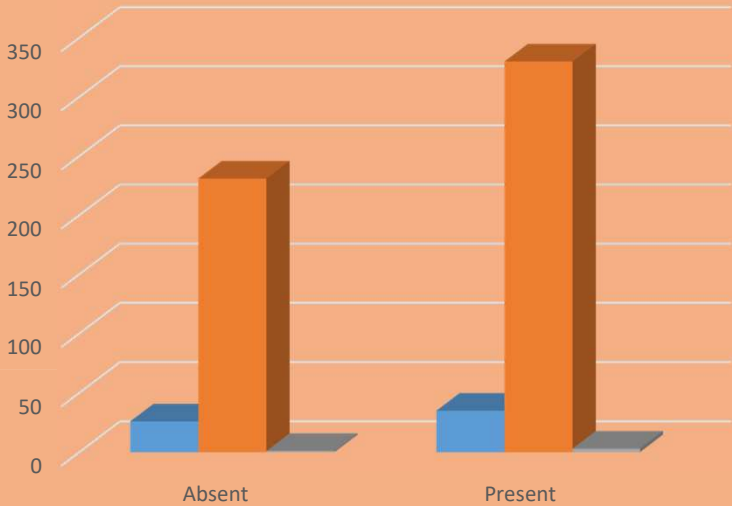


Heart Disease Dash-Board

Heart Disease Data



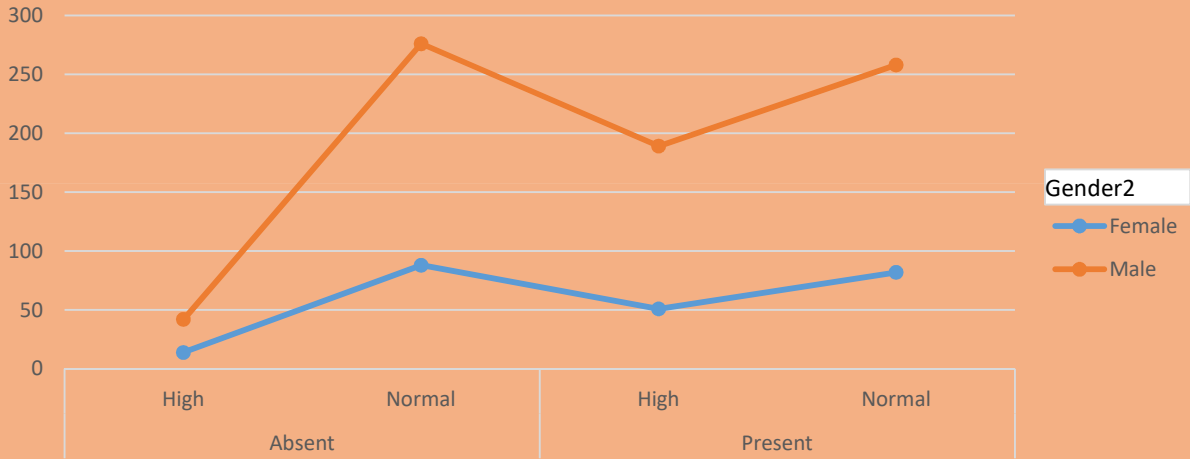
Heart Disease Data Row Labels	Column Labels		
	Female	Male	Grand Total
Absent	102	318	420
Present	133	447	580
Grand Total	235	765	1000



Gender2

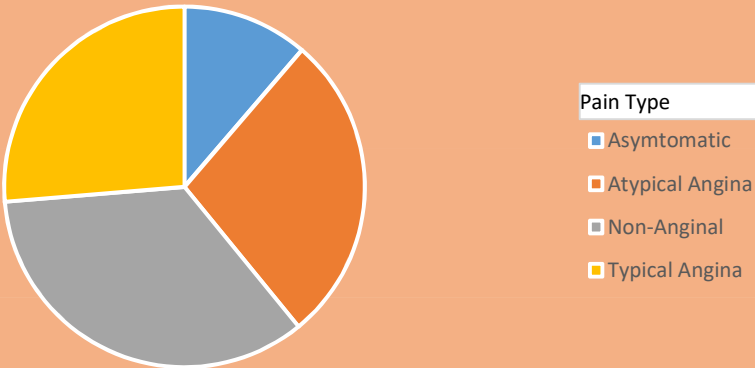
Gender2
Cholestrol
Male - Borderline High
Male - High
Male - FALSE

Blood Sugar Data Row Labels	Column Labels		Grand Total
	Female	Male	
Absent	102	318	420
High	14	42	56
Normal	88	276	364
Present	133	447	580
High	51	189	240
Normal	82	258	340
Grand Total	235	765	1000



Heart Disease

Female - Present



Blood Sugar Data Row Labels	Column Labels		Female Total	Male Absent			Male Total	Grand Total
	Female Absent	Present			Present			
Asymtomatic	2	15	17		3	24	27	44
Atypical Angina	20	37	57		50	117	167	224
Non-Anginal	8	46	54		25	233	258	312
Typical Angina	72	35	107		240	73	313	420
Grand Total	102	133	235		318	447	765	1000

Gender2 Heart Disease