

Sales Dashboard

263K

Total Sales

27.39

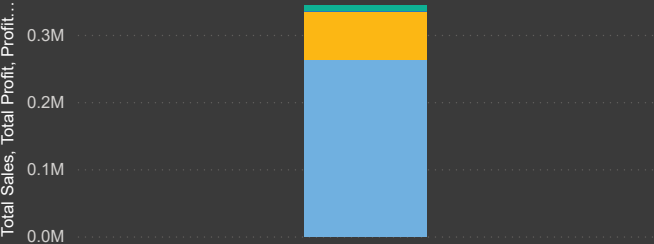
Profit Margin (%)

72K

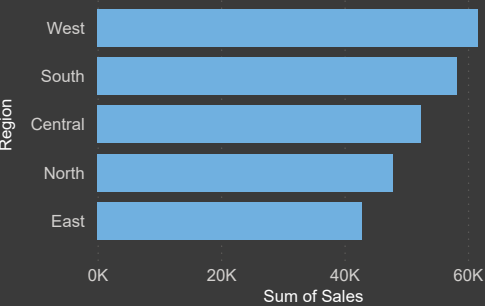
Total Profit

Total Sales, Total Profit, Profit Margin (%) and Average Order Value

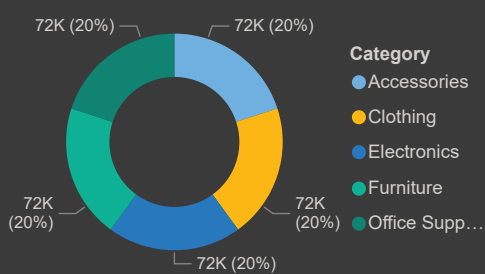
Total Sales Total Profit Profit Margin (%) Average Order Value



Sum of Sales by Region



Sum of Profit by Category



Total Sales by Order Date



CustomerName	Total Sales
Customer_1	19768
Customer_3	20443
Customer_8	22412
Customer_5	24317
Customer_4	27052
Customer_2	27910
Customer_6	28089
Customer_10	28096
Customer_7	30286
Customer_9	34565
Total	262938

Category

- Accessories
- Clothing
- Electronics
- Furniture
- Office Supplies