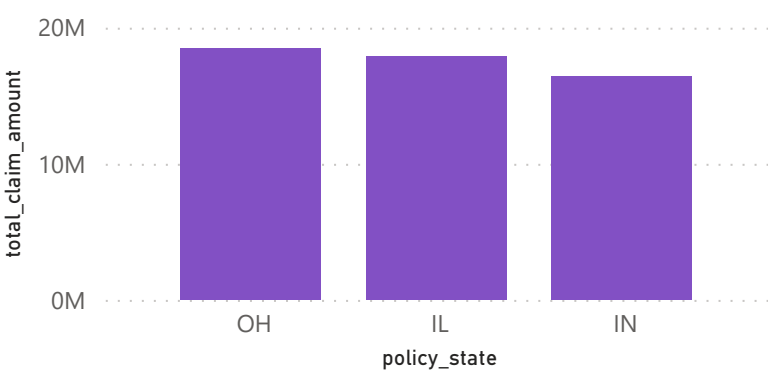
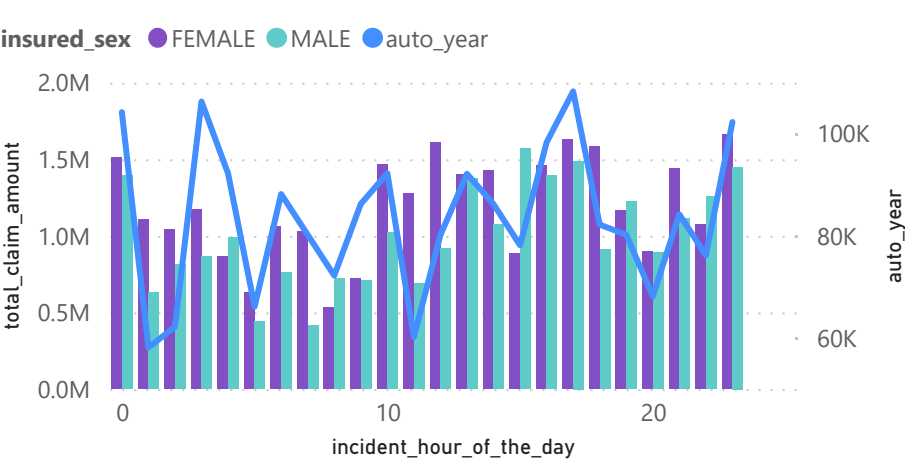


total_claim_amount by policy_state



total_claim_amount and auto_year by incident_hour_of_the_day and insured_sex



206	FEMALE	357
bodily_injuries	insured_sex	number_of_veh...
OH		
policy_state		

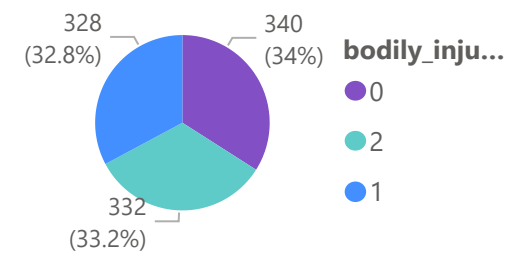
176	FEMALE	329
bodily_injuries	insured_sex	number_of_veh...
IL		
policy_state		

165	MALE	316
bodily_injuries	insured_sex	number_of_veh...

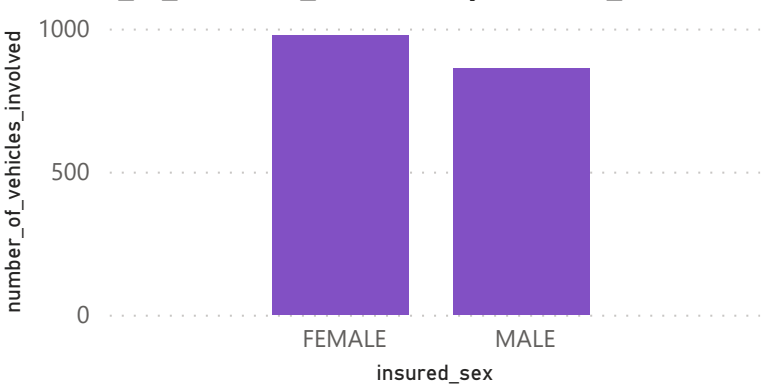
52.76K 7.40K

Average of total_claim... Average of property_clai...

Count of policy_state by bodily_injuries



number_of_vehicles_involved by insured_sex



auto_year	incident_date	incident_state	insured_sex	total_claim_amount	policy_state
12049	2/2/2015 0:00	NY	FEMALE	339800	IL
10035	1/3/2015 0:00	WV	MALE	303790	IL
8041	1/17/2015 0:00	NY	FEMALE	220080	IL
8028	1/15/2015 0:00	SC	FEMALE	143330	OH
8013	1/20/2015 0:00	SC	MALE	287880	IL
8012	2/17/2015 0:00	NY	MALE	167590	IN
8010	1/24/2015 0:00	SC	FEMALE	173990	OH
8008	2/6/2015 0:00	NY	FEMALE	277050	IN
8005	1/7/2015 0:00	NY	MALE	270590	IL
6035	1/7/2015 0:00	SC	FEMALE	170120	IL
6033	2/14/2015 0:00	SC	MALE	219730	IN

2005103 52761940