

Cohort Analysis



63

Total Students



This visual does not support exporting.

County

All

School District

All

Grade Level	School District	Student Count
-------------	-----------------	---------------

All	Digital Skills Youth Academy	36
-----	------------------------------	----

K-12	Seattle Public Schools	27
------	------------------------	----

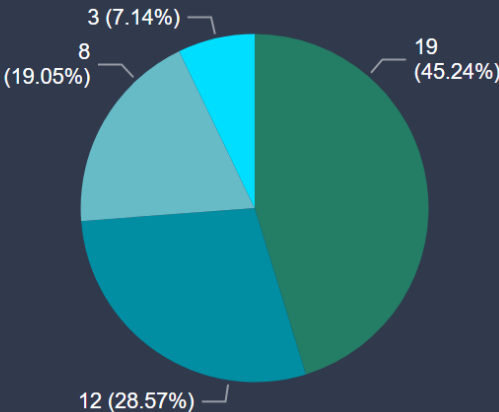
Total	Digital Skills Youth Academy	63
-------	------------------------------	----

Total	Digital Skills Youth Academy	63
-------	------------------------------	----

How many are low-income students?

include race insight to show diversity once data for race becomes available.

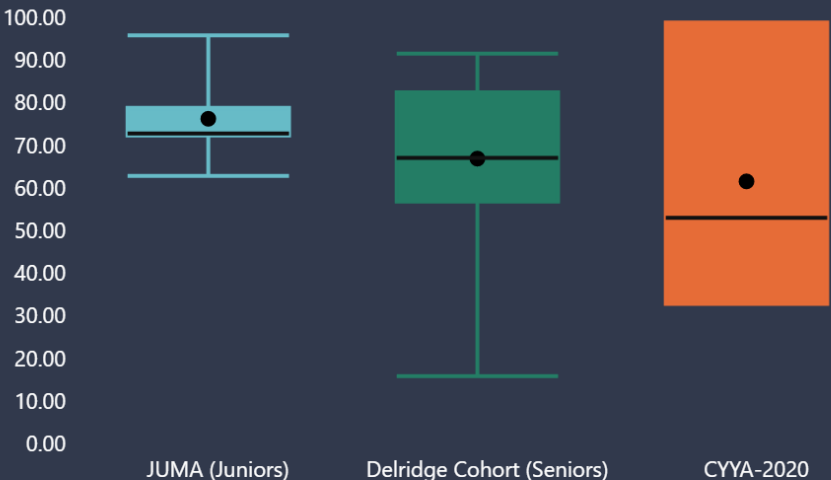
Students by Cohort



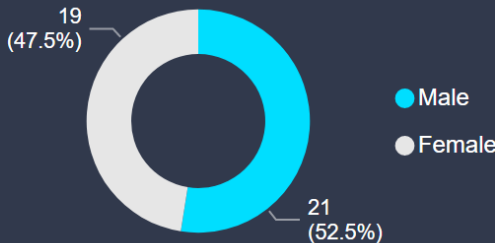
Cohorts

- Delridge Cohort (Seniors)
- CYYA-2021
- JUMA (Juniors)
- CYYA-2020

Grade distribution for each cohort

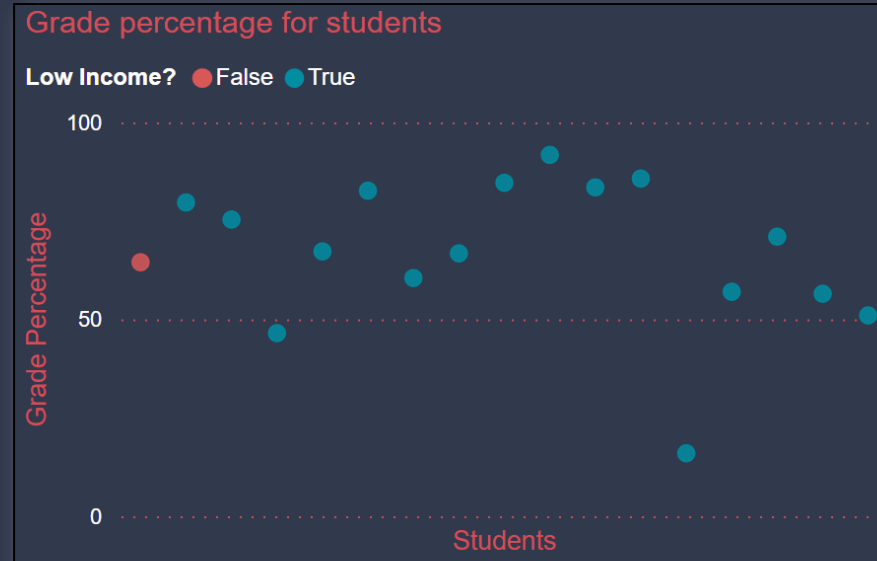


Student gender





Delridge Cohort (Seniors) Specific Cohort Insight



map out each cohorts location and show their socio-economic backgrounds(income and race together) if the data allows.

Low-Income count and possible impact on overall grade

24

Low Income

Low Income and Grade Percentage

Low Income ● False ● True

