



- Summary
- Details
- Overview

STATE

All

GRADE

All

PURPOSE

All

# BANK LOAN REPORT | SUMMARY

Total Loan Applications	Total Funded Amount	Total Amount Received	Avg Interest	Avg DTI
6412	\$67.5M	\$74.4M	11.4%	13.8%
MTD 873	MoM 30.5%	MTD \$10.6M	MoM 47.2%	MTD \$11.7M
		MoM 53.2%	MTD 12.2%	MoM 8.3%
			MTD 14.2%	MoM 0.7%

GOOD LOAN ISSUED	Good Loan Applications	BAD LOAN ISSUED	Bad Loan Applications
<div>89.7%</div>	5749	<div>10.3%</div>	663
	Good Loan Funded Amount		Bad Loan Funded Amount
	\$59.6M		\$7.8M
	Good Loan Received Amount		Bad Loan Received Amount
	\$69.6M		\$4.8M

LOAN STATUS								
Loan Status	Total Loan Applications	Total Funded Amount	Total Amount Recieved	MTD Funded Amount	MTD Recieved Amount	Avg Interest	Avg DTI	
Fully Paid	5682	\$5,89,54,000.0	\$6,87,36,700.0	\$87,87,050.0	\$1,03,31,015.0	11.2%	13.7%	
Charged Off	663	\$78,22,575.0	\$47,90,980.0	\$15,70,925.0	\$10,20,282.0	13.3%	14.6%	
Current	67	\$6,94,400.0	\$8,97,918.0	\$2,80,050.0	\$3,65,866.0	13.4%	14.1%	
Total	6412	\$6,74,70,975.0	\$7,44,25,598.0	\$1,06,38,025.0	\$1,17,17,163.0	11.4%	13.8%	



BANK LOAN REPORT | DETAILS

Total Loan Applications

6412

MTD 873  
MoM 30.5%

Total Funded Amount

\$67.5M

MTD \$10.6M  
MoM 47.2%

Total Amount Received

\$74.4M

MTD \$11.7M  
MoM 53.2%

Avg Interest

11.4%

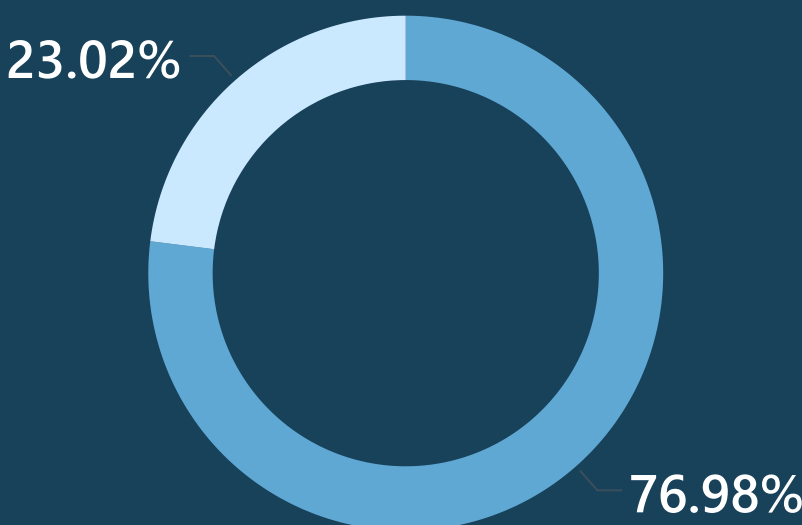
MTD 12.2%  
MoM 8.3%

Avg DTI

13.8%

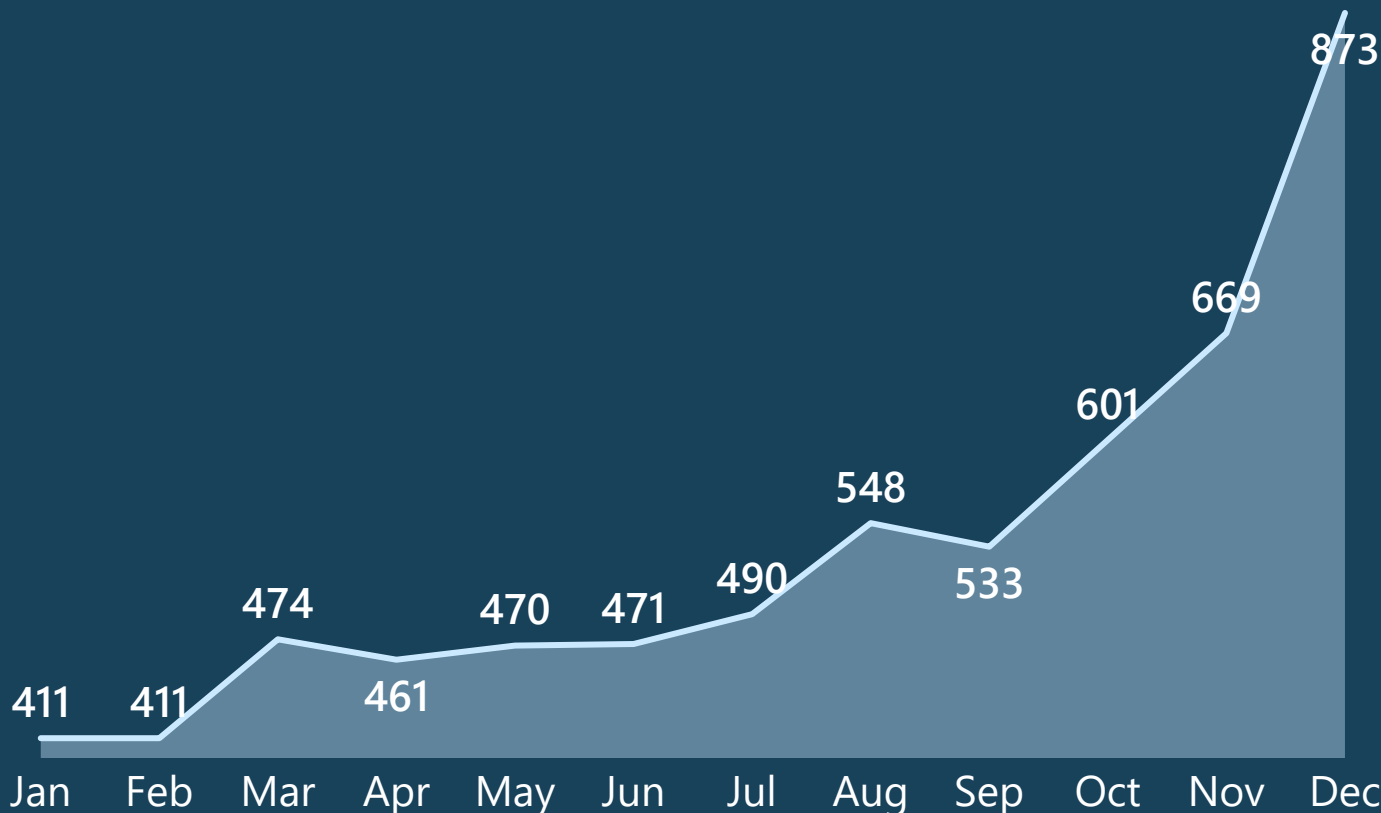
MTD 14.2%  
MoM 0.7%

Total Loan Applications by term

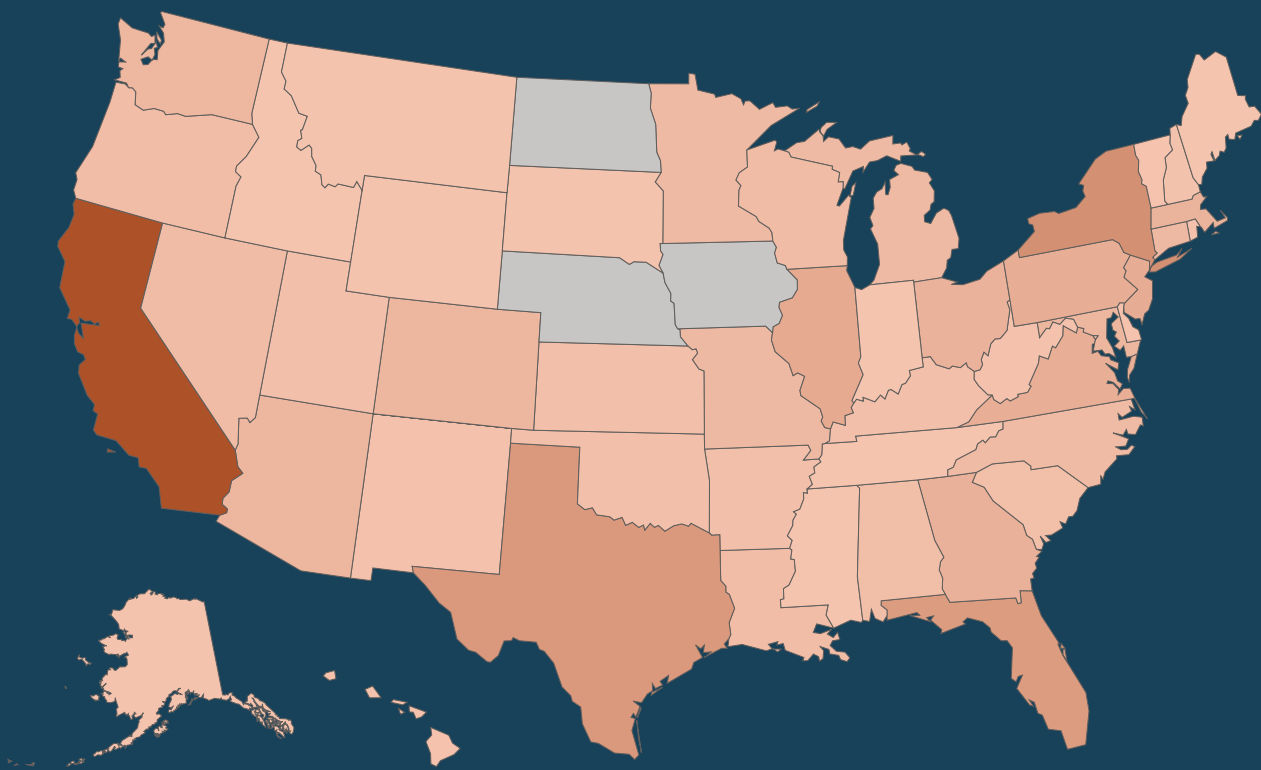


Term 36 months 60 months

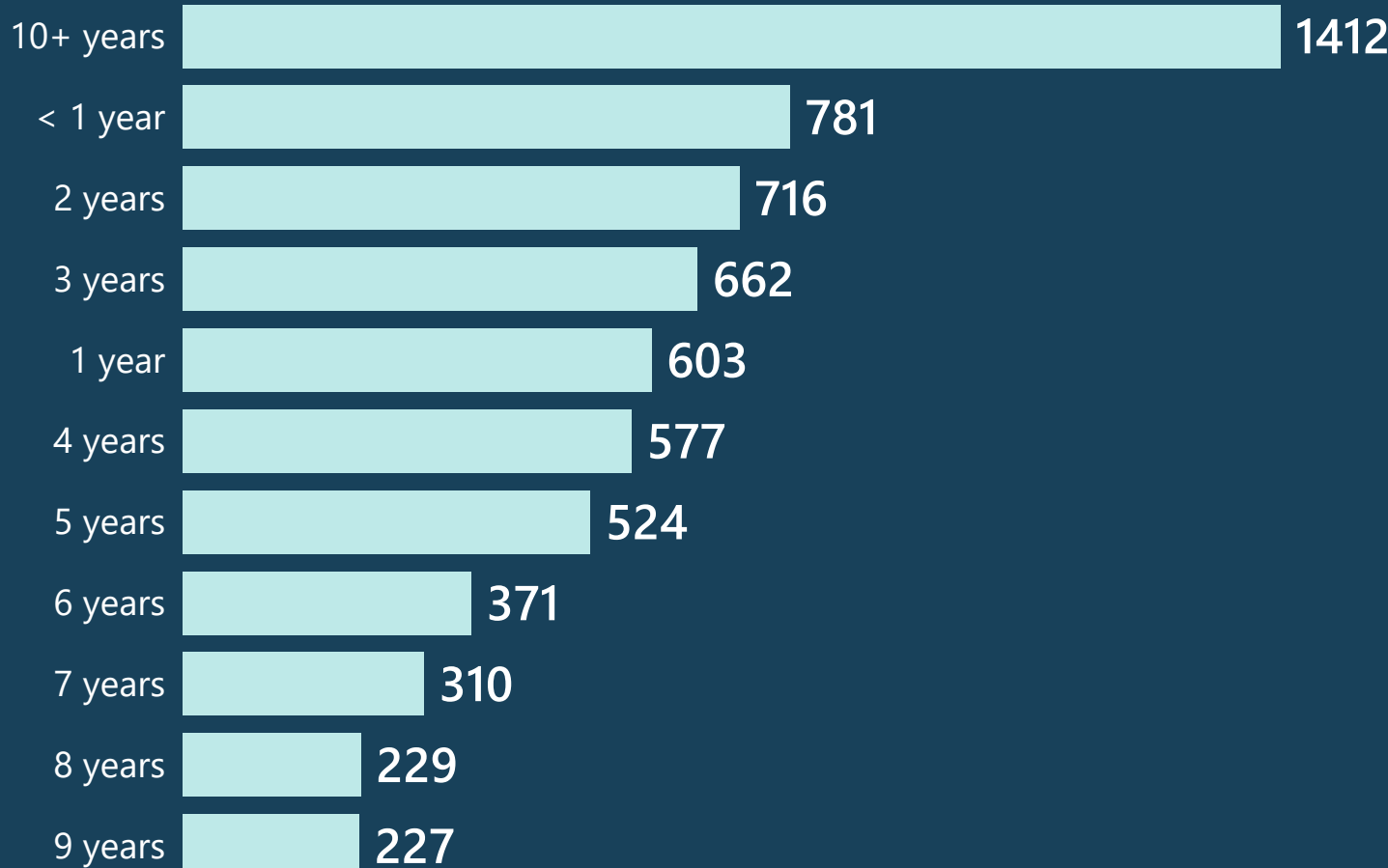
Total Loan Applications by Month




Total Loan Applications by address\_state



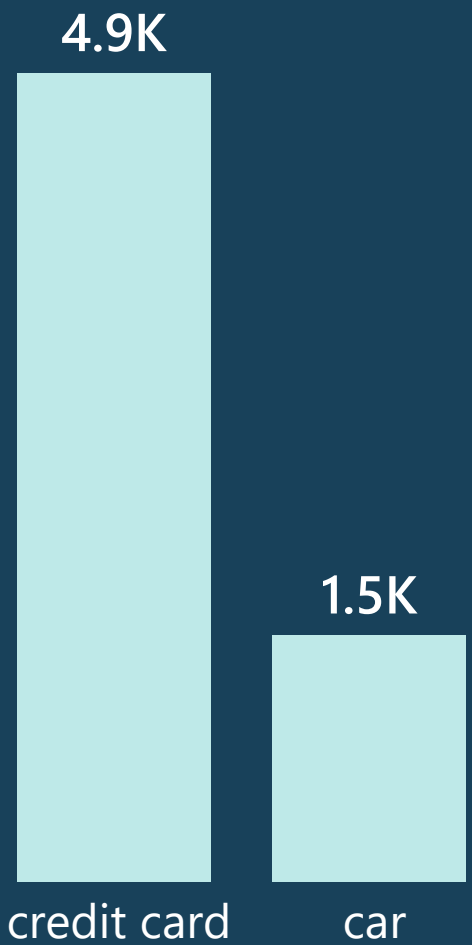
Total Loan Applications by emp\_length



Total Loan Applications by home\_ownership



Total Loan Applications by purpose



Summary

Details

Overview

SELECT MEASURE

Total Loan A...

STATE

All

GRADE

All

PURPOSE

All



BANK LOAN REPORT | OVERVIEW

Total Loan Applications

6412

MTD 873  
MoM 30.5%

Total Funded Amount

\$67.5M

MTD \$10.6M  
MoM 47.2%

Total Amount Received

\$74.4M

MTD \$11.7M  
MoM 53.2%

Avg Interest

11.4%

MTD 12.2%  
MoM 8.3%

Avg DTI

13.8%

MTD 14.2%  
MoM 0.7%

Summary

Details

Overview

STATE

All

GRADE

All

PURPOSE

All

ID	Purpose	Home Ownership	Grade	Sub Grade	Issue Date	Funded Amount	Interest Rate	Installments
55742	credit card	RENT	B	B5	08 May 2021	\$7,000.0	0.11	228.22
59006	credit card	MORTGAGE	C	C5	09 September 2021	\$3,000.0	0.14	102.92
61390	credit card	MORTGAGE	A	A5	10 February 2021	\$4,000.0	0.08	125.13
65426	car	MORTGAGE	B	B1	09 August 2021	\$4,000.0	0.11	131.22
69001	credit card	MORTGAGE	A	A5	09 September 2021	\$15,000.0	0.09	476.58
69924	credit card	RENT	D	D4	08 March 2021	\$10,000.0	0.14	339.60
69990	credit card	RENT	A	A5	10 February 2021	\$15,500.0	0.08	484.85
90665	credit card	RENT	C	C1	07 July 2021	\$8,500.0	0.10	275.38
92402	credit card	MORTGAGE	B	B1	07 July 2021	\$5,000.0	0.09	158.30
92507	credit card	OWN	A	A2	07 July 2021	\$5,000.0	0.07	155.38
92533	credit card	OWN	C	C4	07 July 2021	\$5,000.0	0.11	164.23
96350	credit card	OWN	C	C4	07 July 2021	\$5,000.0	0.11	164.23
96844	credit card	MORTGAGE	A	A5	07 July 2021	\$5,300.0	0.08	167.02
98982	credit card	RENT	B	B2	07 July 2021	\$5,000.0	0.09	159.03
100214	credit card	OWN	A	A2	07 August 2021	\$5,000.0	0.07	155.38
109355	credit card	RENT	C	C5	07 July 2021	\$1,200.0	0.12	39.60
111227	credit card	MORTGAGE	E	E1	07 August 2021	\$20,000.0	0.13	678.08
Total						\$6,74,70,975.0	731.90	19,96,897.50