

HR ANALYSTIES DASH BOARD

Job Satisfaction

1

2

3

4

Male

Female

128K%

118K%

EMP Count

50K

EMP Count

2511K%

Attrition Rate

50%

Avg Age

39

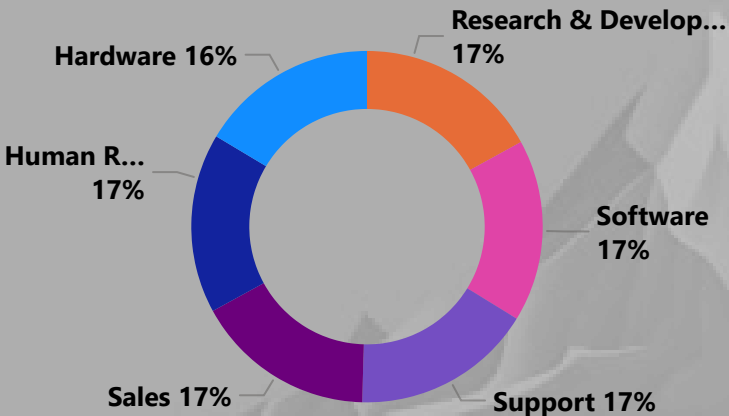
Avg Salary

26K

Avg Years

10.8

Avg Attrition rate for all Departments



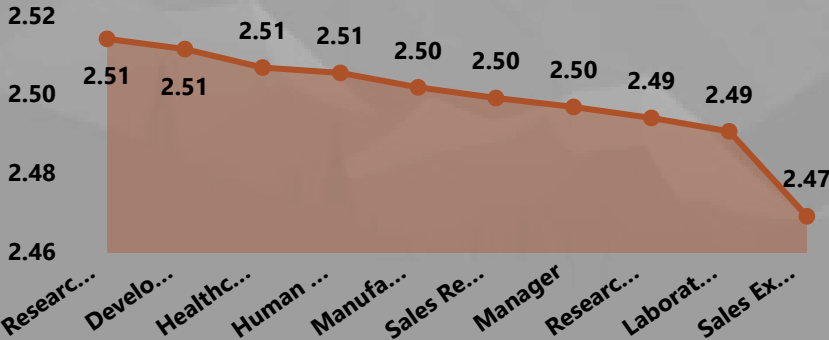
Avg Hourly rate of Male Research Scientist



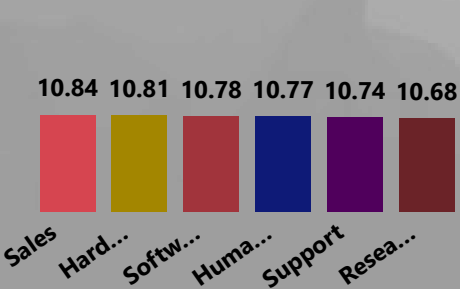
Attrition rate Vs Monthly income stats

Department	AttritionRate	Average of MonthlyIncome
Sales	50.02%	26118.75
Support	50.19%	26065.20
Human Resources	49.86%	26058.45
Hardware	49.44%	26028.07
Software	50.54%	26026.25
Research & Development	51.21%	25796.08
Total	50.21%	26015.78

Job Role Vs Work life balance



Avg working years for each Department



Attrition rate Vs Year since last promotion relation

