

SuperStore Sales Dashboard

Category

Furniture

Office Suppli...

Technology

Region

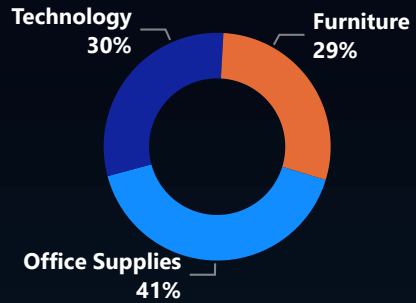
Central

East

South

West

Sales by Category



Total Sales

1.6M

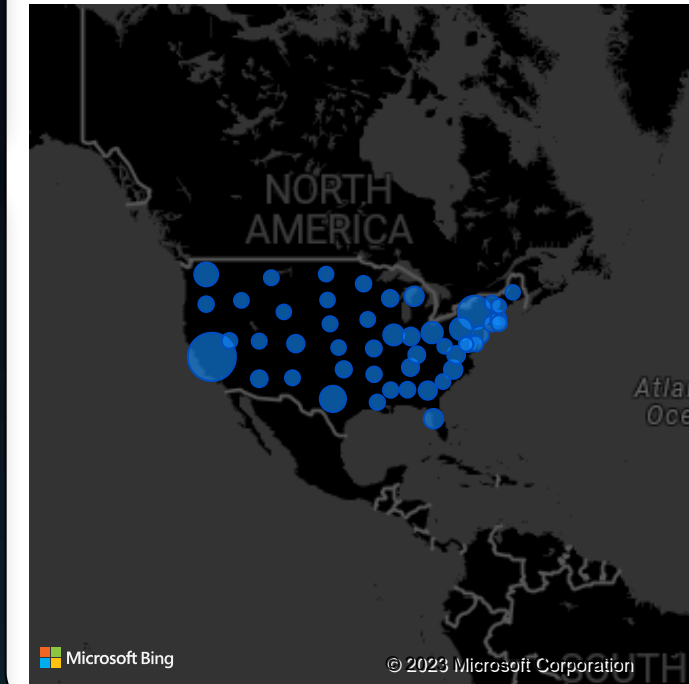
Total Profit

0.18M

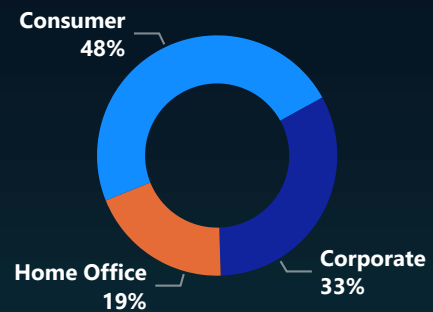
Orders

5.90K

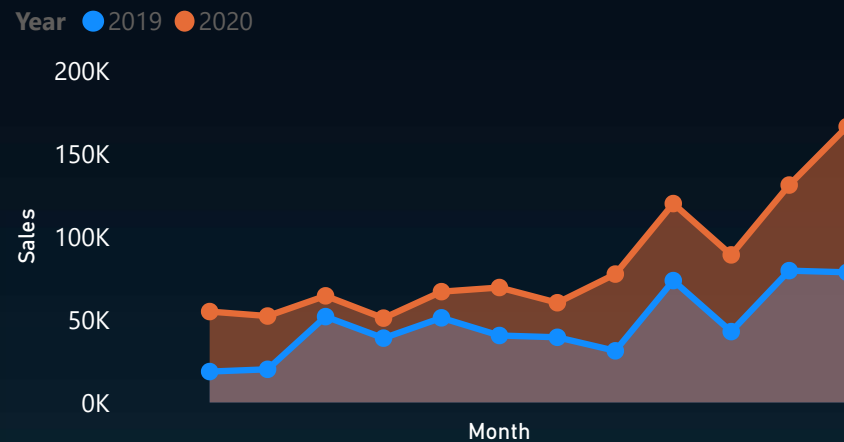
Sales by State



Sales by Segment



Sales by Y to Y



Sales by Region

West

522.44K

East

450.23K

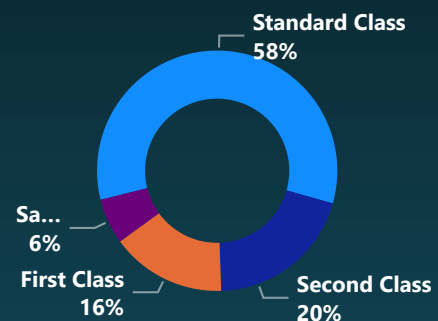
Central

341.01K

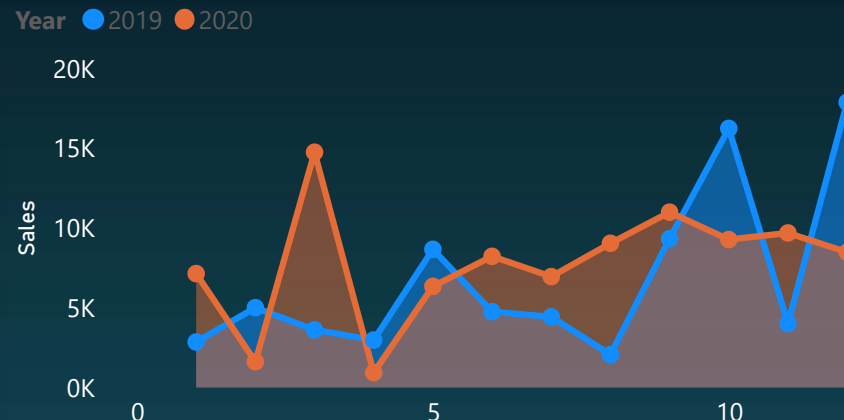
South

252.12K

Sales by Ship Mode



Profit by Y to Y



Sales by Sub-Category

Phones

0.20M

Chairs

0.18M

Binders

0.17M

Storage

0.15M

Accessories

0.12M

Sales by Payment Mode

Sales

0.67M

0.55M

0.34M

COD

Online

Cards

Furniture

Office Supplies

Technology

Central

East

South

West

First Class

Same Day

Second Class

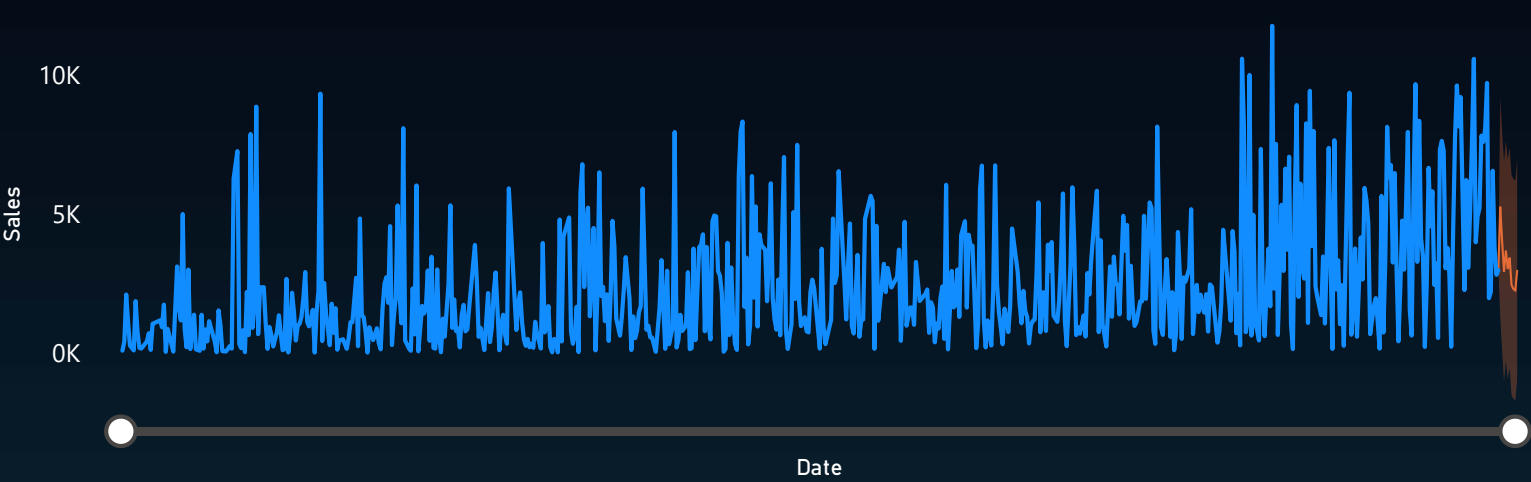
Standard Class

Consumer

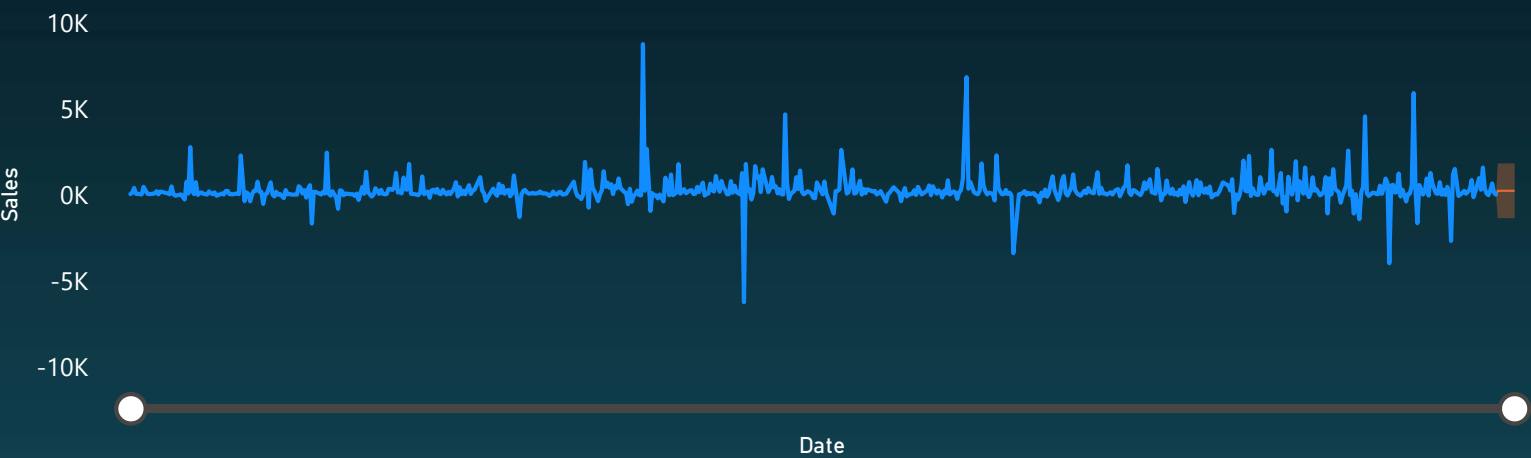
Corporate

Home Office

Sales Trend



Profit Trend



Customer ID	Sum of Quantity	Sum of Sales	Sum of Profit	Order Date
BM-11575	1	73.94	28.27	01 January 20
BM-11575	5	405.92	105.54	02 January 20
BO-11350	9	1,604.73	355.77	03 January 20
CA-12310	10	376.64	2.10	03 January 20
LR-16915	2	114.46	28.62	03 January 20
BP-11185	7	109.25	-79.59	04 January 20
EB-13975	4	959.97	120.00	04 January 20
AJ-10795	10	255.90	46.46	05 January 20
DW-13480	1	34.58	10.03	07 January 20
NM-18520	8	49.00	-1.89	07 January 20
Total	22317	15,65,804.32	1,75,262.11	

Sales by Sub-Category

