

How to Bake a Cake



Chocolate Fudge

Ingredients



Flour
(150g)



Cocoa Powder
(30g)



Baking Powder
(1 tsp.)




Sugar
(175g)



Butter
(175g)




Milk
(1 cup)



Eggs
(3 Nos.)



Vanilla Extract
(1 tsp.)



Chocolate
(50g)




Chocolate Syrup
(1 tbsp)

Steps

01

Preheat the oven

Preheat the oven at 180C.
Line and butter 2x 20 cm sandwich tins.



02

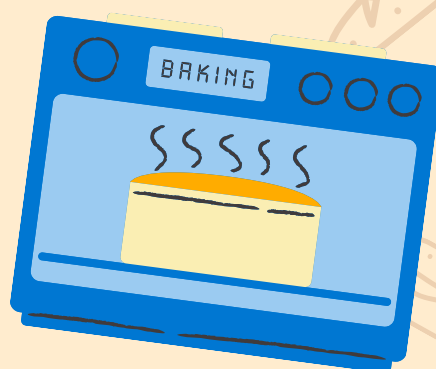
Combine ingredients

Combine all the ingredients in a large bowl and mix well with a whisk or blender.

03

Bake

Pour the batter into tins and bake for 20 mins.
Let it cool.



04

Assemble

Whizz butter & sugar, add chocolate & whizz again.
Sandwich the cake, drizzle chocolate syrup & Enjoy!

