



# PIZZA SALES REPORT

JAN/15 - DEC/15

Pizza Category

All

01-01-2015

31-12-2015



HOME

BEST/WORST SELLERS



817.86K

total\_revenue



38.31

average\_order\_value



49574

Total pizzas sold



21,350

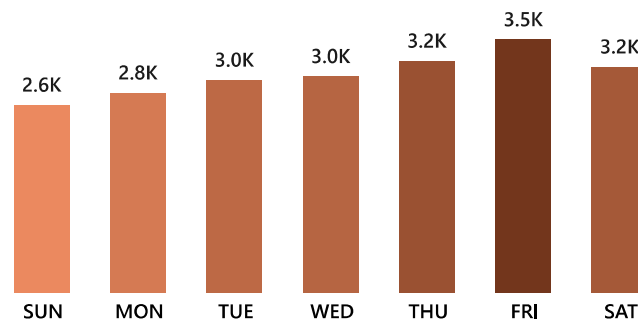
total\_orders



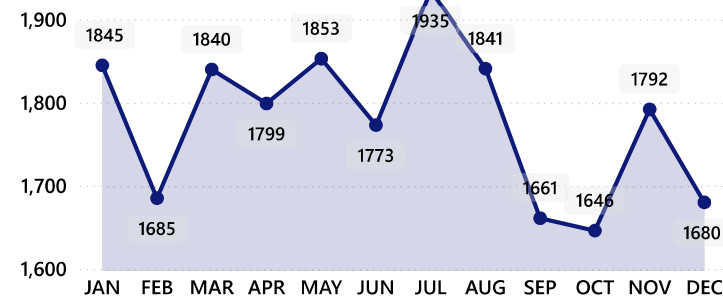
2.32

average pizzas per order

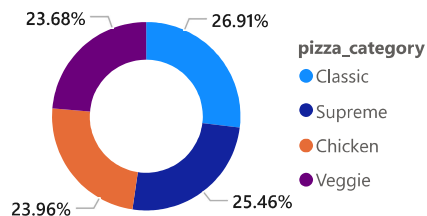
Daily Trend for Total Orders



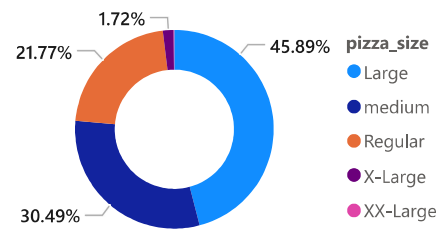
Monthly Trends for Total Orders




% of Sales by Pizza Category



% of Sales by Pizza Size



Total Pizzas Sold by Pizza Category





# PIZZA SALES REPORT

JAN/15 - DEC/15

Pizza Category

All

01-01-2015

31-12-2015



HOME

BEST/WORST SELLERS



817.86K

total\_revenue



38.31

average\_order\_value



49574

Total pizzas sold



21,350

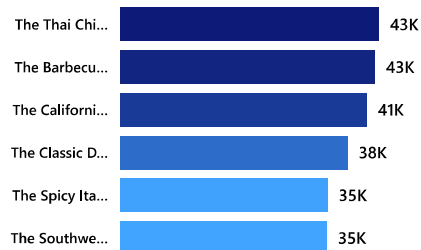
total\_orders



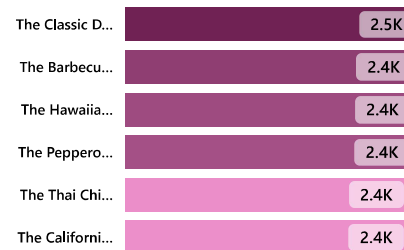
2.32

average pizzas per order

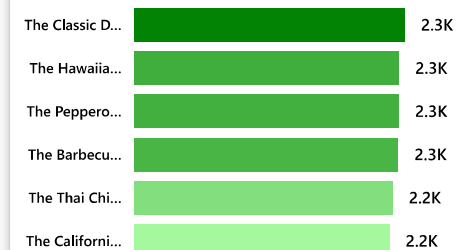
## Top 6 Pizzas by Revenue



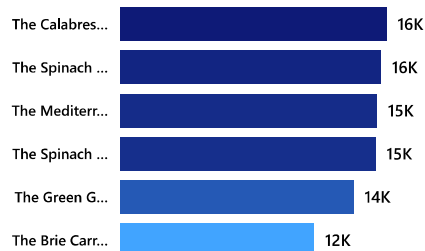
## Top 6 Pizzas by Quantity



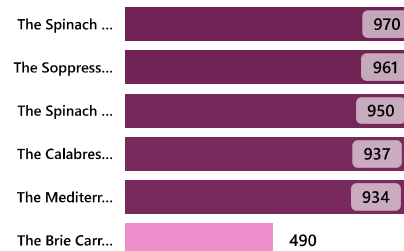
## Top 6 Pizzas by Orders



## Bottom 6 Pizzas by Revenue



## Bottom 6 Pizzas by Quantity



## Bottom 6 Pizzas by Orders

