
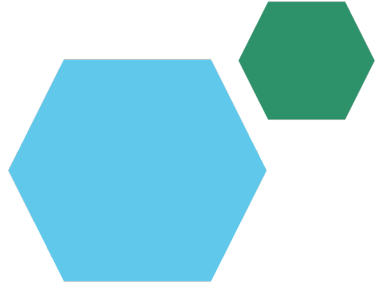


# Digital Portfolio



STUDENT NAME: J.dharshini REGISTER NO AND NMID: autanm1111124ubca010  
DEPARTMENT: BCA COLLEGE: COLLEGE/ UNIVERSITY:Krishnasamy College of Science,  
Arts & Management for Women(Affiliated to Annamalai University,  
Chidambaram)



# PROJECT TITLE

student digital portfolio using front end development

# AGENDA

၁. Problem Statement
၂. Project Overview
၃. End Users
၄. Tools and Technologies
၅. Portfolio design and Layout
၆. Features and Functionality
၇. Results and Screenshots
၈. Conclusion
၉. Github Link



# PROBLEM STATEMENT

In today's digital era, traditional alone are not enough to showcase skills and project effectively. Many students and professionals lack a structured online presence to highlight their work. A digital portfolio provides an interactive and accessible platform to present achievements, skills, and experiences.



# PROJECT OVERVIEW

- This student digital portfolio uses HTML and CSS to present a clean, responsive website with sections for introduction, about education, projects, skills, and contact. It features a modern design with bold headings, gradient backgrounds, skill badges, and a contact form, making it easy for students to showcase their work and abilities professionally.
- What your portfolio contains (About Me, Projects, Skills, Contact).
- Main idea: Showcase personal achievements, skills, and project.



# WHO ARE THE END USERS?

- **Students** (academic projects,resumes).
- **Job seekers** (to share with recruiters).
- **Freelancers** (to show clients).
- **Professional** (to highlight experience and achievements\$).

# TOOLS AND TECHNIQUES



- **HTML** → **Structure** (pages, sections).
- **CSS** → **Styling** (colors, layout, responsiveness).
- **JavaScript** → **Interactivity** (navigation menu, animations, form validation).
- **Mention code editor (VS code) or CODEPEN and hosting platform (GITHUB pages).**

# POTFOLIO DESIGN AND LAYOUT

- **Sections included :** This section introduces who you are , your background, and your career goals . It gives visitors a quick overview of your personality, interests, and professional journey.
- **Home / About Me:** Here you showcase your best work with descriptions, images, or links. Projects demonstrate your practical skills and allow others to see your problem-solving and creativity.
- **Projects:** This section highlights your technical and soft skills. It gives a clear idea of what tools, programming languages, or abilities you are confident in.
- **Skills:** A contact section provides easy ways for people to reach you, such as email, phone number, or social media links. It encourages networking and opportunities.
- **Contact:** A contact section provides easy ways for people to reach you, such as email, phone number, or social media links. It encourages networking and opportunities.
- **Responsive layout (mobile + desktop view):** Your portfolio should adjust smoothly to both mobile and desktop screens. A responsive design ensures accessibility and a professional look on all devices.

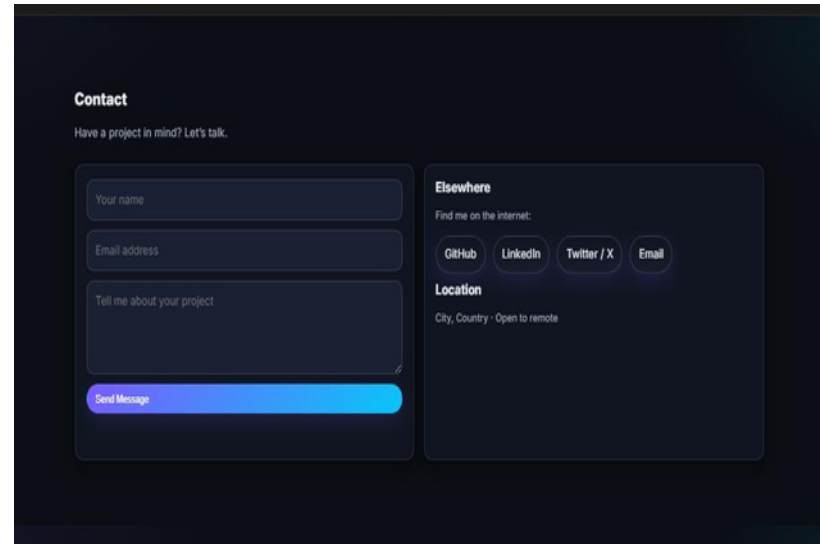
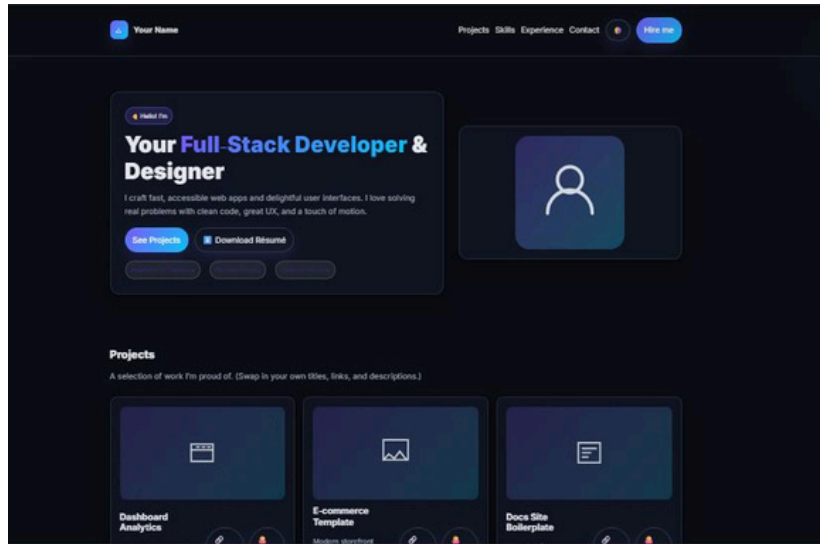


# FEATURES AND FUNCTIONALITY

- **Navigationbar with smooth scrolling:** The portfolio includes a navigationbar that allows users to move between sections easily. Smooth scrolling makes the browsing experience seamless and user-friendly.
- **Project showcase with images/details:** Projects are displayed with images, descriptions, and key details. This helps visitors quickly understand the type of work you have done and your practical skills.
- **Interactive elements (hover effects, animations):** Interactive design features such as hover effects and subtle animations make the portfolio more engaging. These elements improve the overall user experience and add a modern touch.
- **Contact form (with validation):** The portfolio provides a functional contact form where visitors can send messages. Built-in validation ensures correct input of details like name, email, and message.
- **Responsive design for all devices:** The portfolio is fully responsive, meaning it adjusts smoothly to different screen sizes including desktops, tablets, and smartphones. This ensures accessibility for all users.

# RESULTS AND SCREENSHOTS

- Screenshots of each section
- Before vs After plainHTML → with CSS & JS).



3/21/2024 Arn

# CONCLUSION

- **Highlights of your project :** This project successfully demonstrates the design and development of a professional portfolio website. It includes essential sections such as Home, Projects, Skills, and Contact, along with modern features like smooth navigation, interactive elements, and responsive layouts.
- **Final summary:** Overall, the portfolio showcases both technical and creative abilities while ensuring a user-friendly design. It serves as a complete representation of personal and professional growth, making it easier for others to understand your work and capabilities.
- **Benefits to society:** A well-designed portfolio not only helps individuals showcase their talents but also benefits society by creating opportunities for collaboration, knowledge sharing, and career advancement. It encourages professionalism, innovation, and accessibility in the digital space.