

CAR SALES ANALYSIS

Sales Insights

Overview

Details

Filters

Brand

All

Engine

All

Transmission

All

YTD Total Sales  
\$159.03M

-223.74M

-0.58

MTD Total Sales : \$15.34M

YTD Car Sold  
2,787

-3,870

-1.39

MTD Car Sold : 272

YTD Avg Price  
\$57.06K

-0.44K

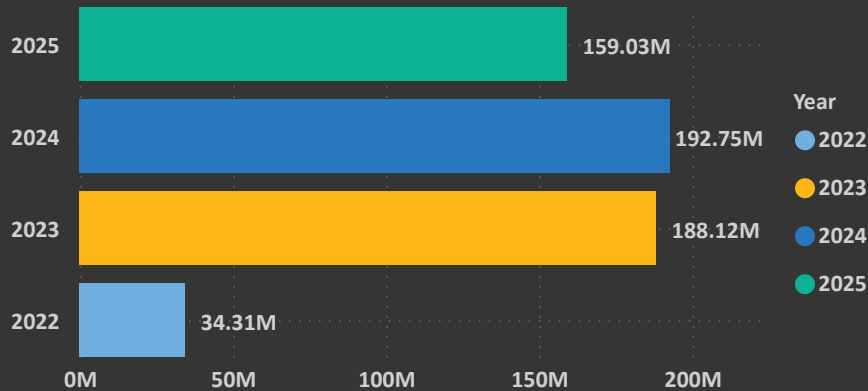
-0.01

MTD Avg Price : \$56.39K

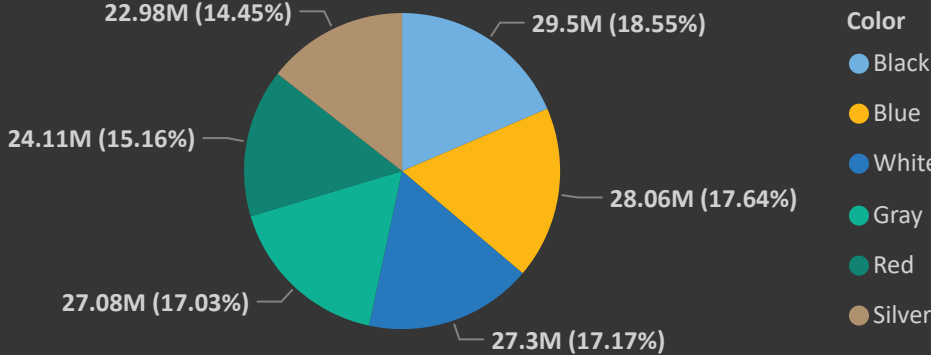
No.of Customers

0.00K 10.00K 20.00K

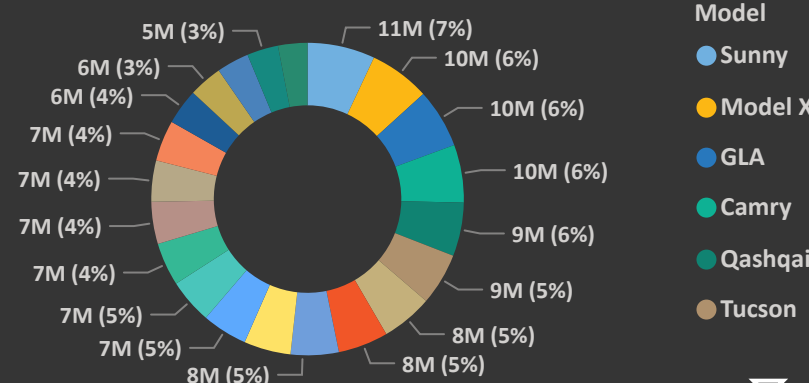
Total YTD Sales by Year



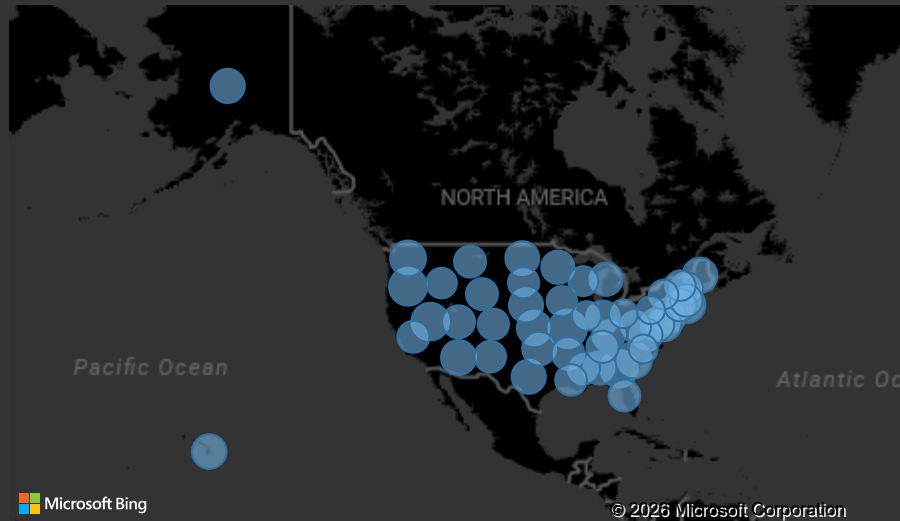
Total YTD Sales by Color



Total YTD Sales by Model



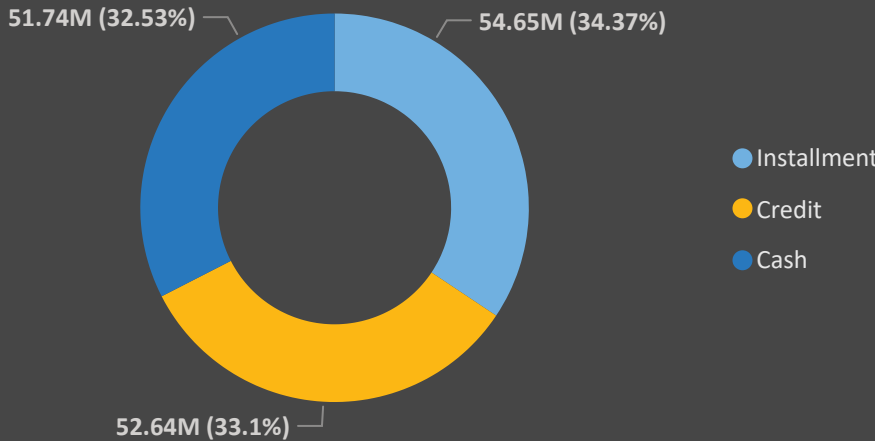
Total YTD Sales by State



Model Wise Sales Trend

Model	Total YTD Sales	YTD Car Solds	YTD Avg Price
Sunny	11,114.7K	197	\$56.42K
Model X	9,974.9K	182	\$54.81K
GLA	9,731.4K	159	\$61.20K
Camry	9,512.9K	171	\$55.63K
Qashqai	8,820.6K	152	\$58.03K
Tucson	8,573.5K	148	\$57.93K
3 Series	8,425.9K	138	\$61.06K
E-Class	8,241.5K	141	\$58.45K
Cerato	7,903.2K	135	\$58.54K
Model 3	7,705.5K	131	\$58.82K

Total YTD Sales Payment\_Method



## CAR SALES DETAILS

## Sales Insights

## Overview

## Details

## Filters

## Brand

All



## Engine



All



## Transmission

All



YTD Total Sales		-223.74M	-0.58	YTD Car Sold		-3,870	-1.39	YTD Avg Price		-0.44K	-0.01	No. of Customers	
\$159.03M		MTD Total Sales : \$15.34M		2,787		MTD Car Sold : 272		\$57.06K		MTD Avg Price : \$56.39K		0.00K  10.00K 20.00K	
 Name	Gender	Age	Email	Brand	Model	Sale Date		Sale_Price					
Aaron Baker	Male	67	ejohnson@gmail.com	BMW	3 Series	17 November 2022		<div></div>	\$23,599.34				
Aaron Baker	Male	67	ejohnson@gmail.com	BMW	5 Series	30 July 2023		<div></div>	\$20,210.33				
Aaron Baker	Male	67	ejohnson@gmail.com	Toyota	RAV4	21 September 2024		<div></div>	\$39,560.23				
Aaron Baker	Male	67	ejohnson@gmail.com	Kia	Cerato	15 October 2024		<div></div>	\$18,182.38				
Aaron Bernard	Female	35	kennedyfrederick@gmail.com	Nissan	Sunny	13 December 2022		<div></div>	\$54,036.57				
Aaron Bernard	Female	35	kennedyfrederick@gmail.com	Hyundai	Tucson	18 May 2023		<div></div>	\$44,520.34				
Aaron Bernard	Female	35	kennedyfrederick@gmail.com	Hyundai	Elantra	21 August 2023		<div></div>	\$54,177.94				
Aaron Bernard	Female	35	kennedyfrederick@gmail.com	Tesla	Model 3	17 November 2024		<div></div>	\$85,489.66				
Aaron Bernard	Female	35	kennedyfrederick@gmail.com	Hyundai	Tucson	08 December 2024		<div></div>	\$45,509.07				
Aaron Moore	Male	30	jerryroberts@smith-brown.net	Kia	Seltos	06 June 2024		<div></div>	\$91,874.00				
Aaron Moore	Male	30	jerryroberts@smith-brown.net	Toyota	Corolla	25 October 2024		<div></div>	\$76,524.37				
Aaron Rodriguez	Male	35	mcdowellvalerie@gmail.com	Toyota	Corolla	09 June 2023		<div></div>	\$78,613.21				
Aaron Rodriguez	Male	35	mcdowellvalerie@gmail.com	Tesla	Model S	29 June 2023		<div></div>	\$74,725.31				
Aaron Rodriguez	Male	35	mcdowellvalerie@gmail.com	Hyundai	Tucson	20 July 2023		<div></div>	\$63,462.00				
Aaron Rodriguez	Male	35	mcdowellvalerie@gmail.com	Kia	Seltos	20 July 2023		<div></div>	\$45,754.08				
Aaron Rodriguez	Male	35	mcdowellvalerie@gmail.com	Mercedes	E-Class	13 October 2023		<div></div>	\$69,360.68				
Aaron Rodriguez	Male	35	mcdowellvalerie@gmail.com	BMW	X5	31 December 2023		<div></div>	\$22,481.55				
Aaron Rodriguez	Male	35	mcdowellvalerie@gmail.com	Toyota	Camry	22 July 2024		<div></div>	\$16,586.17				
Aaron Rodriguez	Male	35	mcdowellvalerie@gmail.com	Toyota	RAV4	27 October 2024		<div></div>	\$22,685.94				
Abigail Md	Male	35	deannareynolds@smith-mack.net	Hyundai	Tucson	10 January 2024		<div></div>	\$96,134.20				
Abigail Md	Male	35	deannareynolds@smith-mack.net	Nissan	Qashqai	14 January 2024		<div></div>	\$90,514.23				
Abigail Md	Male	35	deannareynolds@smith-mack.net	Nissan	Qashqai	02 September 2024		<div></div>	\$46,413.31				
Adam Bell	Male	48	davidperkins@robinson-	Mercedes	E-Class	03 December 2022		<div></div>	\$41,343.37				
Total									\$57,42,13,544.15				

\$159.03M

Total YTD Sales

₹ 382.77M

Previous Year Total YTD Sales

-223.74M

-0.58

₹ 15.34M

MTD Total Sales1

Sale_Date	Total YTD Sales	Total YTD Sales1	Previous Year Total YTD Sales	Previous Year Total YTD Sales1	MTD Total Sales	MTD Total Sales1
31 October 2022	3,01,669.93			₹ 3,01,669.93	₹ 3,01,669.93	
01 November 2022	5,03,747.72			₹ 2,02,077.79	₹ 2,02,077.79	
02 November 2022	9,50,274.50			₹ 4,46,526.78	₹ 6,48,604.57	
03 November 2022	14,29,555.94			₹ 4,79,281.44	₹ 11,27,886.01	
04 November 2022	20,36,066.10			₹ 6,06,510.16	₹ 17,34,396.17	
05 November 2022	28,80,987.94			₹ 8,44,921.84	₹ 25,79,318.01	
06 November 2022	37,84,870.00			₹ 9,03,882.06	₹ 34,83,200.07	
07 November 2022	42,92,966.96			₹ 5,08,096.96	₹ 39,91,297.03	
08 November 2022	45,16,840.17			₹ 2,23,873.21	₹ 42,15,170.24	
09 November 2022	51,60,689.36			₹ 6,43,849.19	₹ 48,59,019.43	
10 November 2022	54,63,722.27			₹ 3,03,032.91	₹ 51,62,052.34	
11 November 2022	63,04,802.34			₹ 8,41,080.07	₹ 60,03,132.41	
12 November 2022	65,42,321.48			₹ 2,37,519.14	₹ 62,40,651.55	
13 November 2022	75,76,673.63			₹ 10,34,352.15	₹ 72,75,003.7	
14 November 2022	82,42,686.92			₹ 6,66,013.29	₹ 79,41,016.99	
15 November 2022	88,54,891.40			₹ 6,12,204.48	₹ 85,53,221.47	
16 November 2022	94,08,528.71			₹ 5,53,637.31	₹ 91,06,858.78	
17 November 2022	1,01,78,831.49			₹ 7,70,302.78	₹ 98,77,161.56	
18 November 2022	1,04,07,334.40			₹ 2,28,502.91	₹ 1,01,05,664.47	
19 November 2022	1,09,85,317.89			₹ 5,77,983.49	₹ 1,06,83,647.96	
20 November 2022	1,14,59,978.85			₹ 4,74,660.96	₹ 1,11,58,308.92	
21 November 2022	1,17,28,127.92			₹ 2,68,149.07	₹ 1,14,26,457.99	
22 November 2022	1,19,84,598.04			₹ 2,56,470.12	₹ 1,16,82,928.11	
23 November 2022	1,25,89,343.25			₹ 6,04,745.21	₹ 1,22,87,673.32	
24 November 2022	1,34,86,730.89			₹ 8,97,387.64	₹ 1,31,85,060.96	
25 November 2022	1,43,67,668.09			₹ 8,80,937.2	₹ 1,40,65,998.16	
26 November 2022	1,48,20,059.38			₹ 4,52,391.29	₹ 1,45,18,389.45	
Total	15,90,34,039.24	15,90,34,039.24	₹ 38,27,72,967.53	₹ 38,27,72,967.53	₹ 1,53,37,000.87	₹ 1,53,37,000.87

2787

YTD Car Solds

6657

PTYD Car Solds

-3870

Cars Sold Diff

-1.39

YOY Car Sold Growth

Sale_Date	YTD Car Solds	YTD Car Solds1	PTYD Car Solds	PTYD Car Solds1	Cars Sold Diff	Cars Sold Diff1	MTD Cars Sold	MTD Cars Sold1
31 October 2022	8			8	8	-8	8	
01 November 2022	14			6	14	-6	6	
02 November 2022	23			9	23	-9	15	
03 November 2022	32			9	32	-9	24	
04 November 2022	41			9	41	-9	33	
05 November 2022	57			16	57	-16	49	
06 November 2022	70			13	70	-13	62	
07 November 2022	79			9	79	-9	71	
08 November 2022	83			4	83	-4	75	
09 November 2022	95			12	95	-12	87	
10 November 2022	99			4	99	-4	91	
11 November 2022	111			12	111	-12	103	
12 November 2022	116			5	116	-5	108	
13 November 2022	133			17	133	-17	125	
14 November 2022	142			9	142	-9	134	
15 November 2022	153			11	153	-11	145	
16 November 2022	163			10	163	-10	155	
17 November 2022	173			10	173	-10	165	
18 November 2022	177			4	177	-4	169	
19 November 2022	186			9	186	-9	178	
20 November 2022	195			9	195	-9	187	
21 November 2022	202			7	202	-7	194	
22 November 2022	206			4	206	-4	198	
23 November 2022	215			9	215	-9	207	
24 November 2022	230			15	230	-15	222	
25 November 2022	243			13	243	-13	235	
26 November 2022	251			8	251	-8	243	
27 November 2022	258			7	258	-7	250	
28 November 2022	266			8	266	-8	258	
29 November 2022	278			12	278	-12	270	
30 November 2022	289			11	289	-11	281	
01 December 2022	302			13	302	-13	13	
02 December 2022	310			8	310	-8	21	
03 December 2022	324			14	324	-14	35	
<b>Total</b>	<b>2787</b>	<b>2787</b>	<b>6657</b>	<b>6657</b>	<b>-3870</b>	<b>-3870</b>	<b>272</b>	<b>272</b>

₹ 57.06K

YTD Avg Price

₹ 57.5K

PYTD Avg Price

-0.44K

Avg Price Diff

-0.01

YOY Avg Price Growth

Sale_Date	YTD Avg Price	YTD Avg Price1	PYTD Avg Price	PYTD Avg Price1	MTD Avg Price	MTD Avg Price1
31 October 2022	₹ 37,708.7413			₹ 37,708.7413	₹ 37,708.7413	
01 November 2022	₹ 35,981.98			₹ 33,679.6317	₹ 33,679.6317	
02 November 2022	₹ 41,316.2826			₹ 49,614.0867	₹ 43,240.3047	
03 November 2022	₹ 44,673.6231			₹ 53,253.4933	₹ 46,995.2504	
04 November 2022	₹ 49,660.1488			₹ 67,390.0178	₹ 52,557.4597	
05 November 2022	₹ 50,543.6481			₹ 52,807.615	₹ 52,639.1431	
06 November 2022	₹ 54,069.5714			₹ 69,529.3892	₹ 56,180.6463	
07 November 2022	₹ 54,341.3539			₹ 56,455.2178	₹ 56,215.4511	
08 November 2022	₹ 54,419.7611			₹ 55,968.3025	₹ 56,202.2699	
09 November 2022	₹ 54,323.0459			₹ 53,654.0992	₹ 55,850.798	
10 November 2022	₹ 55,189.1138			₹ 75,758.2275	₹ 56,725.8499	
11 November 2022	₹ 56,800.0211			₹ 70,090.0058	₹ 58,282.8389	
12 November 2022	₹ 56,399.3231			₹ 47,503.828	₹ 57,783.8106	
13 November 2022	₹ 56,967.4709			₹ 60,844.2441	₹ 58,200.0296	
14 November 2022	₹ 58,047.091			₹ 74,001.4767	₹ 59,261.3208	
15 November 2022	₹ 57,875.1072			₹ 55,654.9527	₹ 58,987.7343	
16 November 2022	₹ 57,721.035			₹ 55,363.731	₹ 58,753.9276	
17 November 2022	₹ 58,837.1762			₹ 77,030.278	₹ 59,861.5852	
18 November 2022	₹ 58,798.4994			₹ 57,125.7275	₹ 59,796.8312	
19 November 2022	₹ 59,060.8489			₹ 64,220.3878	₹ 60,020.4942	
20 November 2022	₹ 58,769.1223			₹ 52,740.1067	₹ 59,670.1012	
21 November 2022	₹ 58,060.0392			₹ 38,307.01	₹ 58,899.268	
22 November 2022	₹ 58,177.6604			₹ 64,117.53	₹ 59,004.6874	
23 November 2022	₹ 58,555.0849			₹ 67,193.9122	₹ 59,360.7407	
24 November 2022	₹ 58,637.9604			₹ 59,825.8427	₹ 59,392.1665	
25 November 2022	₹ 59,126.2061			₹ 67,764.4	₹ 59,855.3113	
26 November 2022	₹ 59,044.0613			₹ 56,548.9113	₹ 59,746.4586	
27 November 2022	₹ 59,138.2406			₹ 62,515.2414	₹ 59,823.9846	
28 November 2022	₹ 59,361.2733			₹ 66,554.08	₹ 60,032.6697	
29 November 2022	₹ 59,826.6874			₹ 70,143.3667	₹ 60,482.034	
30 November 2022	₹ 60,146.4462			₹ 68,227.6209	₹ 60,785.242	
01 December 2022	₹ 59,506.7811			₹ 45,286.5346	₹ 45,286.5346	
02 December 2022	₹ 59,620.8814			₹ 63,928.1675	₹ 52,388.109	
03 December 2022	₹ 59,326.8968			₹ 52,817.2371	₹ 52,559.7603	
04 December 2022	₹ 59,142.5322			₹ 51,675.7675	₹ 52,395.2965	
Total	₹ 57,062.8056	₹ 57,062.8056	₹ 57,499.3191	₹ 57,499.3191	₹ 56,386.0326	₹ 56,386.0326