

British Airway Review

4.4

Avg. Rating

1.9

Avg. Food Beverages

3.1

Avg. Cabin Staff
Service

1.1

Avg. Entertainment

3.0

Avg. Ground Service

2.7

Avg. Seat Comfort

Pick a metric

- ☐ Overall Rating
- ☒ Cabin Staff Service
- ☐ Entertainment
- ☐ Food
- ☐ Ground Service
- ☐ Seat Comfort
- ☐ Value

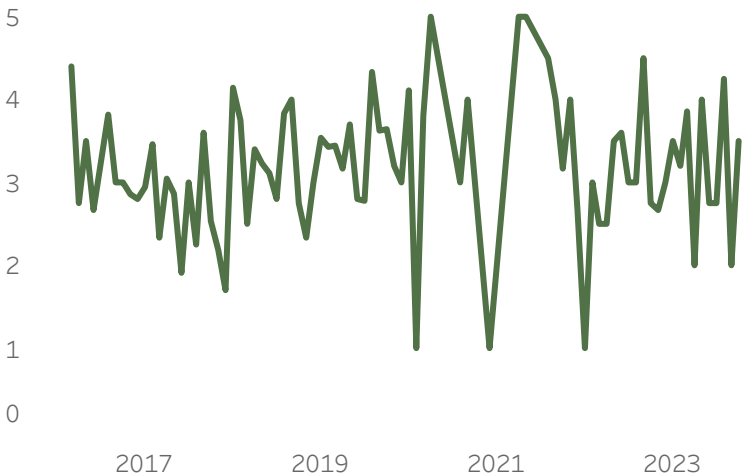
Month of Date

March 2016 to October 20..

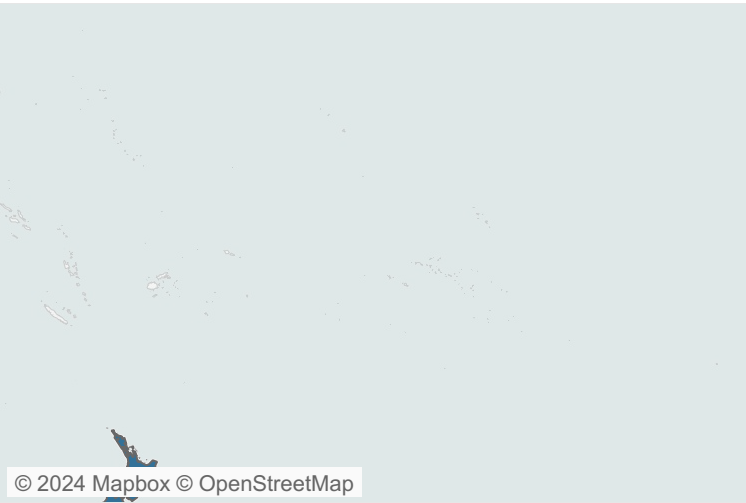
Traveller Type

All

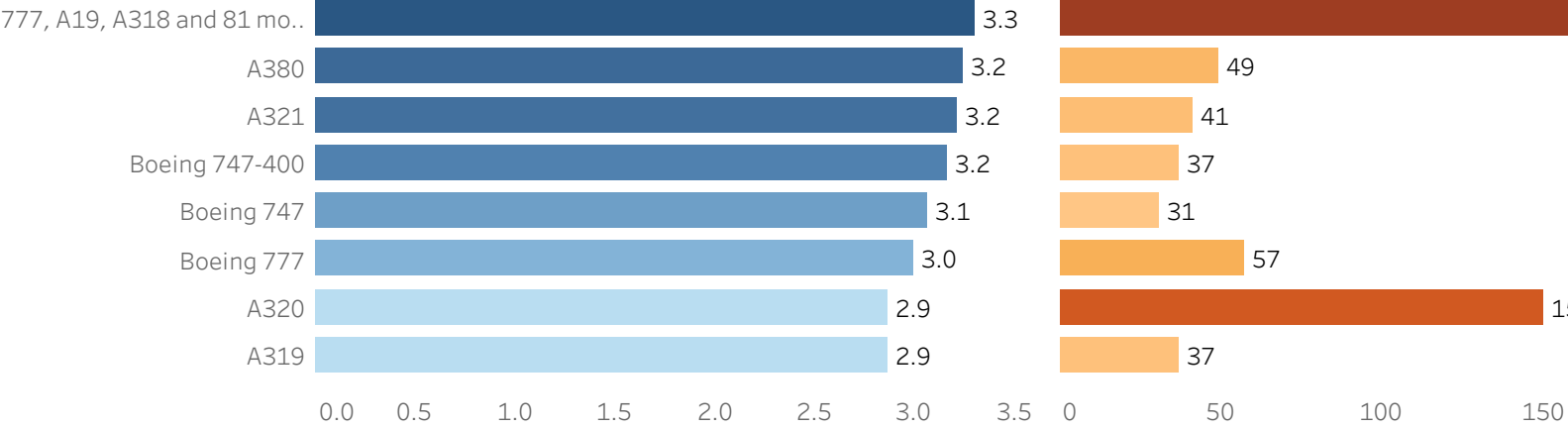
Average Cabin Staff Service by month



Average Cabin Staff Service by C



Average Cabin Staff Service By Aircraft



Seat Type

- ☐ Business Class
- ☒ Economy Class
- ☐ First Class
- ☐ Premium Economy

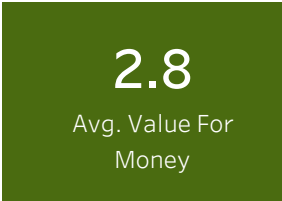
Continent

All

Aircraft (gr.. All

Cabin Staff Service

Number of reviews



Country



50

200

