

blinkit

India's Last Minute App

FILTER PANEL

Outlet Location T...

All

Outlet Size

All

Item Type

All

\$1.20M

TOTAL SALES



\$141

AVG SALES



8523

NO OF ITEMS



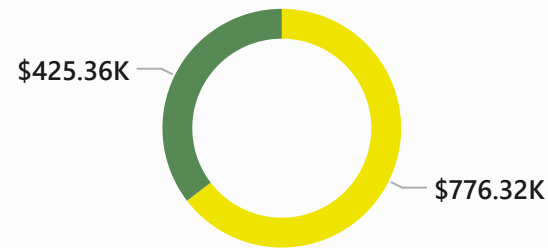
3.9

AVG RATING



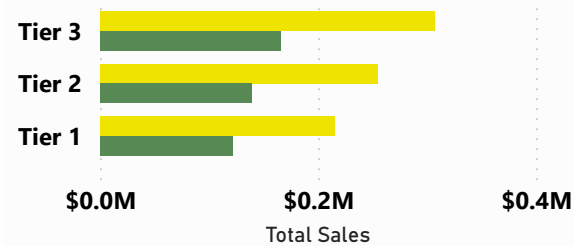
Fat Content

Low Fat Regular

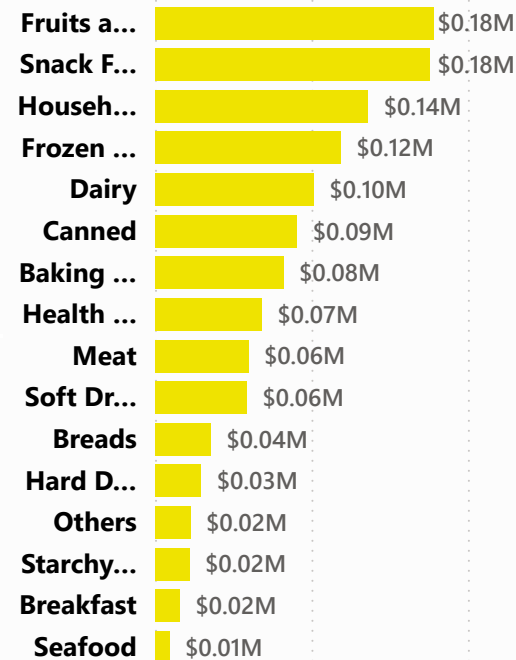


Fat Outlet

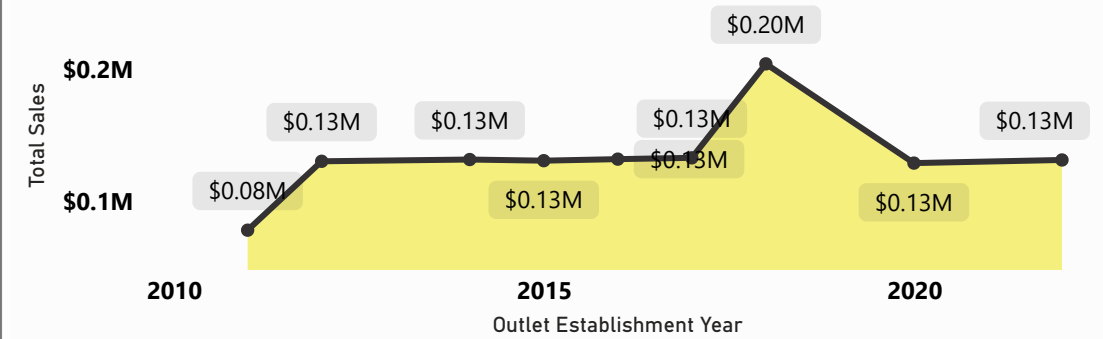
Low Fat Regular



Item Type

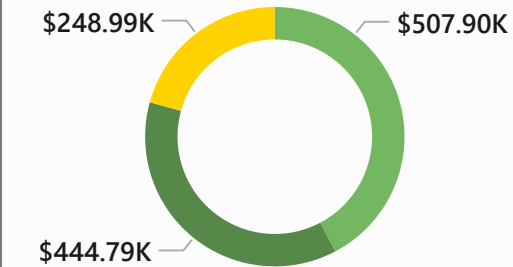


Outlet Establishment Year

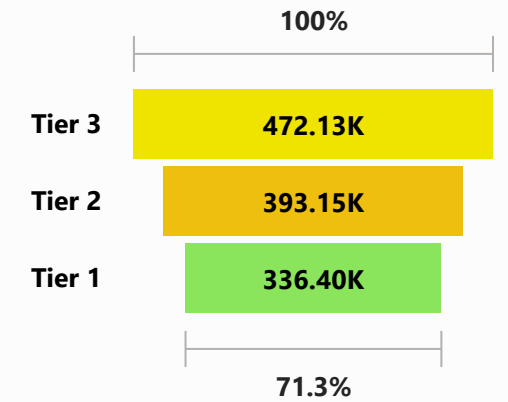


Outlet Size

Medium Small High



Outlet Location



Outlet Type

| Outlet Type | Total Sales | No of Items | Avg Sales | Avg Rating | Item Visibility |
|-------------------|-------------|-------------|-----------|------------|-----------------|
| Grocery Store | \$151.94K | 1083 | \$140 | 4 | 0.10 |
| Supermarket Type1 | \$787.55K | 5577 | \$141 | 4 | 0.06 |
| Supermarket Type2 | \$131.48K | 928 | \$142 | 4 | 0.06 |
| Supermarket Type3 | \$130.71K | 935 | \$140 | 4 | 0.06 |