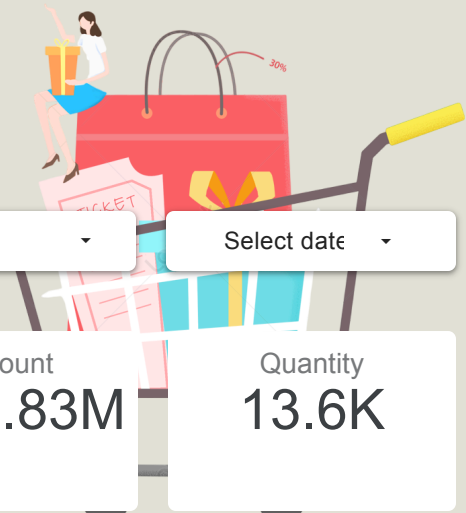


Retail Transaction Dashboard



payment_method

category

Select date

Revenue

\$8.69B

Customer

4.0K

Profit

\$2.03B

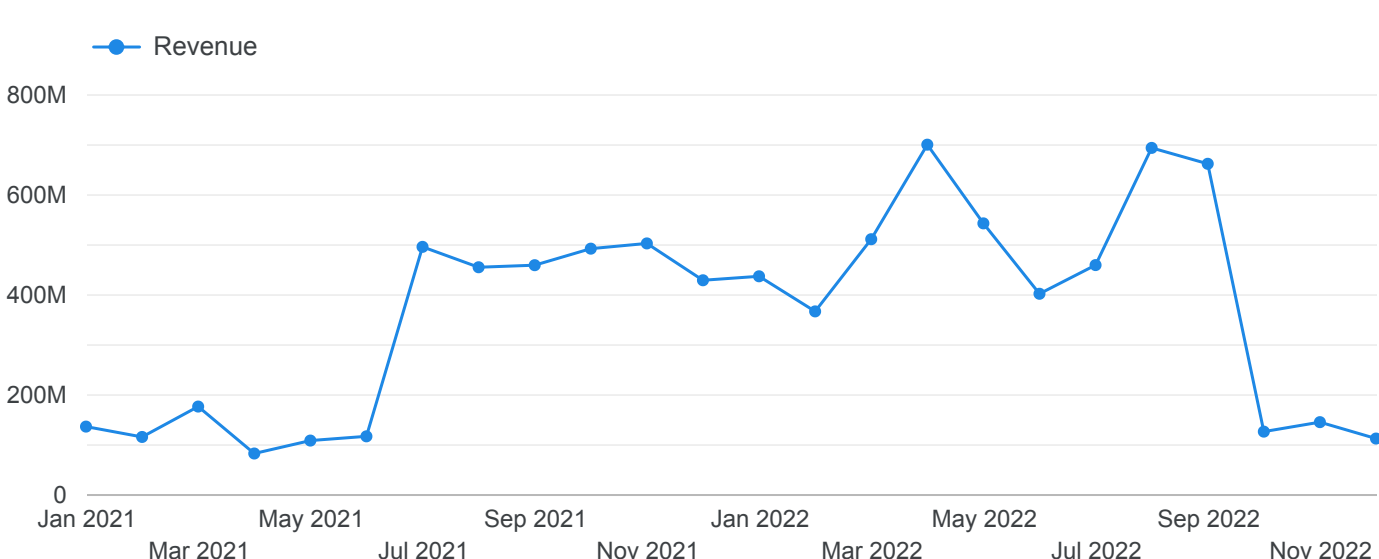
Discount

\$33.83M

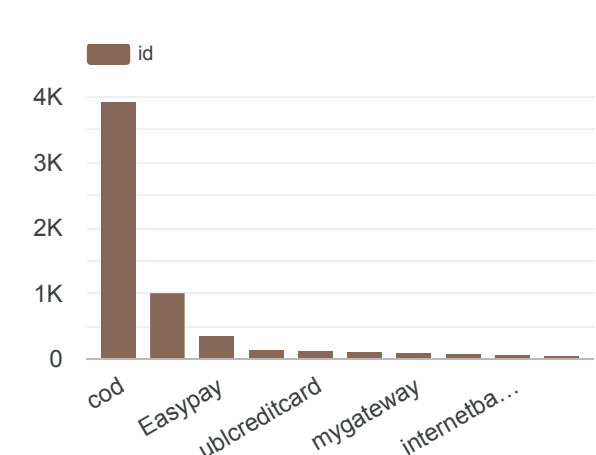
Quantity

13.6K

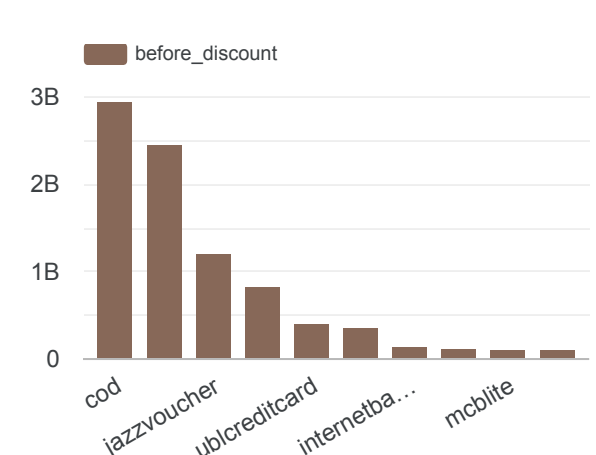
Revenue trend



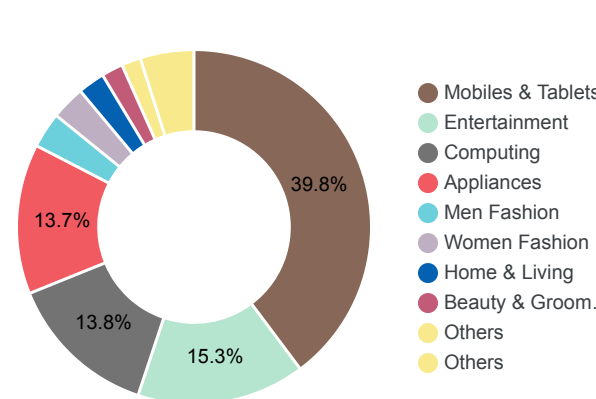
Payment method usage



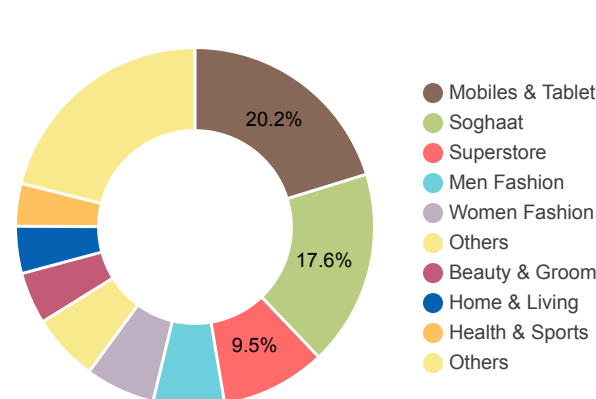
Revenue by payment method



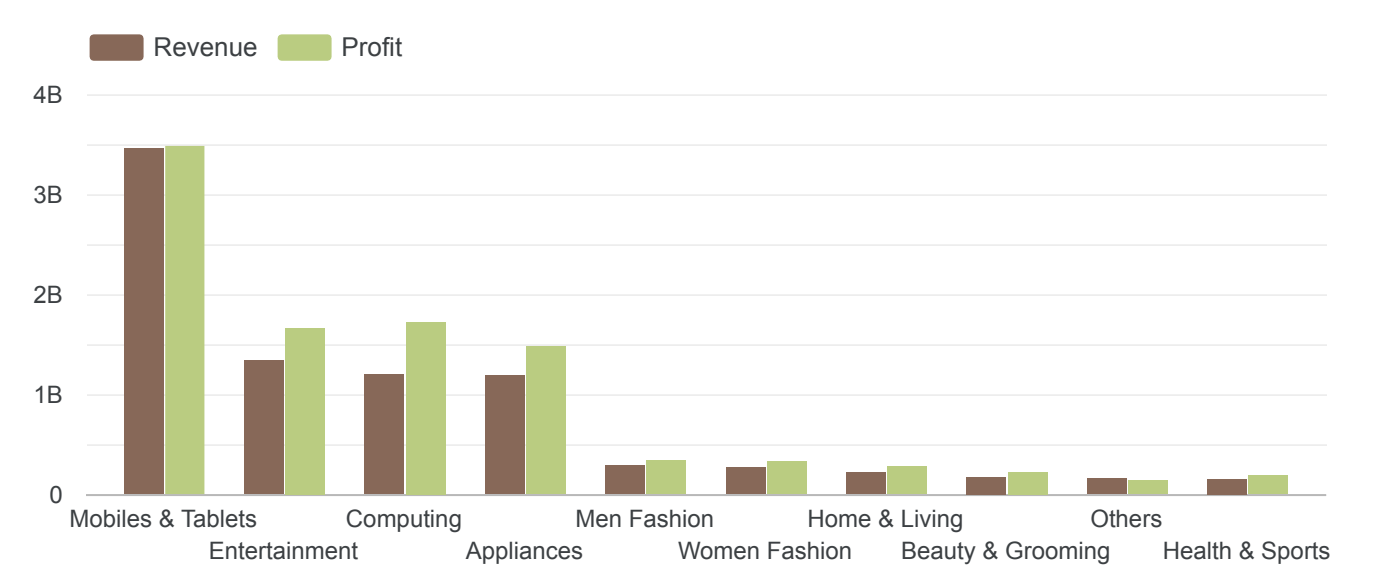
Revenue by category



Quantity sold by category



Revenue vs Profit per category



Product summary

	sku_name	Revenue	qty_ordered	discount_amo...	profit
1.	IDROID_BALRX7-Gold	1,037,504,000	2,000	0	132,240,000
2.	samsungGALAXY S-...	188,106,238	41	440,800	21,687,360
3.	MACBOOK PRO 15-...	177,190,000	13	0	63,788,400
4.	iphone_7-128GB-wof...	130,456,732	23	58,000	16,720,356
5.	Apple iPhone 6S Plu...	129,997,720	26	0	24,619,608
6.	iphone_7-128GB-wof...	118,927,086	21	0	20,374,704
7.	samsung_K6000 49	103,887,280	20	0	27,815,640
8.	CM7M_DS4_Doc_1TB	61,695,240	20	0	12,720,040

1 - 100 / 3202

Customer summary

	customer_id	Revenue	qty_ordered	discount_amo...	profit
1.	C206125L	520,122,250	1,010	0	66,519,620
2.	C460487L	518,752,000	1,000	0	66,120,000
3.	C378684L	122,152,408	33	0	31,572,474
4.	C492850L	114,752,710	47	440,800	29,353,162
5.	C374672L	109,412,998	71	0	26,888,858
6.	C200115L	102,398,478	33	0	24,867,442
7.	C781213L	86,534,202	36	0	20,157,146
8.	C662627L	76,320,750	25	0	11,440,200

1 - 100 / 3998