

Credit Card Transaction Report

Revenue
57M

Amount
46M

Total Interest
7.98M

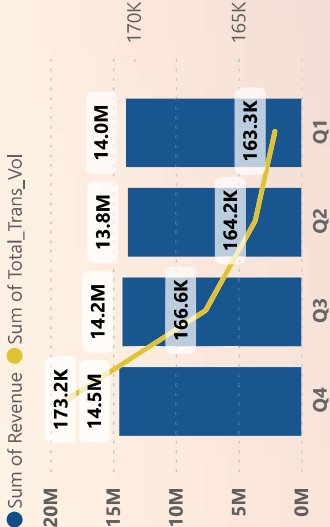
Transaction
Count
667K

Week Start Date

All

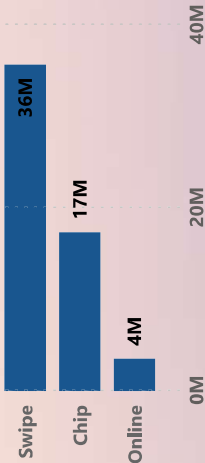


QTR Revenue and Total Trans Count

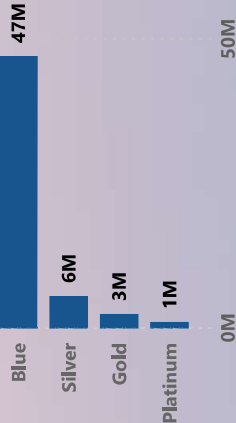


Card_Category	Sum of Revenue	Sum of Total_Trans_Amt	Sum of Interest_Earned
Blue	47188612	37840749	66,14,172.62
Gold	2533682	2091362	3,84,755.16
Platinum	1135608	953314	1,61,629.05
Silver	5659109	4647596	8,21,922.98
Total	56517011	45533021	79,82,479.81

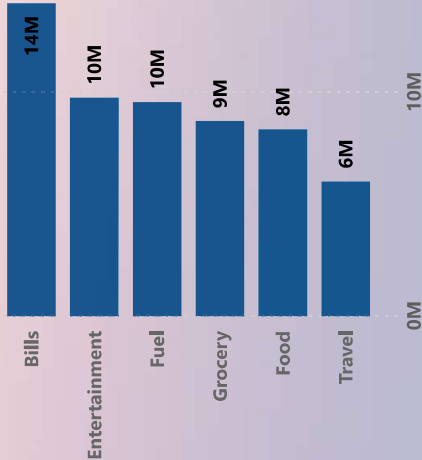
Revenue by Use Chip



Revenue by Card Category



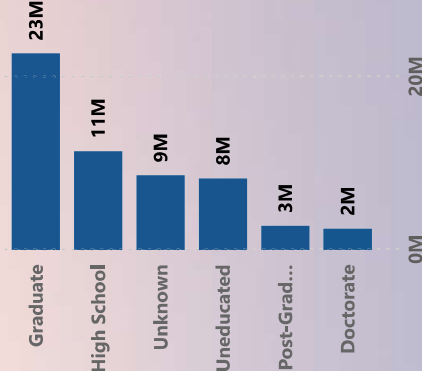
Revenue by Expenditure Type



Revenue by Customer Job



Revenue by Education Level



Credit Card Customer Report

Revenue
57M

Total Income
588M

Total Interest
7.98M

Customer SS
3.19

Week Start Date

All



Blue

Gold

Platinum

Silver

M

F

Swipe

Chip

31M

26M

Q4

Q2

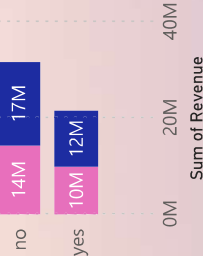
Q3

Q1

Sum of Revenue by Week

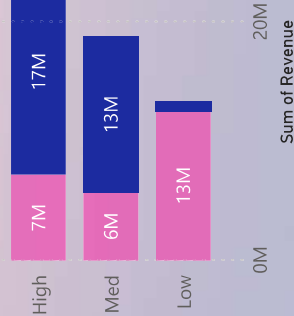


Revenue by Car Owner

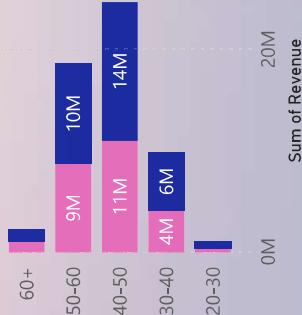


Customer_Job	Sum of Revenue	Sum of Interest_Earned	Sum of Income
Blue-collar	7040606	9,67,751.42	73516911
Businessman	17697472	25,84,604.01	190350431
Govt	8335534	11,82,230.84	90834727
Retirees	4617448	6,41,692.22	49619308
Selfemployed	8542826	11,41,510.40	77659931
White-collar	10283124	14,64,690.92	105618475
Total	56517011	79,82,479.81	587599783

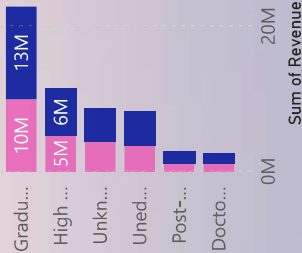
Revenue by Income



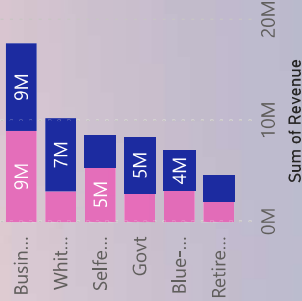
Revenue by Age Group



Revenue by Income



Revenue by Job Title



Revenue by Top 5 State

