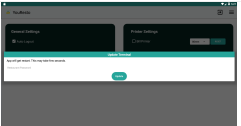




<p>Database terminal screen</p> <p>After clicking on top right menu button and selecting Database terminal screen, a dialog will appear with prompt "Do you want to update the terminal?" with two options "yes" and "no". clicking on "yes" will close the prompt and clicking "yes" will show another dialog with prompt "Database password" user will need to enter the login password and click on "Update" button to Update the terminal. Update the local data with server data and ready!</p>	
<p>Reset terminal screen</p> <p>After clicking on top right menu button and selecting Reset terminal screen, a dialog will appear with prompt "Do you want to reset the terminal?" with two options "yes" and "no". clicking on "yes" will close the prompt and clicking "yes" will show another dialog with prompt "Reset terminal password" user will need to enter the login password and click "Reset" button to Reset the terminal. Update the local data and disconnected server click to leave it local.</p>	
<p>Favorite items screen</p> <p>After clicking on top right menu button and selecting Favorite items, a new screen will be displayed with items categorized by priority, top, middle and bottom. All the selected products will be added to the cart. user can change category by selecting or dragging the categories to top.</p> <p>Click on product and prompt "confirm" will be displayed. selected products will be added to the cart, and to update wishlist favorite items or server, user can click on "Update on server button" on the right bottom.</p>	
<p>Demo video</p> <p>Video Demo link</p>	