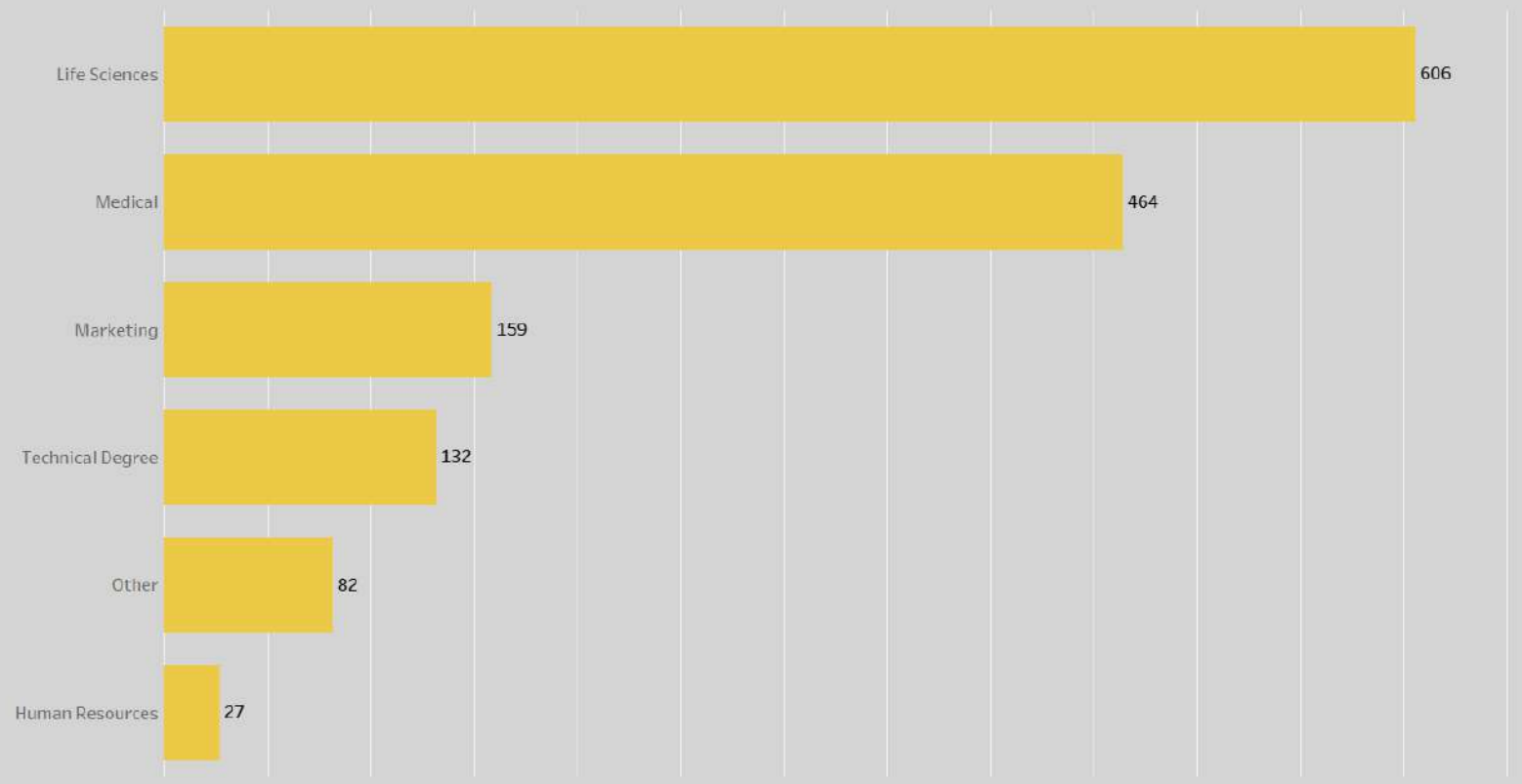


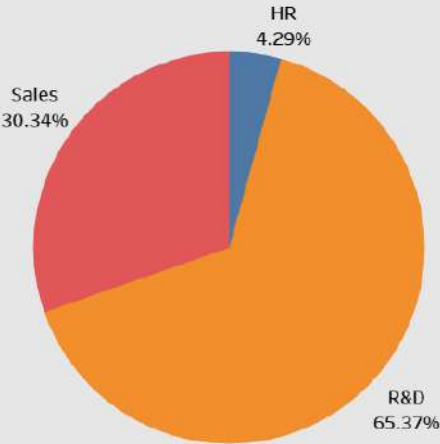
Education Field wise Attrition



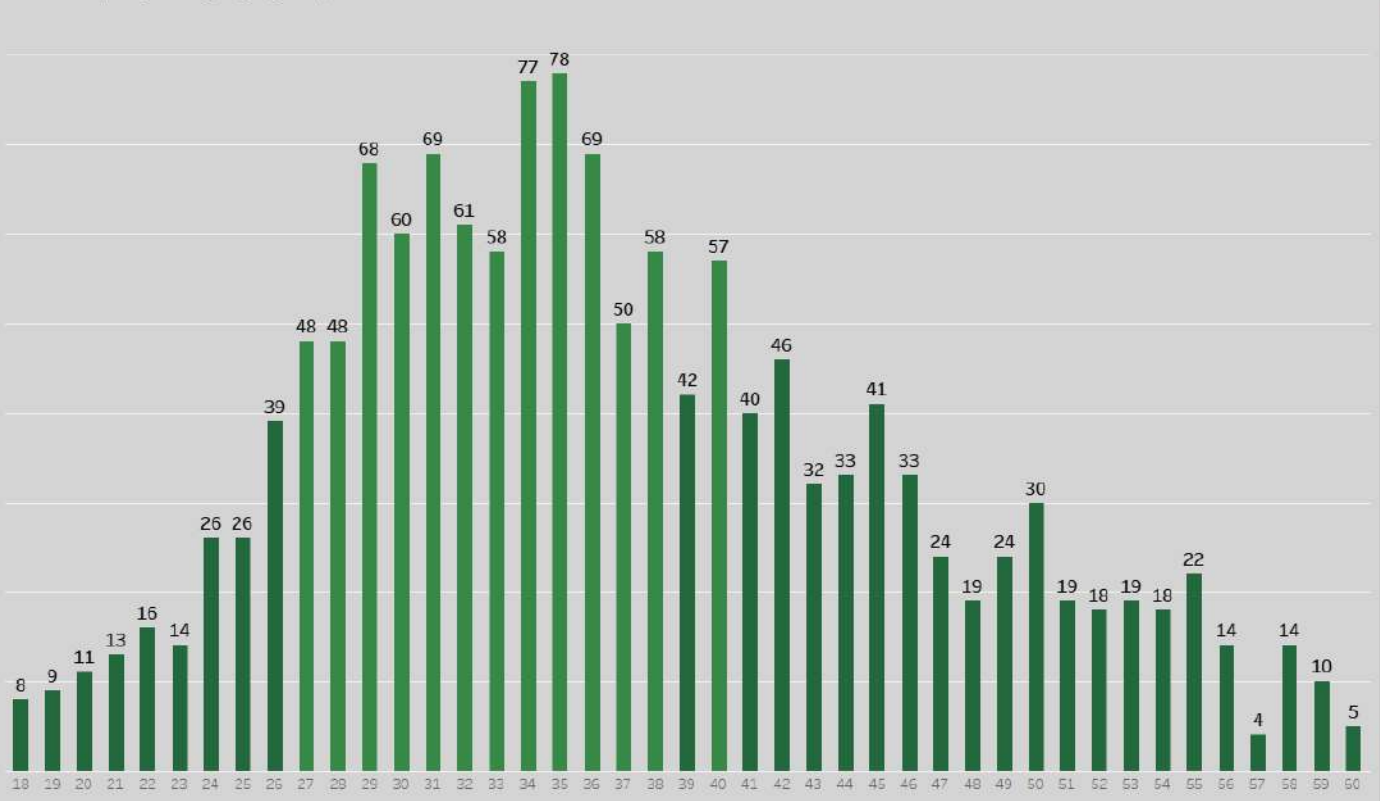
Department wise attrition

Department

- HR
- R&D
- Sales



No.of employees by age group



SUM(Employee Count)

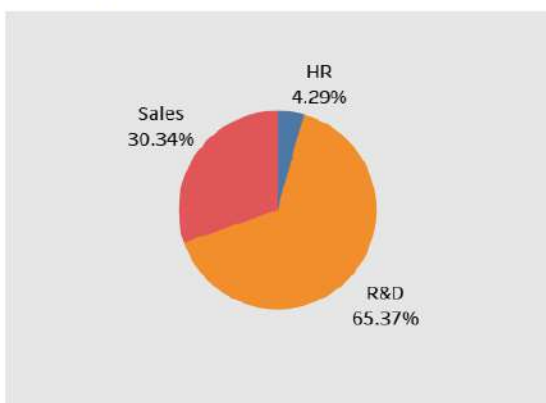
5 213

Job Satisfaction Rating					
Job Role	Job Satisfaction				Grand Total
	1	2	3	4	
Healthcare Representative	26	19	43	43	131
Human Resources	10	16	13	13	52
Laboratory Technician	56	48	75	80	259
Manager	21	21	27	33	102
Manufacturing Director	26	32	49	38	145
Research Director	15	16	27	22	80
Research Scientist	54	53	90	95	292
Sales Executive	69	54	91	112	326
Sales Representative	12	21	27	23	83
Grand Total	289	280	442	459	1,470

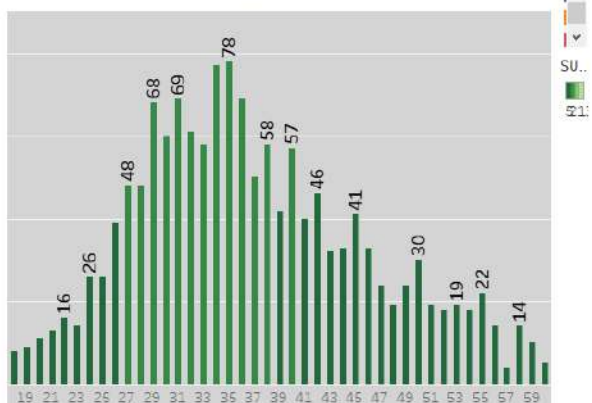
SUM(Employee Count)



Department wise attrition



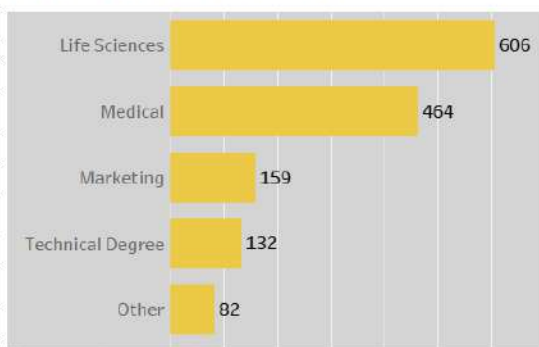
No.of employees by age group



Job Satisfaction Rating

Job Role	Job Satisfaction				Grand Total
	1	2	3	4	
Healthcare Representative	26	19	43	43	131
Human Resources	10	16	13	13	52
Laboratory Technician	56	48	75	80	259
Manager	21	21	27	33	102
Manufacturing Director	26	32	49	38	145
Research Director	15	16	27	22	80
Research Scientist	54	53	90	95	292
Sales Executive	69	54	91	112	326

Education Field wise Attrition



HR Analytics Storyline

<

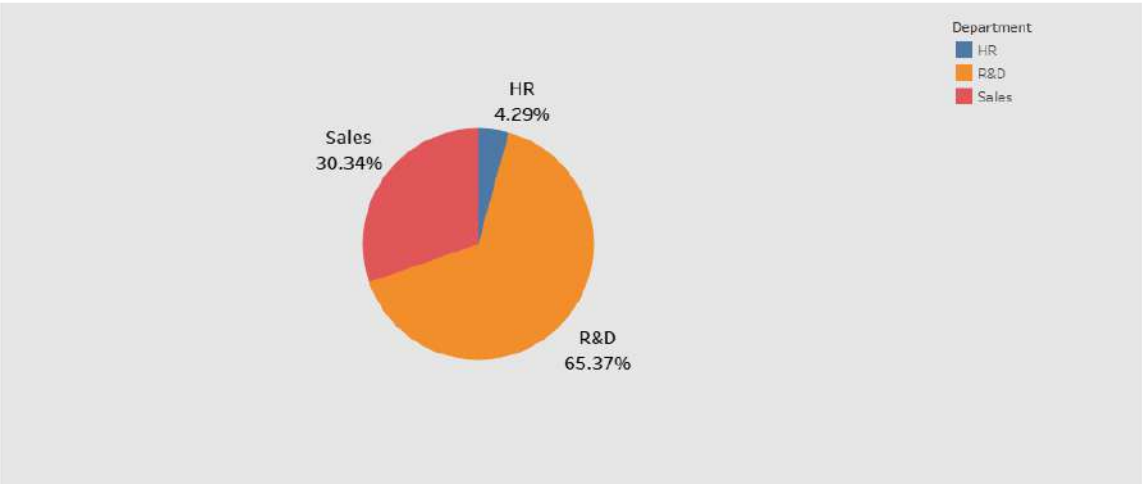
R&D department has the highest no. of attrition rate i.e

The highest no. of i.e are employees at the age of 33.

Employees are expected to be satisfies in sales

Most of the attrition occurs in the field of life sciences.

>



HR Analytics Storyline

<

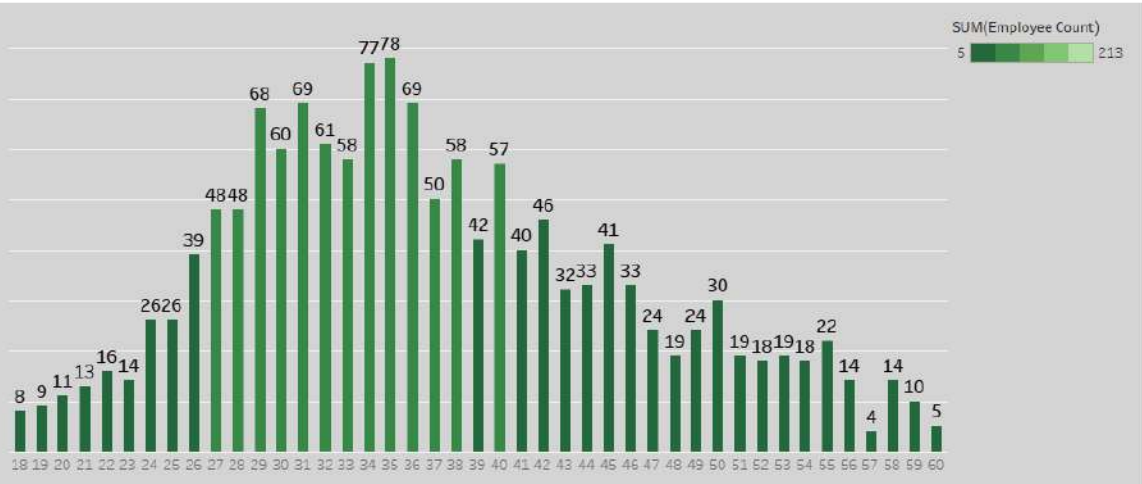
R&D department has the highest no. of attrition rate i.e.

The highest no. of i.e are employees at the ave of 33.

Employees are expected to be satisfies in sales

Most of the attrition occurs in the field of life sciences.

>



HR Analytics Storyline



Job Role	Job Satisfaction					Employee Count
	1	2	3	4	Grand Total	
Healthcare Represe..	26	19	43	43	131	
Human Resources	10	16	13	13	52	
Laboratory Technici..	56	48	75	80	259	
Manager	21	21	27	33	102	
Manufacturing Direc..	26	32	49	38	145	
Research Director	15	16	27	22	80	
Research Scientist	54	53	90	95	292	
Sales Executive	69	54	91	112	326	
Sales Representative	12	21	27	23	83	
Grand Total	289	280	442	459	1,470	

10

112

HR Analytics Storyline

<

R&D department has the highest no. of attrition rate i.e.

The highest no. of i.e are employees at the age of 33.

Employees are expected to be satisfies in sales

Most of the attrition occurs in the field of life sciences.

>

