




Project Guidelines

The idea of a project is to cement the topics that we learn in class and check out how to apply them in the real world. We expect that you give sufficient time and effort to choose and execute an interesting project out of the list provided or if you want to proceed with some other dataset, elaborately specify the description of it along with the source from where you have procured it.

For evaluation, you need to submit jupyter notebook, presentation and video.

Items to submit		
	Jupyter Notebook	Along with the code, we expect explanation & observation drawn from the steps you carried out. Follow the same layout structure to ensure that your sheet are professional in nature and thorough enough.
	PowerPoint Presentation	Create a neat and clean presentation conveying maximum information about your project and how you went around analyzing using minimal text.
	Video	CEO level presentation of upto 10 mins duration with voice overlay giving a brief overview of your project. You can use free version of zoom / OBS / any other software. Otherwise, you can also use microsoft powerpoint 2016 / onward versions to record the slide show with narration & slide timings. We recommend using zoom annotate tool or microsoft pen tool for explanation purpose.

Note:

- Here are the links for [sample video](#), [sample presentation](#) and datasets to work on [link](#).
- Just **zip** the whole package by using **Winzip or WinRAR**. This option to compress the files is generally available if you right click on your files.
NOTE: Any submission made other than zip file will not be considered.
- You must name the file package with <your **registered** email ID> - <Term name>, for e.g. [xyz.abc@gmail.com](#) - Term1&2 EDA Project
- Upload project work using this [link](#). (Save this link as going forward all the term projects, we will be using this link. Also projects received through this link will only be considered for evaluation)

Project Evaluation Criteria	
Depth	How broad & deep did you cover & how relevant was it overall
Clarity	Were you able to clearly convey the key ideas
Flow	Did you find the right way to guide others through your project
Video Quality	How clear were you in communicating the idea to the stakeholders
PPT	What was the quality of the PPT in terms of overall content & flow

We really appreciate you putting in the extra effort every day to make it into this field and we stand beside to guide and support you all through.

Learning is not attained by chance, it must be sought for with ardour and diligence.