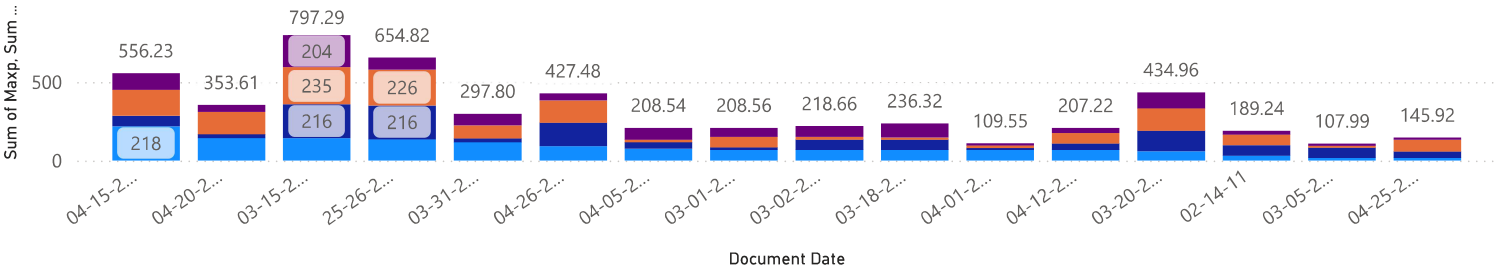


# Stock Market Analysis Dashboard

Sum of Maxp, Sum of Jecco, Sum of Survelia and Sum of Zorto by Document Date

Sum of Maxp Sum of Jecco Sum of Survelia Sum of Zorto




Document Date

All

44.69

Average of Jecco

Max of Jecco, Max of Maxp, Max of Survelia and Max of Zorto



Document Date n of Jecco Sum of Maxp Sum of Survelia Sum of Zorto

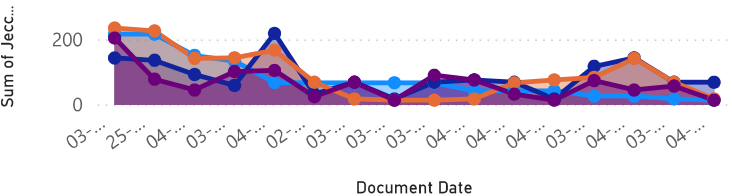
Document Date	n of Jecco	Sum of Maxp	Sum of Survelia	Sum of Zorto
04-15-2011	66.77	218.26	166.89	104.13
04-20-2011	25.12	143.08	141.52	43.89
04-26-2011	150.36	91.71	141.52	43.89
04-25-2011	41.65	16.53	75.18	12.32
Total	499.88	605.18	751.06	281.23

49.48

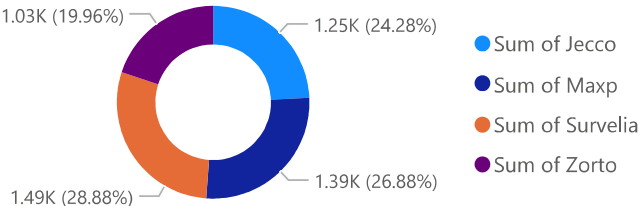
Average of Maxp

Sum of Jecco, Sum of Maxp, Sum of Survelia and Sum of Zorto by Document Date

Sum of Jecco Sum of Maxp Sum of Survelia Sum of Zorto



Sum of Jecco, Sum of Maxp, Sum of Survelia and Sum of Zorto



53.17

Average of Survelia

36.74

Average of Zorto