

Credit Card Customer Report

Q4

Q3

Q2

Q1

Week_Start_Date

All

Revenue

57M

Amount

46M

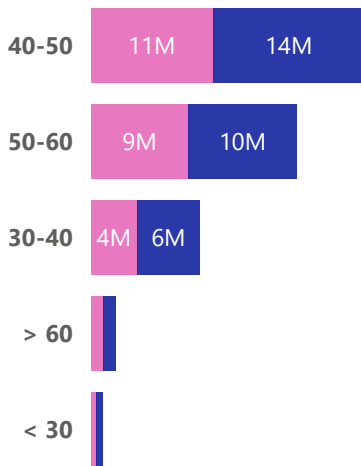
Total Income

588M

CSS

3.19

Revenue by Expenditure Type



M

31M

F

26M

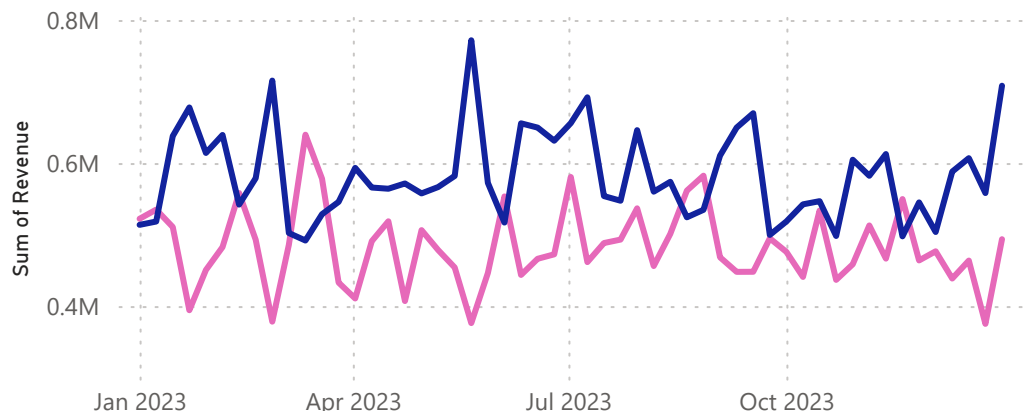
Gold

Silver

Blue

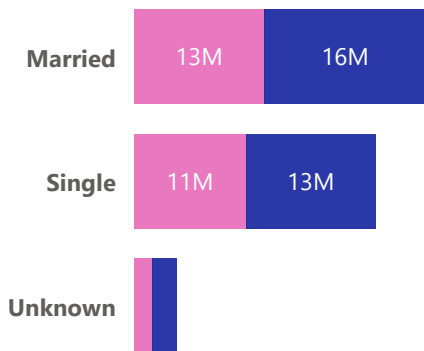
Platinum

Sum of Revenue by Year, Month, Day and Gender

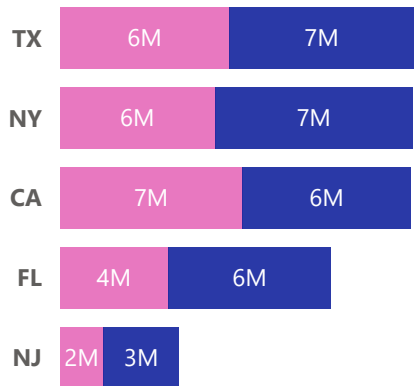


Customer_Job	Sum of Revenue	Sum of Interest_Earned	Sum of Income
Blue-collar	7040606	967751	73516911
Businessman	17697472	2584604	190350431
Govt	8335534	1182231	90834727
Retirees	4617448	641692	49619308
Selfemployeed	8542826	1141510	77659931
White-collar	10283124	1464691	105618475
Total	56517011	7982480	587599783

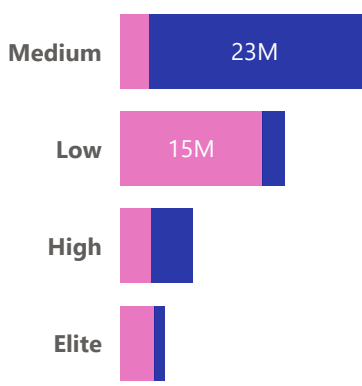
Revenue by Marital Status



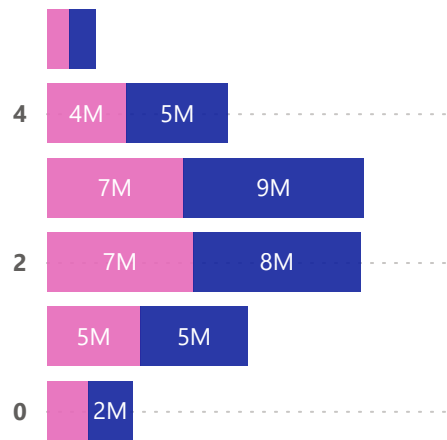
Revenue by State



Revenue by Income



Revenue by Dependents



Revenue by Education

