

Comprehensive Workforce Analytics Dashboard

Total Employees

135K

Average Age

64.91

Average Salary

69.86K

Maximum Salary

160K

Customer Se...

Development

Finance

Human Reso...

Marketing

Production

Quality Man...

Research

>

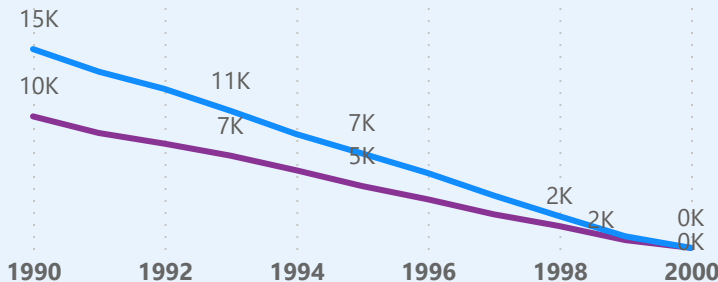
Employees Hire Each Year

Total Managers per Department

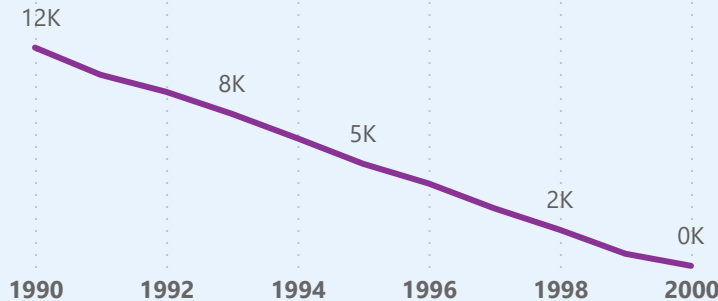
Average salary of each department

Gender

gender ● Female ● Male



Senior Workforce: Age 65+ Employee Count by Year



Research

13

Development

14

Human Resou...

14

Marketing

14

Production

14

Finance

15

Quality Mana...

19

Sales

19

Customer Serv...

22

Sales

91K

Marketing

90K

Finance

85K

Quality Mana...

82K

Research

81K

Customer Ser...

74K

Development

71K

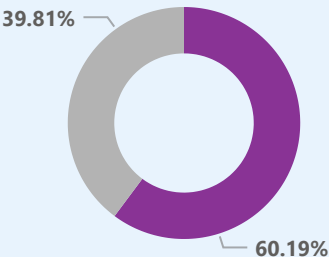
Human Reso...

68K

Production

63K

● Male ● Female



Departarment	Total Employees
Sales	52K
Research	21K
Quality Management	20K
Production	73K
Marketing	20K
Human Resources	18K
Finance	17K
Development	86K
Customer Service	24K
Total	332K