

Hospital Emergency Room



Dashboard



HOSPITAL EMERGENCY ROOM DASHBOARD

MONTHLY VIEW

Date

01-04-2023

30-10-2024

Month Name

Mar

No Of Patients

506



Avg Wait Time

35.9 Min



Patients Satisfaction Score

2.02



No Of Patients Referred

195



Menu

Monthly View

Consolidated View

Patient Details



Patient admission Status

Admission Status Patients %Of Total

Admitted 253 50.00%

Not Admitted 253 50.00%



% Of Patients Seen Within 30 Min



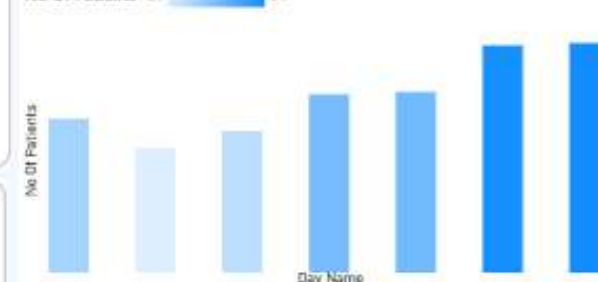
Waittime Status

Target Missed

Within Target

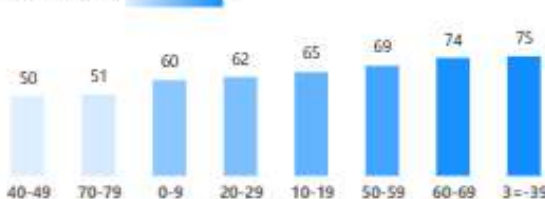
No Of Patients by Day Ab Hour

No Of Patients: 51 94

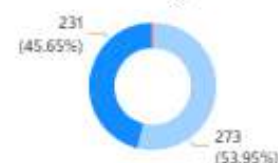


No Of Patients by Age Group

No Of Patients: 50 75



No Of Patients By Gender



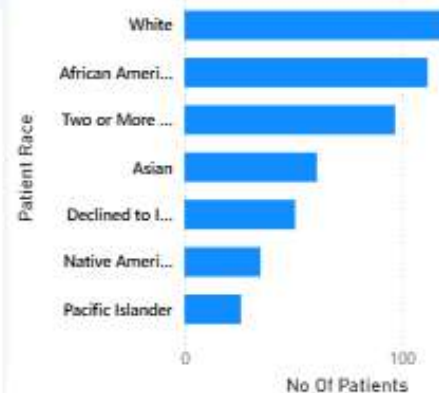
Patient Gender

Male

Female

Not Confir...

No Of Patients by Patient Race



No Of Patients by Department Referral



Hours Mon Tue Wed Thu Fri Sat Sun

23-24	2	5	3	6	7	6	11
21-22	5	2	4	7	3	8	8
19-20	4	5	5	7	7	11	5
17-18	7	5	6	7	8	11	7
15-16	8	6	5	4	2	8	11
13-14	3	1	5	6	10	7	5
11-12	8	10	7	5	7	7	5
09-10	7	3	5	9	6	6	12
07-08	9	4	5	7	7	8	7
05-06	4	4	6	7	3	9	9
03-04	2	3	2	4	7	8	8
00-02	4	3	5	4	7	4	6




HOSPITAL EMERGENCY ROOM DASHBOARD

CONSOLIDATED VIEW

01-04-2023

30-10-2024



No Of Patients
9216



Patient admission Status

Avg Wait Time
35.3 Min



Patients Satisfaction Score
2.09



No Of Patients Referred
3816



Menu

Monthly View

Consolidated View

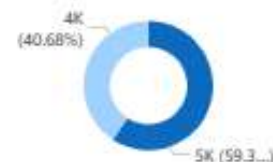
Patient Details



Admission Status	Patients	%Of Total
Not Admitted	4604	49.96%
Admitted	4612	50.04%



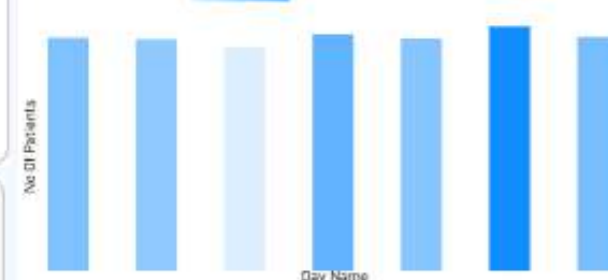
% Of Patients Seen Within 30 Min



Waittime Status
● Target Missed
● Within Target

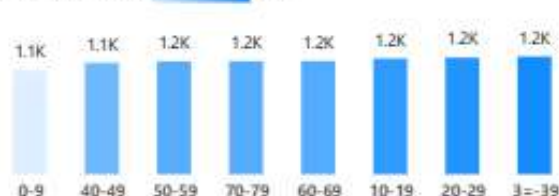
No Of Patients by Day Ab Hour

No Of Patients 1.26K 1.38K

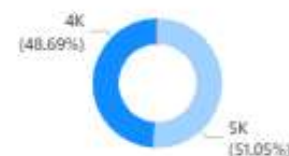


No Of Patients by Age Group

No Of Patients 1.06K 1.2K

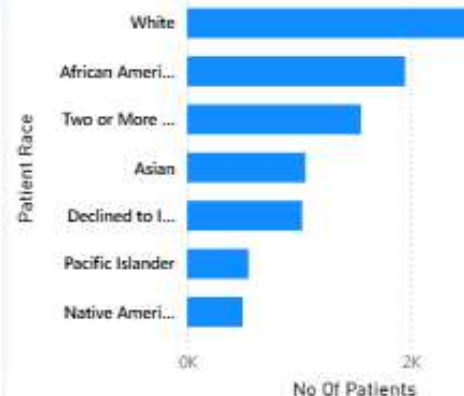


No Of Patients By Gender

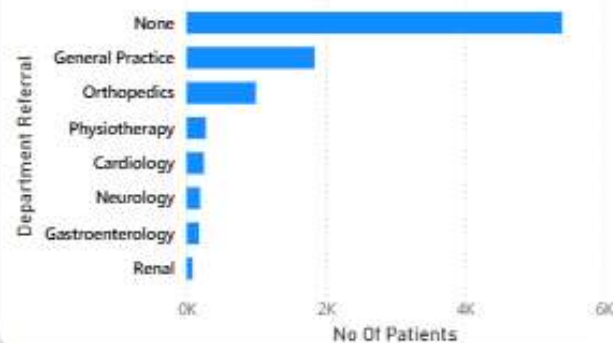


Patient Gender
● Male
● Female
● Not Confir...

No Of Patients by Patient Race



No Of Patients by Department Referral



Hours Mon Tue Wed Thu Fri Sat Sun

00-02	114	107	102	106	113	118	118
03-04	111	107	104	100	113	128	98
05-06	125	122	104	104	98	114	110
07-08	84	123	111	124	127	102	119
09-10	116	112	107	113	102	124	100
11-12	107	106	98	111	122	109	99
13-14	115	107	117	105	107	123	102
15-16	99	94	117	111	102	110	129
17-18	104	116	102	121	98	99	97
19-20	123	84	94	105	124	113	110
21-22	110	105	97	116	89	110	121
23-24	106	122	107	116	115	127	115



Menu

Monthly View

Consolidated
View

Patient Details

HOSPITAL EMERGENCY ROOM DASHBOARD

PATIENT DETAILS

01-04-2023

30-10-2024

Patient Id	Patient Name	Patient Gender	Patient Age	Year	Month	Day	Patient Race	Patient Wait time	Department Referral	Admission Status
807-47-2097	A Abarough	Female	7	2023	July	14	Two or More Races	51	None	Not Admitted
721-88-0520	A Adney	Female	56	2024	May	27	Pacific Islander	28	None	Not Admitted
399-73-4231	A Alejandro	Female	27	2023	July	25	White	12	Gastroenterology	Not Admitted
372-20-5389	A Aleksich	Female	5	2024	July	13	Asian	58	None	Not Admitted
355-73-0319	A Alstead	Female	58	2024	May	21	African American	17	None	Not Admitted
307-83-2857	A Backshaw	Female	18	2024	August	2	White	21	None	Not Admitted
475-34-5223	A Bagnal	Male	53	2024	July	12	Asian	20	None	Not Admitted
493-76-6065	A Batte	Female	27	2024	April	8	White	13	None	Not Admitted
710-59-7802	A Beakes	Female	27	2023	December	10	Pacific Islander	46	None	Not Admitted
495-29-7252	A Belt	Female	21	2023	September	9	African American	23	None	Not Admitted
180-73-9658	A Bewlay	Not Confirmed	25	2024	February	7	Two or More Races	59	None	Not Admitted
688-36-6207	A Biggadyke	Female	23	2023	May	5	Declined to Identify	30	None	Not Admitted
688-25-2615	A Birbeck	Male	44	2024	September	12	White	33	General Practice	Not Admitted
314-94-6078	A Boot	Male	14	2023	November	8	White	57	None	Not Admitted
580-44-0953	A Braizier	Female	62	2024	February	21	White	47	Physiotherapy	Not Admitted
134-23-9854	A Cabrara	Male	56	2023	November	9	African American	45	Physiotherapy	Not Admitted
820-83-9876	A Castelyn	Male	62	2024	March	10	White	33	General Practice	Not Admitted
899-89-5599	A Caulwell	Male	64	2023	August	25	Two or More Races	33	None	Not Admitted
201-34-2154	A Chill	Male	70	2024	March	15	Asian	37	None	Not Admitted
557-66-5745	A Christescu	Male	62	2023	August	20	Asian	48	None	Not Admitted
414-64-8497	A Clempton	Male	65	2023	September	2	Declined to Identify	40	None	Not Admitted
321-08-8842	A Climson	Female	4	2023	June	24	Pacific Islander	36	None	Not Admitted
608-66-3521	A Coldbathe	Female	29	2024	June	12	White	25	Orthopedics	Not Admitted
716-71-0779	A Collabine	Male	55	2024	April	20	African American	56	None	Not Admitted