

The background features a dark, textured surface with faint, light-colored circular patterns and numbers. These patterns resemble concentric circles and arcs, some with small arrows indicating a clockwise direction. Numbers like 140, 150, 160, 170, 180, 190, 200, 210, 220, 230, 240, 250, and 260 are scattered across the background, often following the curves of the circles.

SHIELD INSURANCE PROJECT

**Home
vview**

**General
view**

**Sales Mode
view**

**Age-group
view**

General View

Total Revenue

Total Customer

Total Revenue
mom chg%

**Total customer
mom chg%**

**Daily Revenue
Growth
mom chg%**

**Daily customer
Growth
mom chg%**

Age wise split customer and revenue

[illegible]

Age group

City

Sales mode

Policy id

Month

Clear all slicer

Switch between customer and revenue trends

Home Button

Sales Mode Analysis

Age_group Analysis

Line chart

Customer and revenue

Month

City wise split customer and revenue

[illegible]

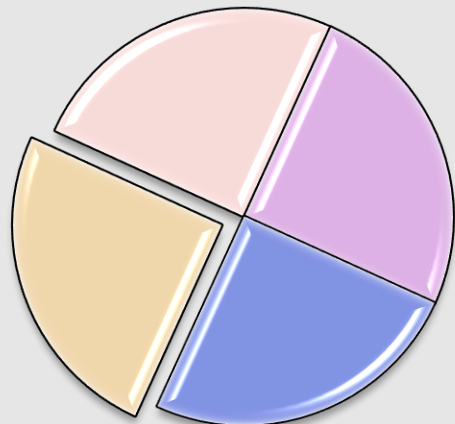
Customer and revenue segmentation with city & age group

[illegible]

Sales mode Analysis

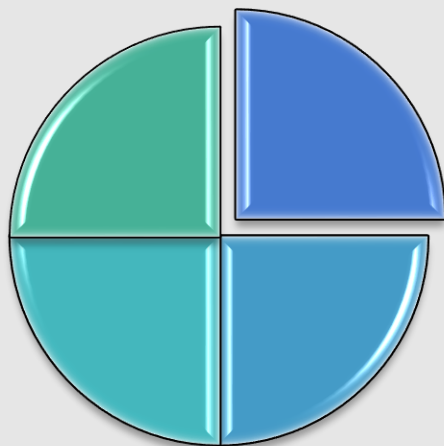
Revenue Split by sales mode

Legend:Sales mode



Customer Split by sales mode

Legend:Sales mode



Filters

Age group

City

Sales mode

Policy id

Month

Number of customer with Month and Sales mode

Legend:Sales mode

Line chart

Number of Customer



Month

Home
Button

General
view

Age
group
Analysis

Age-Group Analysis

Filters

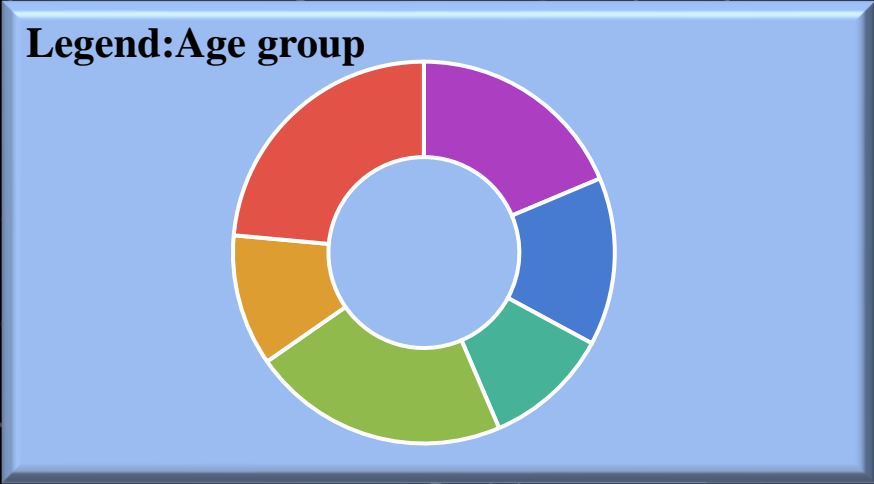
Age groupCitySales modePolicy idMonth

Home Button

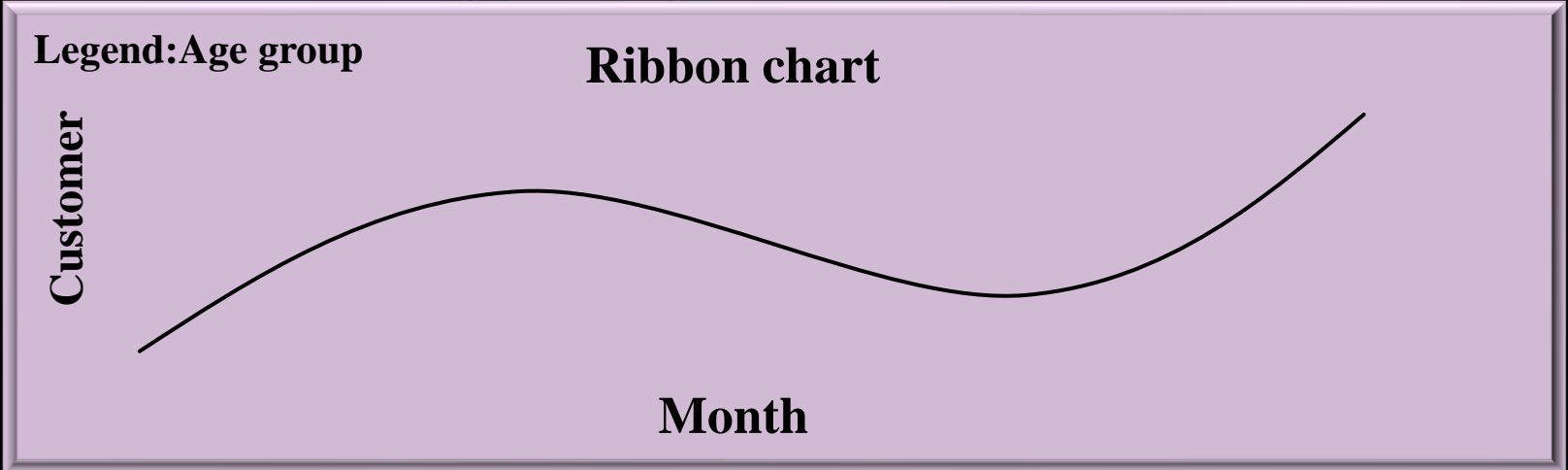
General view

Sales Mode Analysis

Expectedated Settlement by Age_group



Countated customer by month &Age group



Customer count by Age and Sales mode

Age group	Offline Agent	Offline Direct	Online App	Online website

Counted policies user by Age-group

Policy id	18-24	25-30	31-40	41-50	51-60	65+