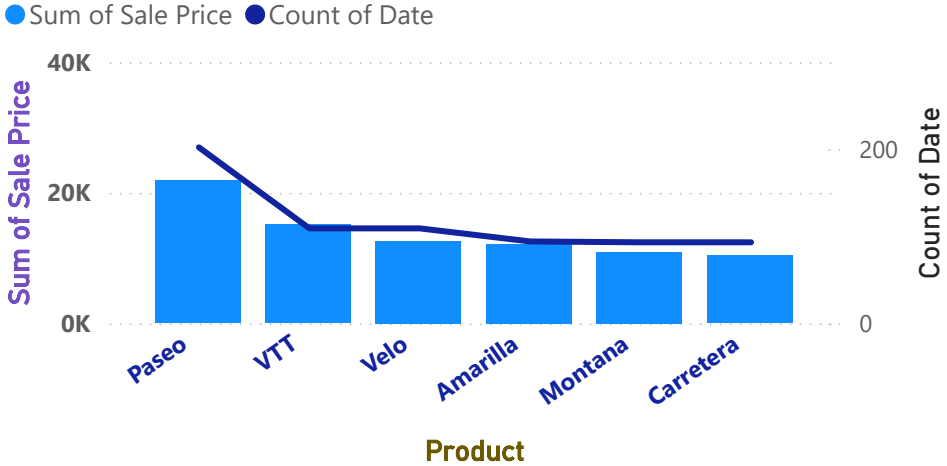


Dashboard

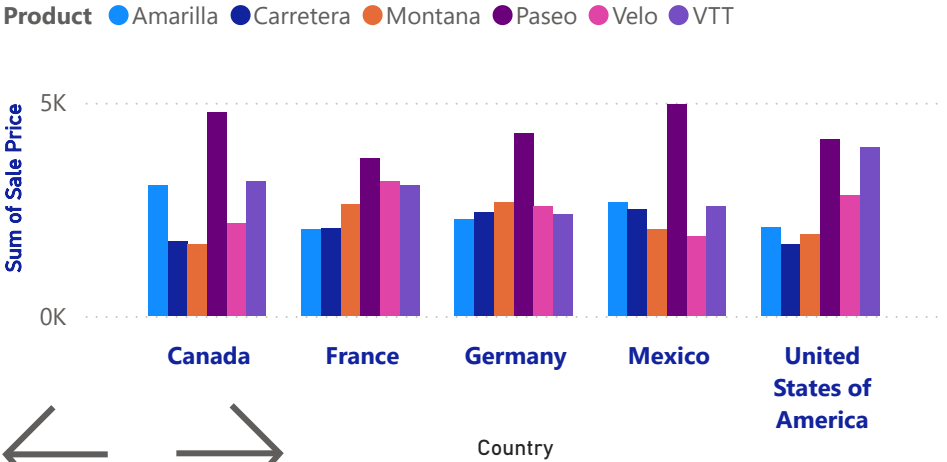
Sum of Sale Price and Count of Date by Product



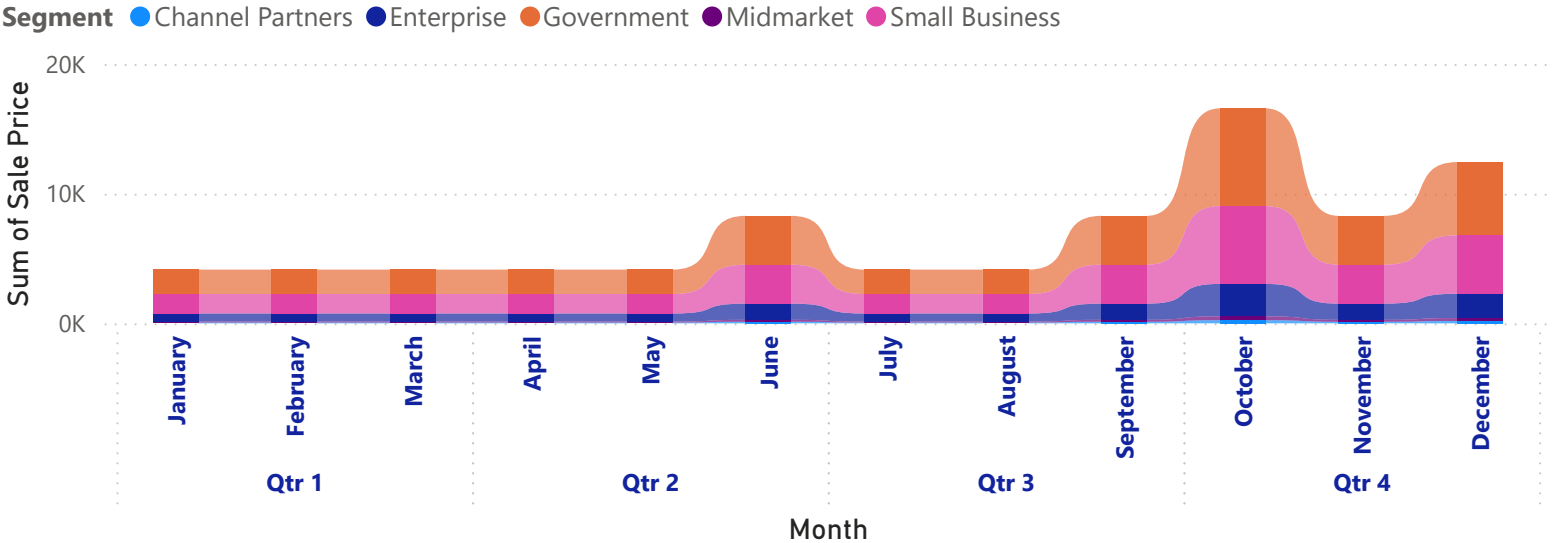
Sum of Sale Price by Product



Sum of Sale Price by Country and Product



Sum of Sale Price by Quarter, Month and Segment



Report Visualization

Total Sales Price

118.73M

Sum of Sales

Total Units Sold

1.13M

Sum of Units Sold

Profit Margin

19.53K

Sum of Profit Margin

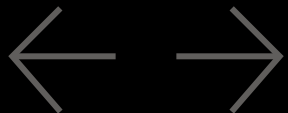


Table Visualization

Month	Sum of Sales
January	66,07,761.68
February	72,97,531.39
March	55,86,859.87
April	69,64,775.07
May	62,10,211.06
June	95,18,893.82
July	81,02,920.18
August	58,64,622.42
September	1,08,82,697.27
October	2,16,71,431.02
November	1,26,51,417.50
December	1,73,67,228.98
Total	11,87,26,350.26

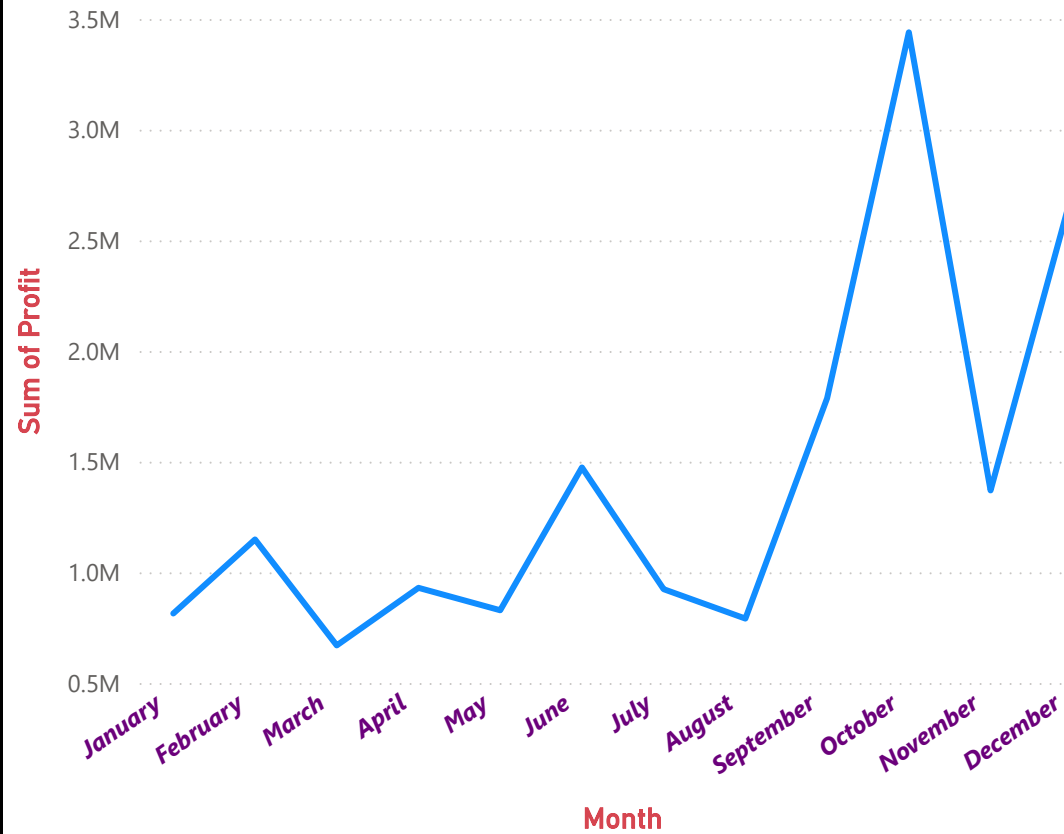
Country	Product	Sum of Units Sold	Sum of Gross Sales	Sum of Sale Price	Sum of Profit
Canada	Paseo	78,191.50	81,72,612.00	4780	12,65,017.99
France	Paseo	71,606.00	59,84,767.00	3691	8,38,748.56
United States of America	Paseo	69,466.50	74,66,239.00	4141	10,20,603.27
Mexico	Paseo	63,282.00	84,32,206.00	4963	9,28,651.39
Germany	Paseo	55,693.50	55,55,838.00	4277	7,44,416.74
Canada	VTT	41,248.50	51,26,513.00	3148	4,88,808.81
France	Velo	36,609.50	42,44,434.50	3143	7,07,930.24
France	VTT	35,774.50	40,02,763.50	3062	7,16,371.09
United States of America	Velo	35,761.00	47,73,671.00	2818	2,65,401.00
United States of America	Amarilla	35,469.50	31,27,531.50	2074	3,88,626.41
Total		11,25,806.00	12,79,31,598.50	82900	1,68,93,702.26

Product	Segment	Sum of Sales
Amarilla	Channel Partners	3,17,643.00
Amarilla	Enterprise	26,43,607.50
Amarilla	Government	99,42,899.11
Amarilla	Midmarket	2,48,685.45
Amarilla	Small Business	45,94,281.00
Carretera	Channel Partners	2,82,838.68
Carretera	Enterprise	32,03,708.13
Carretera	Government	60,80,944.08
Carretera	Midmarket	3,37,305.00
Carretera	Small Business	39,10,512.00
Montana	Channel Partners	2,61,844.56
Montana	Enterprise	26,14,843.75
Total		11,87,26,350.26

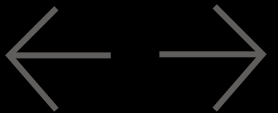
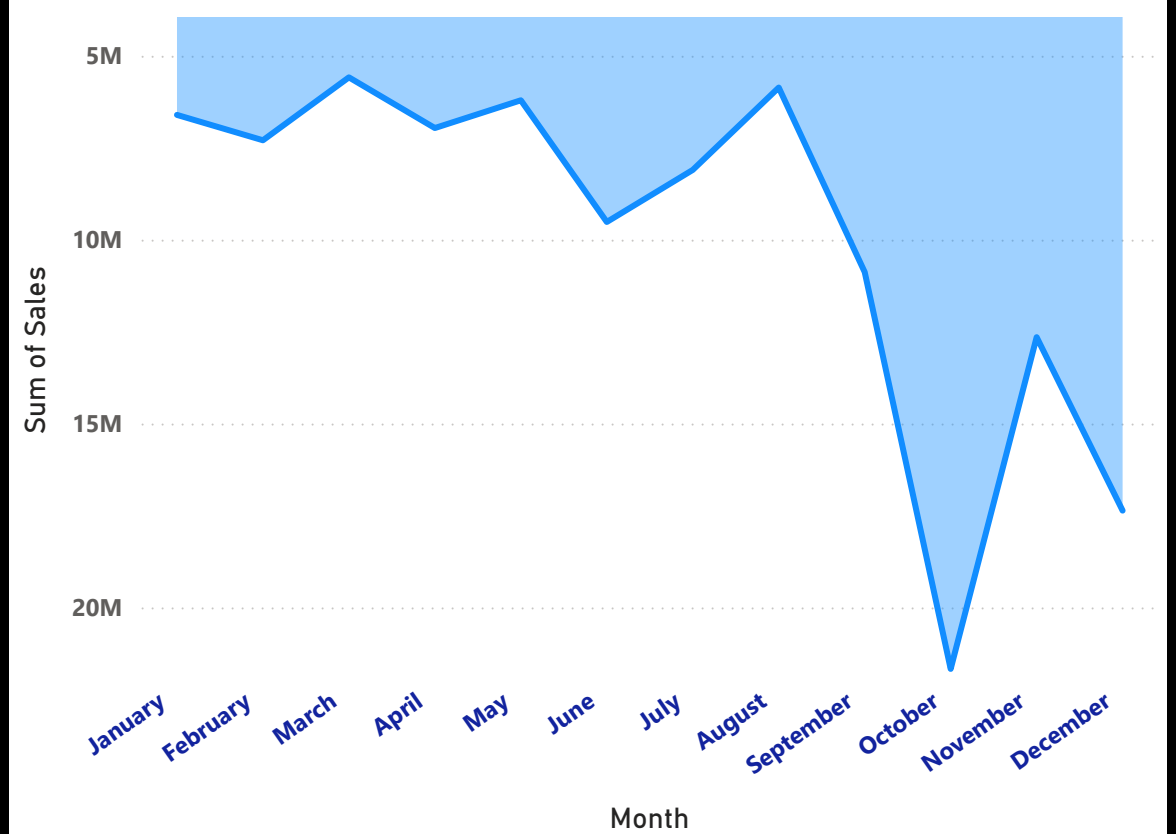


Line Charts

Sum of Profit by Month

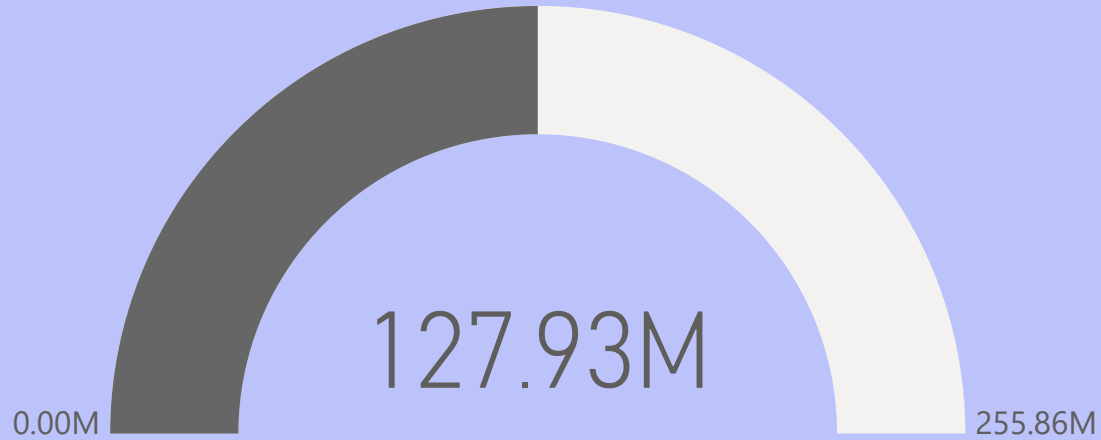


Sum of Sales by Month

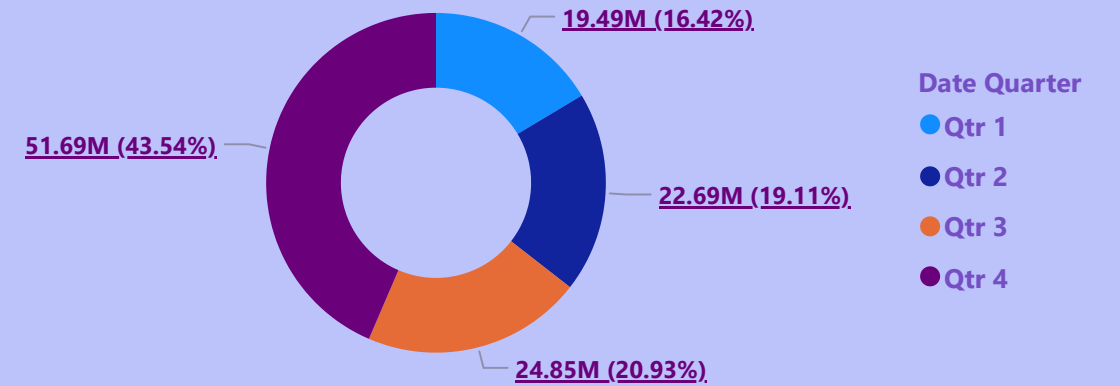


Circular

Sum of Gross Sales



Sum of Sales by Quarter



Sum of Sales by Segment

