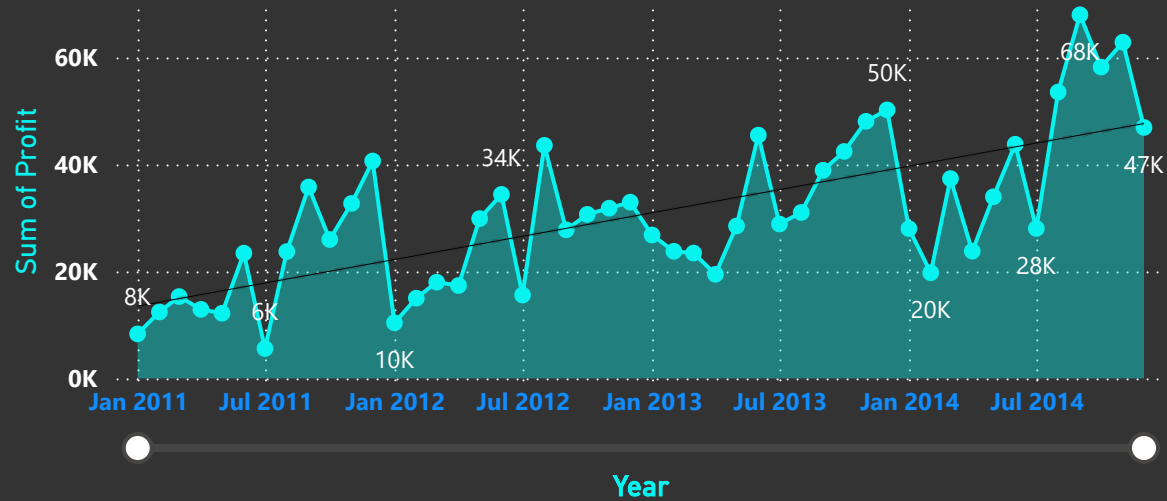




# Global Super Store Dash Board

Revenue Trending



Orders by Category



Monthly Revenue

0.50M

Monthly Orders

17134✓

Prev Month: (Blank) (+Infinity%)

Monthly Returns

26,802.88✓

Prev Month: 26,802.88 (+0%)

246.5

Average Sales Price

12.6M

Total Sales

246.5

Average Sales Price

1.5M

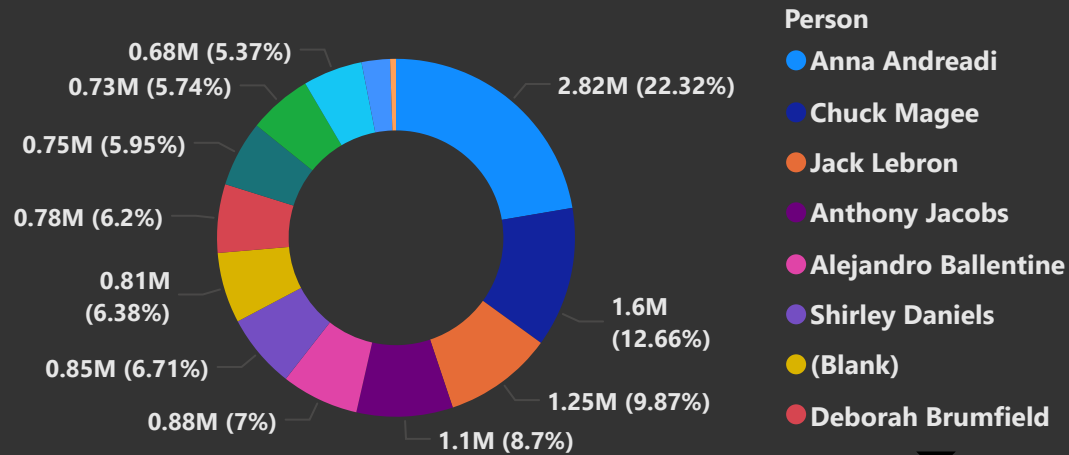
Sum of Profit

State	Segment	Sum of Sales	Sum of Profit
Zürich	Consumer	10,305.30	3,198.60
Zürich	Corporate	62.40	8.10
Zürich	Home Office	1,340.04	186.78
Zulia	Consumer	1,915.96	-345.96
Zulia	Corporate	473.81	-72.51
Zulia	Home Office	1,819.16	-575.68
Zinder	Consumer	130.89	50.52
Zinder	Corporate	231.84	71.76
Žilina	Consumer	60.12	18.84
Ziguinchor	Consumer	308.52	27.72
Ziguinchor	Corporate	308.91	104.64
Zhytomyr	Consumer	1,399.26	424.14
Zhytomyr	Corporate	3,164.58	634.38
Zhejiang	Consumer	10,260.06	2,360.70
Zhejiang	Corporate	8,987.35	1,235.62
Total		1,26,42,501.91	14,67,457.29

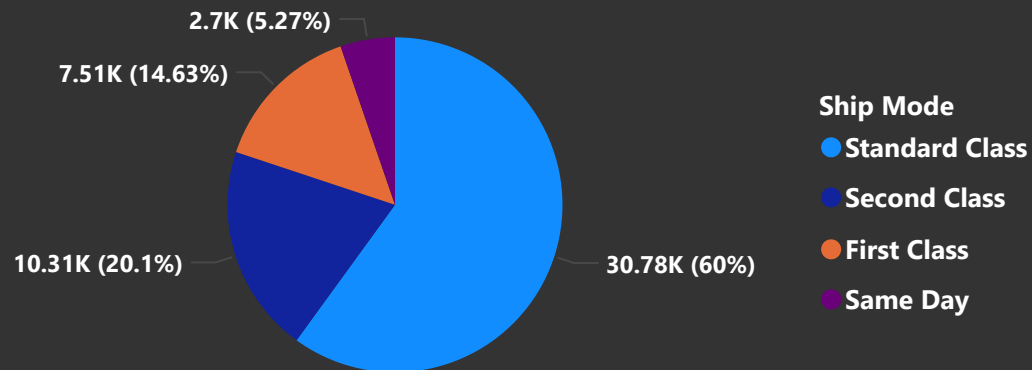


# Global Sales and Shipping Dashboard

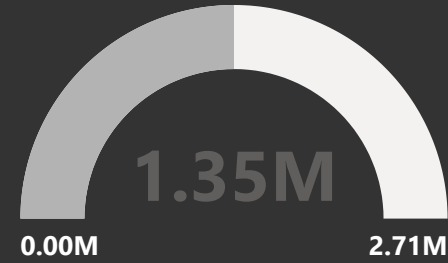
## Sum of Sales by Person



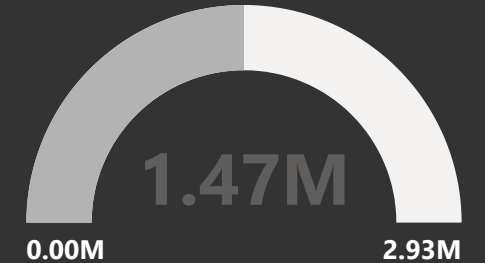
## Count of Order ID by Ship Mode



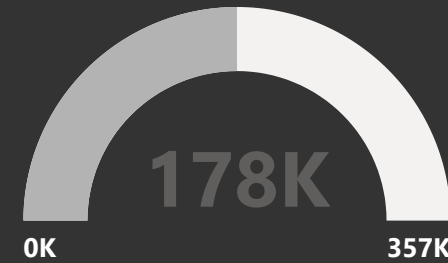
## Monthly Orders vs Targets



## Monthly Orders vs Targets



## Monthly Orders vs Targets



## Monthly Orders vs Targets



## Sum of Sales by Category and Region

Region

- Africa
- Canada
- Caribbean
- Central
- Central Asia
- East
- EMEA
- North

Sum of Sales

Technology

Furniture

Office Supplies

Category





Region



Africa

Caribbean

Central Asia

EMEA

North Asia

South

West

Canada

Central

East

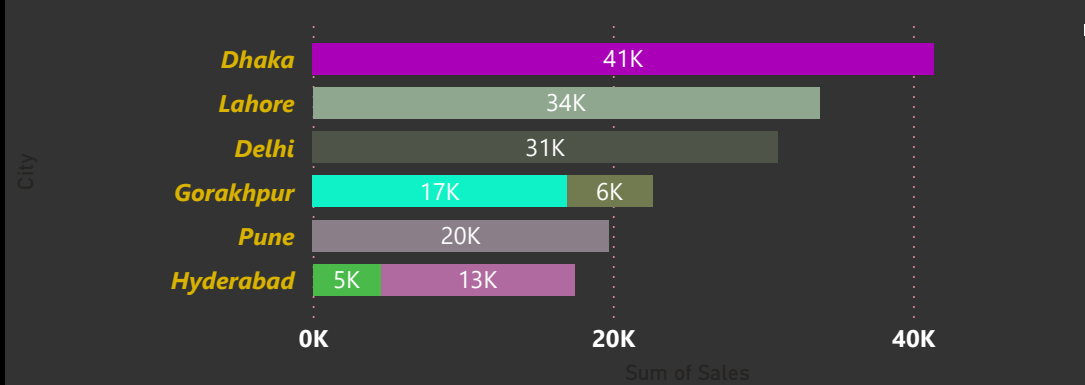
North

Oceania

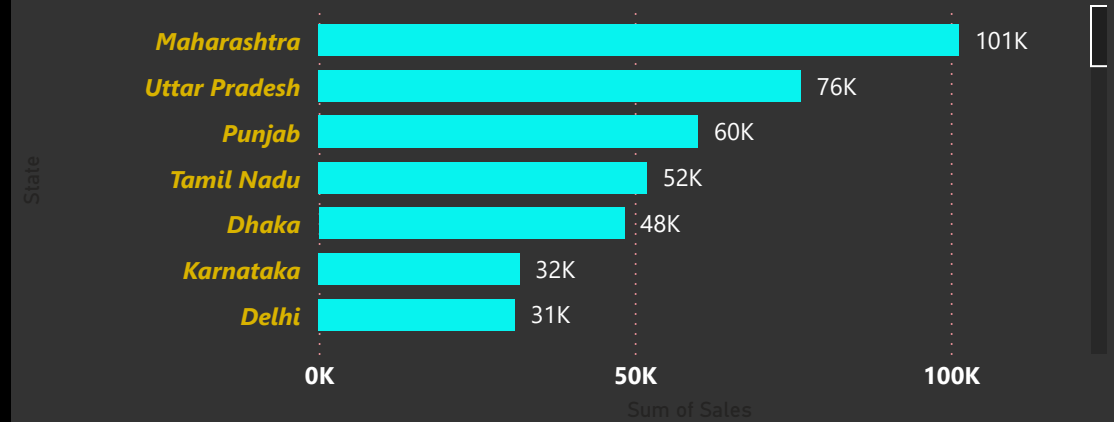
Southeast Asia

### Sum of Sales by City and State

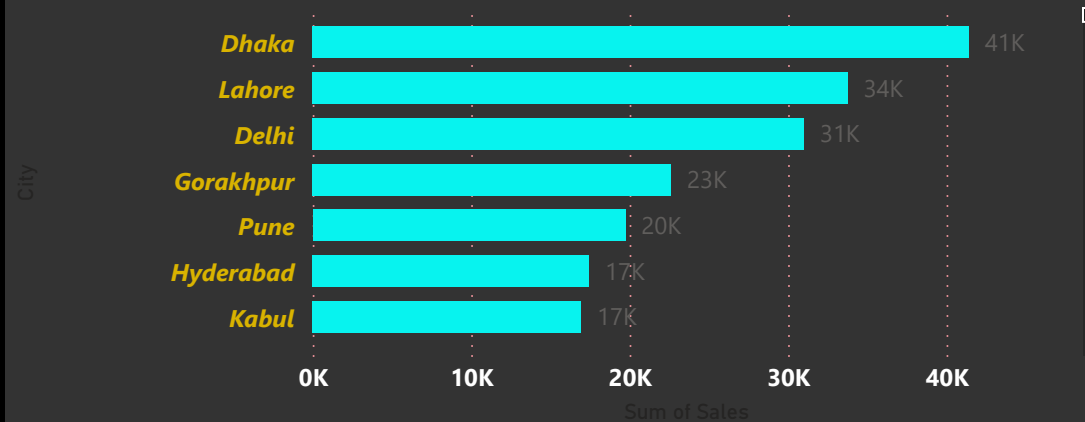
State ● Andhra Pra... ● Assam ● Baluchistan ● Bihar ● Central ● Chandigarh ● Chhattisgarh



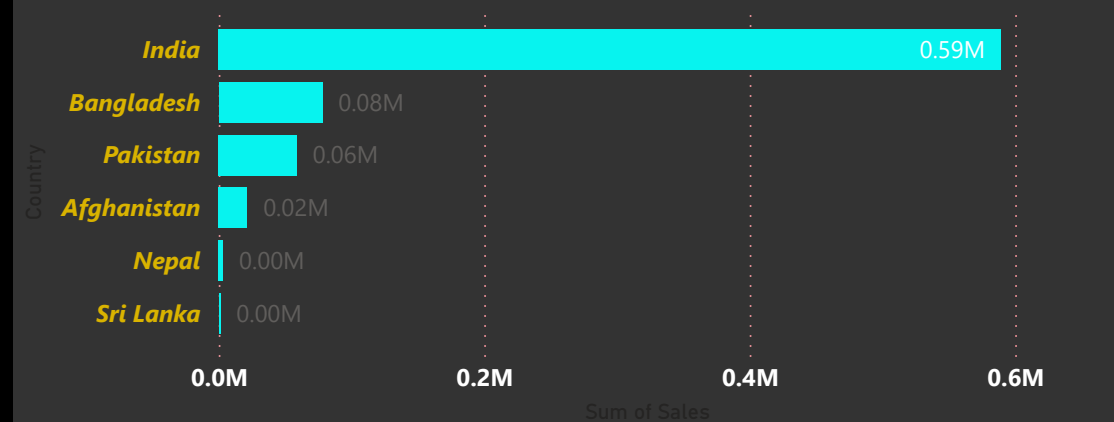
### Sum of Sales by State



### Sum of Sales by City



### Sum of Sales by Country





Region						
Africa	Caribbean	Central Asia	EMEA	North Asia	South	West
Canada	Central	East	North	Oceania	Southeast Asia	

