

Credit Card Transaction

55M

Total of Revenue

45M

Total Trans Amt

7.84M

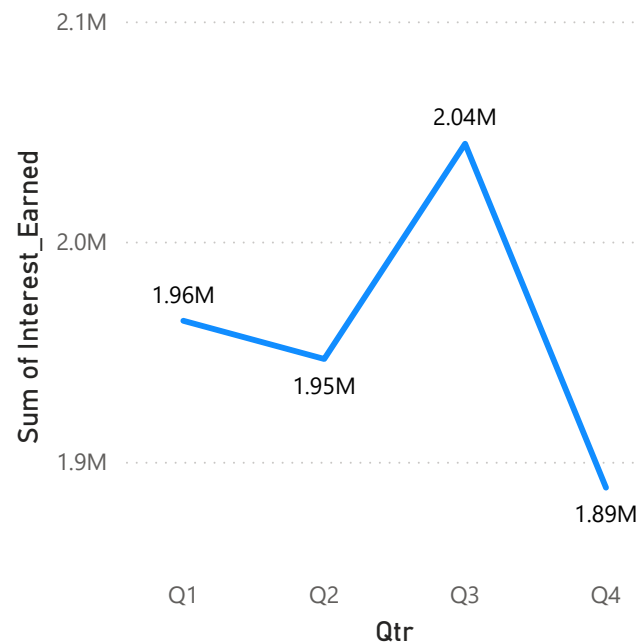
Total Interest Earned

Card_Category	Sum of Revenue	Sum of Total_Trans_Amt	Sum of Interest_Earned
Blue	46139398	36957875	64,95,887.74
Gold	2454072	2024078	3,73,784.16
Platinum	1135608	953314	1,61,629.05
Silver	5586332	4586746	8,12,081.28

Week_Start_Date

- ☐ 01 January 2023
- ☐ 08 January 2023
- ☐ 15 January 2023
- ☐ 22 January 2023
- ☐ 29 January 2023
- ☐ 05 February 2023
- ☐ 12 February 2023
- ☐ 19 February 2023
- ☐ 26 February 2023
- ☐ 05 March 2023
- ☐ 12 March 2023
- ☐ 19 March 2023

Sum of Interest_Earned by Qtr



Sum of Revenue by Qtr



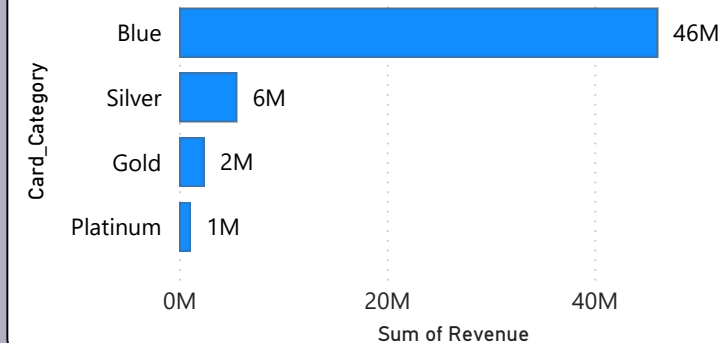
Sum of Revenue by Gender



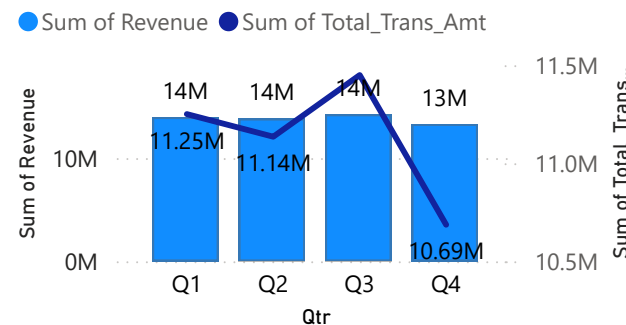
Sum of Revenue by Income_group



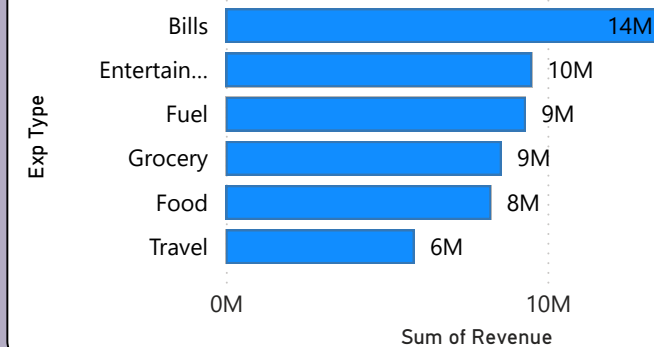
Revenue by Card_Category



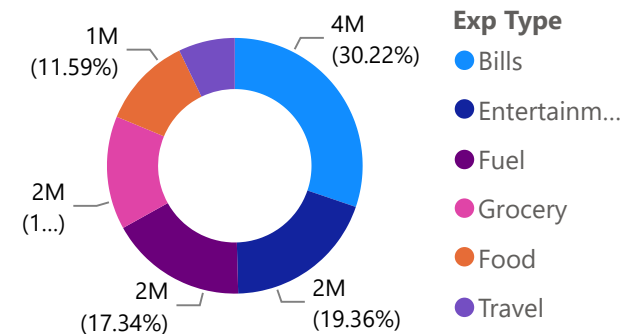
Sum of Revenue and Sum of Total_Trans_Amt by Qtr



Sum of Revenue by Exp Type



Sum of Total_Revolving_Bal by Exp Type



Sum of Revenue by Use Chip

