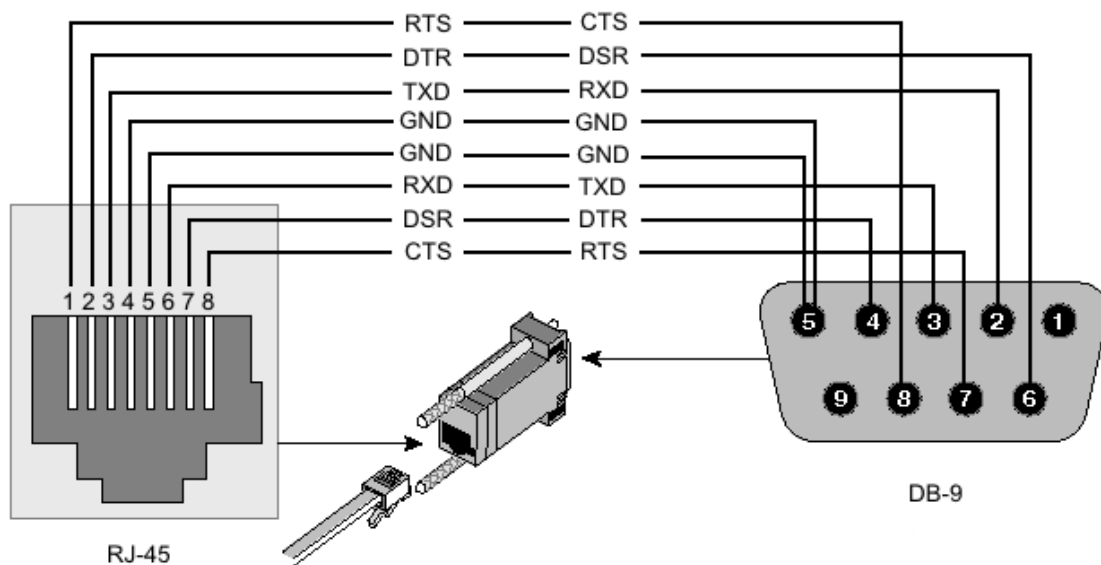










RJ45 Type Serial Port MikroTik

This type of port is used on RouterBOARD 2011, 3011, 4011, CCR1072, CCR1036 r2 and CRS series devices, sometimes called "Cisco style" serial port.



Signal	Console Port (DTE) RJ-45	Wire Colors	Adapter DB-9 Pin	Signal
RTS	1	White/Orange 	8	CTS
DTR	2	Orange 	6	DSR
TxD	3	White/Green 	2	RxD
Ground	4	Blue 	5	Ground
Ground	5	White/Blue 	5	Ground
RxD	6	Green 	3	TxD
DSR	7	White/Brown 	4	DTR
CTS	8	Brown 	7	RTS

Terminal configuration:

115200 bps

Data bits 8

Stop bits 1

Parity none

Flow control none