

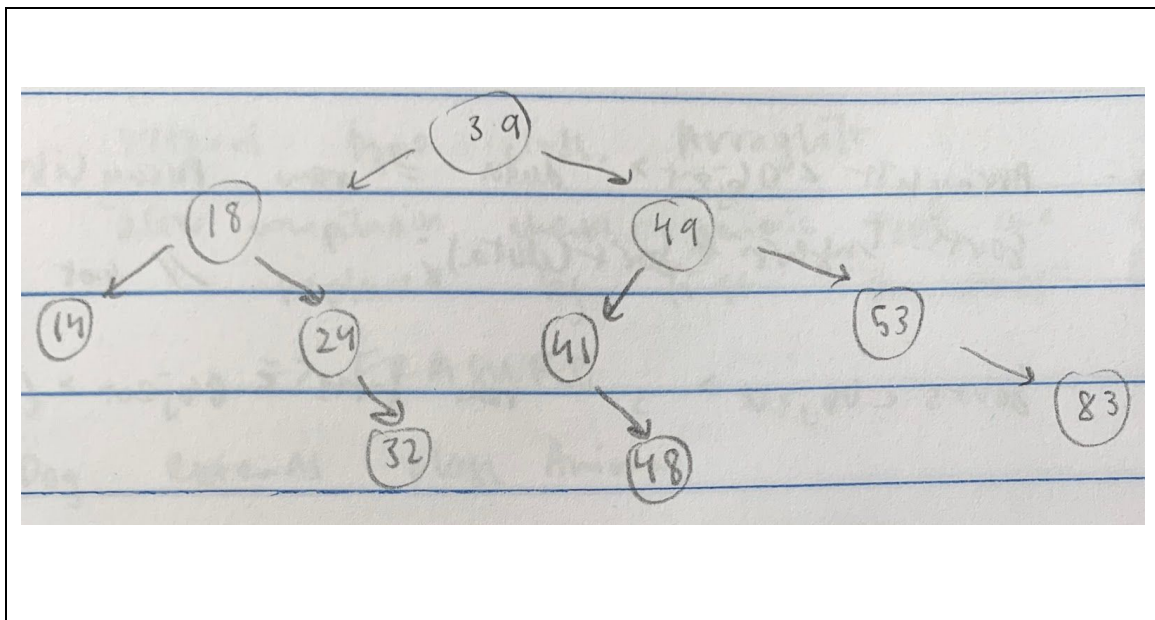
PA 6 Part 1: BST Worksheet

DSC 30 Winter 2021 - Marina Langlois

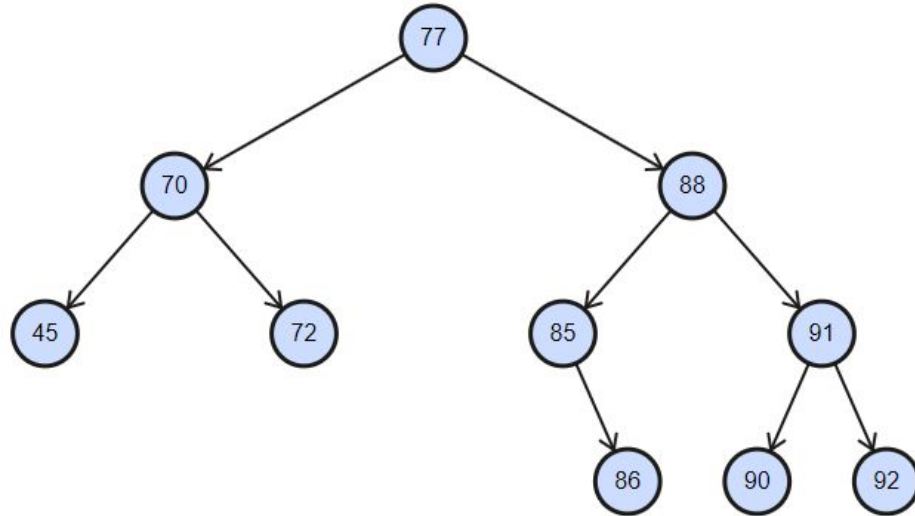
Name	Diane Li
PID	A15773774

1. Insert the following integers in the order presented to an empty BST and draw the BST after these insertions in the box below. You don't need to show each step.

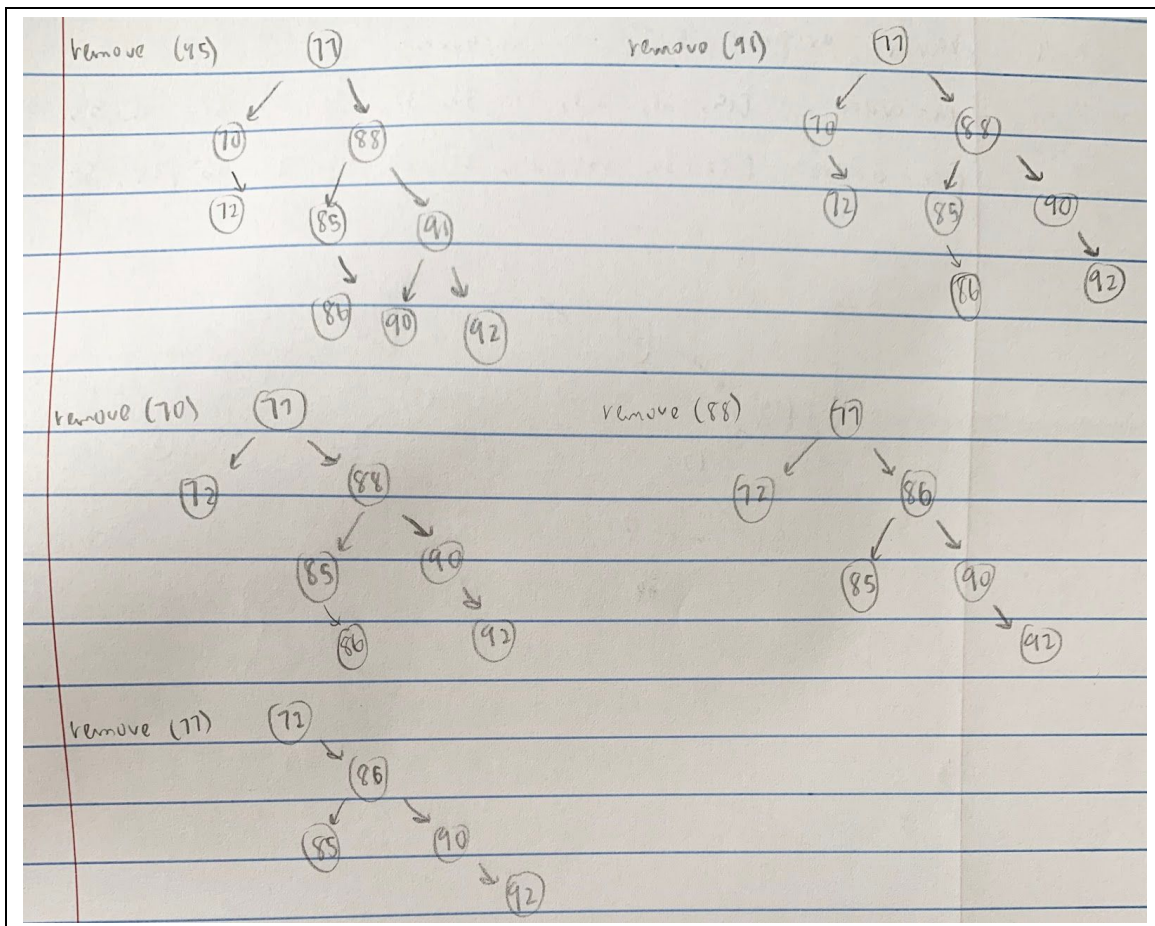
[39, 49, 18, 53, 83, 24, 14, 41, 32, 48]



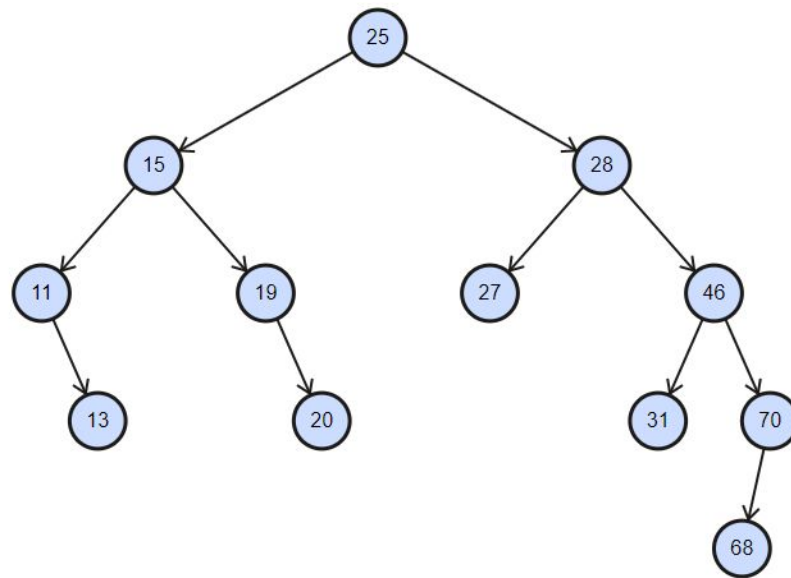
2. Remove the following integers in the order presented from the given BST and show each step of removal by drawing the BSTs after each step of removal in the box below (i.e. 5 trees in total). When removing a node with 2 children, you must replace it with its **in-order predecessor** to get credits.



Elements to remove: [45, 91, 70, 88, 77]



3. Write down the in-order, pre-order, and post-order traversal output of the following BST.



In-order	[11, 13, 15, 19, 20, 25, 27, 28, 31, 46, 68, 70]
Pre-order	[25, 15, 11, 13, 19, 20, 28, 27, 46, 31, 70, 68]
Post-order	[13, 11, 20, 19, 15, 27, 31, 68, 70, 46, 28, 25]

4. **(Extra Credit)** Recreate the original BST using the following traversal results.

In-order	[15, 21, 24, 27, 30, 32, 36, 37, 38, 41, 55, 57]
Pre-order	[32, 30, 15, 24, 21, 27, 41, 37, 36, 38, 55, 57]

