

#Ruby on Rails documentation ✨ 📊 ✅ ▲

- Ruby on Rails documentation ✨ 📊 ✅ ▲
- This is an H1
  - This is an H2 - This is an H6
- hash mark
  - Components
- Design 📌 📖 🔴 ▲ ◆
- MathJax
- Graph

npm

# This is an H1

---

HEADERS Es importante que al poners headers se ponga un espacio despues de #

This is an H2

# This is an H1

---

## This is an H2

This is an H6

1. Bird
2. McHale
3. Parish

Text ---- Text

This is **bold** and this is *italic*.

This is ***bold and italic***.

This is a normal paragraph:

```
This is a code block.
```

Here is an example of AppleScript:

```
tell application "Foo"  
    beep  
end tell
```

© 2004 Foo Corporation

A simple text

**NOTE:** The note content

---

## NOTE

It works with almost all markdown flavours (the below blank line matters).

---

\*literal asterisks\*

\ backslash ` backtick

- asterisk \_ underscore {} curly braces [] square brackets () parentheses

## hash mark

---

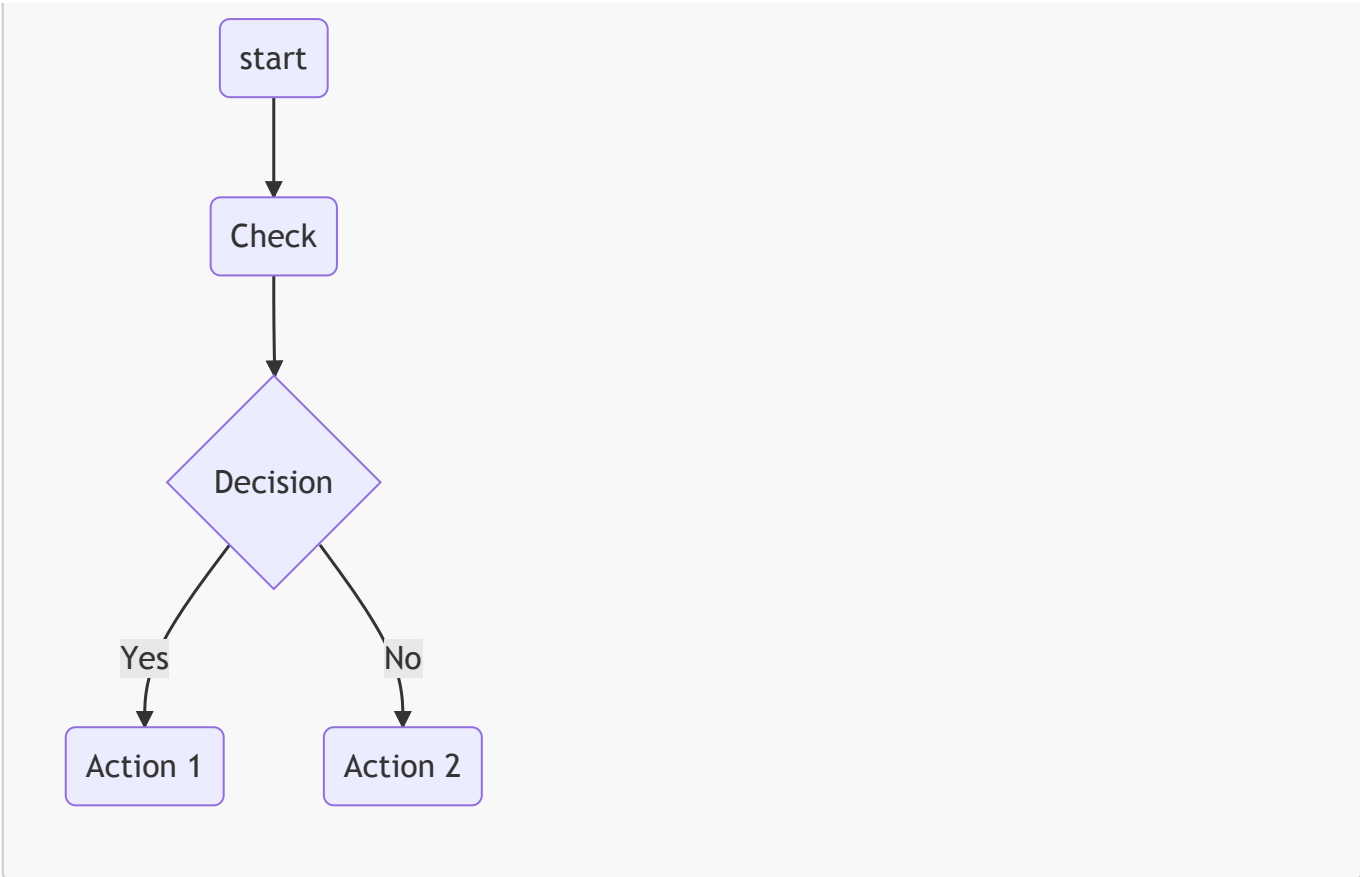
- plus sign
- minus sign (hyphen) . dot ! exclamation mark

some *blue* text. some *red* text.

##Components

- Item1 **here**
- Item2 *here*

#Design📌📖🔴🔵🔶

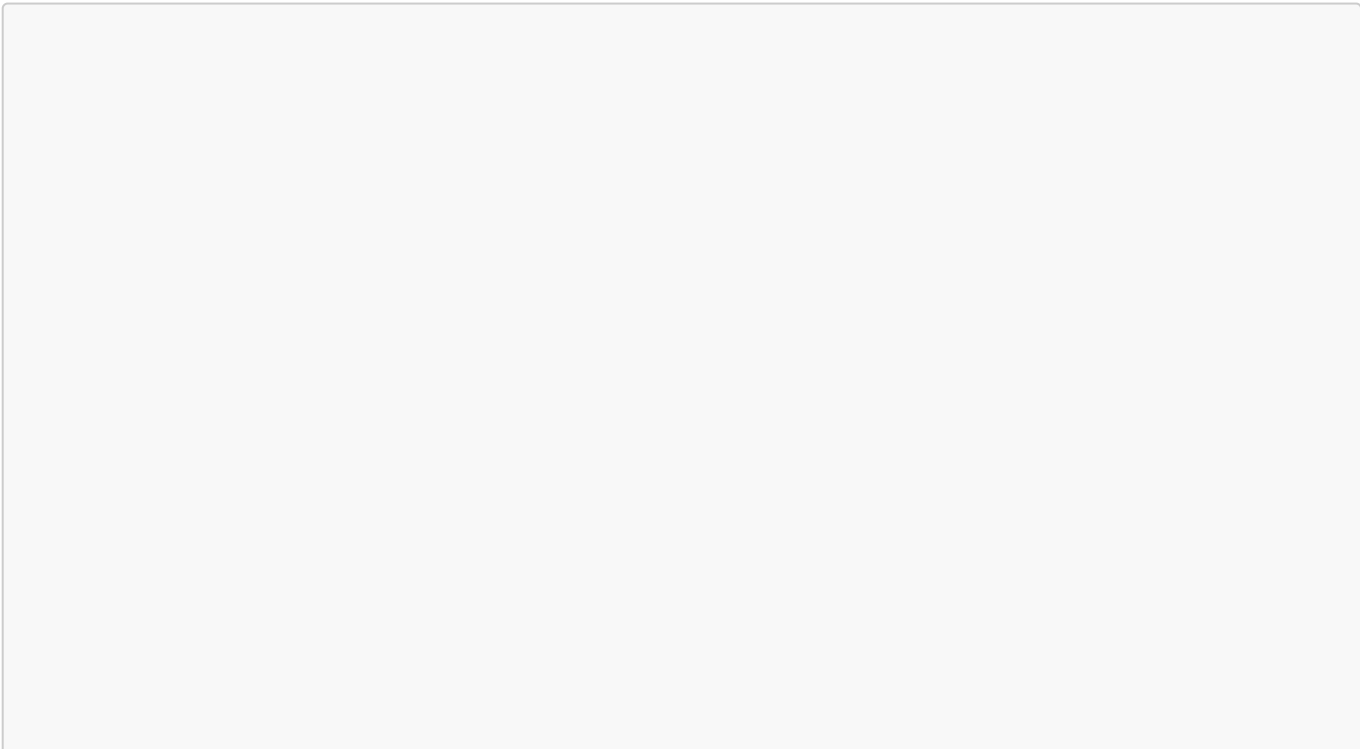


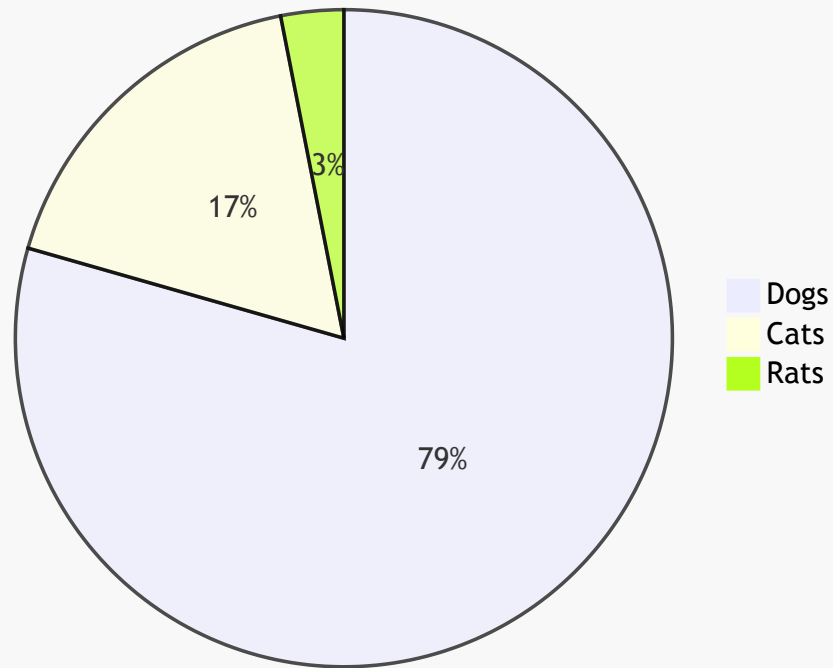
Class diagram



# Syntax error in graph

mermaid version 8.11.0





#MathJax  $\lambda = \frac{v}{f}$

$\frac{n!}{k!(n-k)!} = \binom{n}{k}$   $a^2 + b^2 = c^2$

#Graph

```
MCU-> Sensor: Start
MCU->Sensor: Slave address
Sensor -->MCU: Ack
```

```
MCU-> Sensor: Start
MCU->Sensor: Slave address
Sensor -->MCU: Ack
```