

OVER VIEW OF RAPIDO

Clear all slicers

Apply all slicers

OVERVIEW

DRIVER 'S DETAILS

DRIVER'S PERFORMANCE

TRAFFIOC IMPACT

CANCELLATION ANALYSIS

PAYMENT & PAYMENT
METHOD

TIME ANALYSIS

VEHICAL TYPE

- ☐ Bike
- ☐ Electric
- ☐ Hatchback
- ☐ Sedan
- ☐ SUV

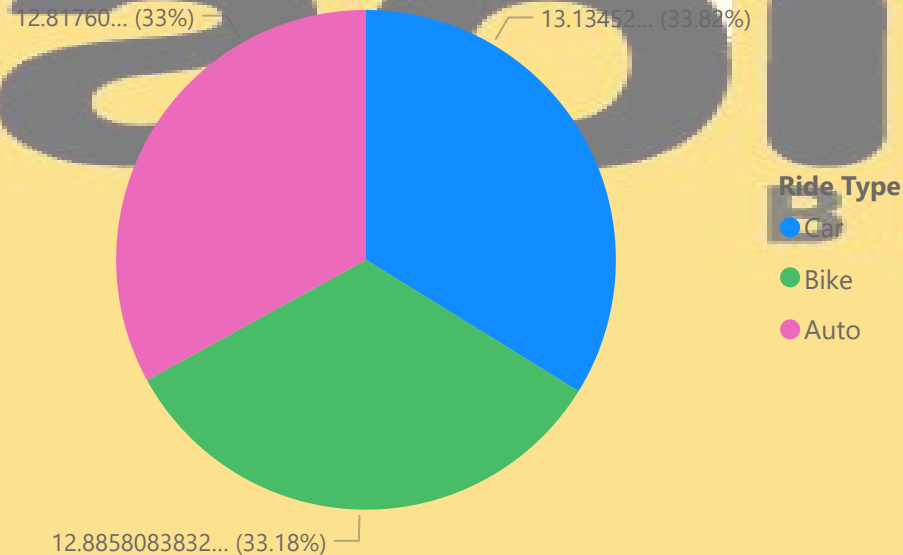
RIDE TYPE

- ☐ Auto
- ☐ Bike
- ☐ Car

RIDE STATUS

- ☐ Cancelled
- ☐ Completed
- ☐ No-show

Overall Distance covered (km) by Ride Type



TOTAL
REVENUE

1.62M

TOTAL RIDES

2000

AVGERAGE
RATING

4.00

OVERALL
DISTANCE
COVERED

12.95

RIDER'S & CUSTOMER'S DETAILS

Apply all
slicers

Clear all
slicers

OVERVIEW

DRIVER 'S DETAILS

DRIVER'S PERFORMANCE

TRAFFIOC IMPACT

CANCELLATION
ANALYSIS

PAYMENT & PAYMENT
METHOD

TIME ANALYSIS

RIDERS CUSTOM DETAILS

Driver ID	Customer ID	Pickup Location	Drop Location	Distance (km)	Estimated Fare	Cancellation Reason
DRV103	CUST3769	Mumbai	Hyderabad	2.22	871	Customer No-show
DRV107	CUST1015	Chennai	Ahmedabad	2.28	1249	Customer No-show
DRV107	CUST5000	Pune	Kolkata	8.48	465	Customer No-show
DRV109	CUST2033	Kolkata	Pune	15.75	408	Customer No-show
DRV109	CUST4190	Ahmedabad	Hyderabad	20.13	606	Customer No-show
DRV111	CUST8141	Hyderabad	Kolkata	9.44	551	Customer No-show
DRV111	CUST2444	Hyderabad	Mumbai	11.01	559	Customer No-show
DRV118	CUST3680	Mumbai	Hyderabad	11.50	792	Customer No-show
DRV122	CUST6286	Hyderabad	Pune	24.62	1329	Customer No-show
DRV124	CUST4999	Bangalore	Kolkata	12.80	844	Customer No-show
DRV126	CUST4487	Ahmedabad	Chennai	9.05	1044	Customer No-show
DRV126	CUST6272	Chennai	Mumbai	19.46	173	Customer No-show
DRV128	CUST3516	Ahmedabad	Kolkata	1.64	1106	Customer No-show
DRV130	CUST9422	Pune	Mumbai	17.86	316	Customer No-show
DRV132	CUST9483	Mumbai	Delhi	9.44	575	Customer No-show
DRV141	CUST7565	Chennai	Delhi	2.12	1480	Customer No-show
DRV144	CUST4993	Hyderabad	Delhi	5.67	428	Customer No-show
DRV148	CUST9581	Kolkata	Mumbai	8.35	1434	Customer No-show
DRV148	CUST4489	Chennai	Bangalore	24.74	1453	Customer No-show

Canceled By

- ☐ Customer
- ☐ Driver
- ☐ No Cancellation Occured

Cancellation Reason

- ☐ Customer No-show
- ☐ Driver Unavailable
- ☐ High Surge Pricing
- ☐ No Cancalation Occured
- ☐ Traffic Delay

4.00

Average of Driver Rating

RIDE TYPE

- ☐ Auto
- ☐ Bike
- ☐ Car

12.95

Average of Distance (km)

DRIVER'S PERFORMANCE

Apply all...

Clear all...

OVERVIEW

DRIVER'S DETAILS

DRIVER'S PERFORMANCE

TRAFFIOC IMPACT

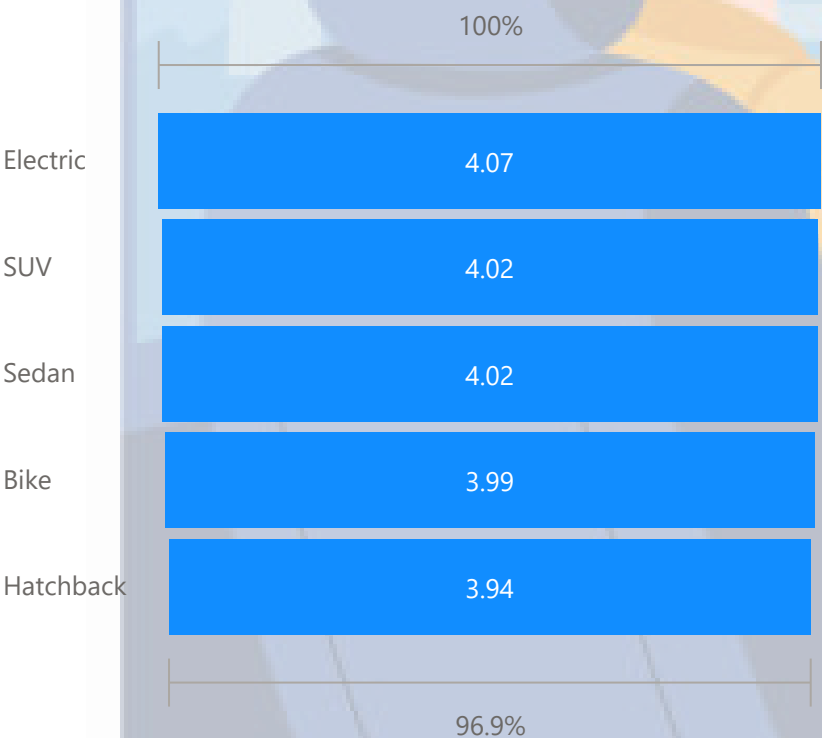
CANCELLATION ANALYSIS

PAYMENT & PAYMENT
METHOD

TIME ANALYSIS

DRIVER'S RATING by Vehicle

Average of Driver Rating by Vehicle Type



4.00

Average of Driver Rating

12.95

Average of Distance (km)

DRIVER'S RATING BY PERFORMANCE

Driver ID	Average of Customer Rating	Average of Driver Rating
DRV100	0.00	3.78
DRV101	1.57	4.17
DRV103	0.00	3.97
DRV104	2.43	3.73
DRV106	0.53	3.40
DRV107	0.53	4.07
DRV108	0.00	3.28
DRV109	1.23	3.67
DRV110	2.10	3.83
DRV111	0.68	3.98
DRV112	1.49	3.85
DRV113	1.27	3.93
DRV114	0.00	4.05
DRV115	2.27	4.10
DRV116	0.00	3.63
DRV117	0.00	3.60
DRV118	0.00	4.30
DRV119	0.43	3.73
Total	1.03	4.00

TRAFFIC IMPACT

Apply all slicers

Clear all slicers

OVERVIEW

DRIVER 'S DETAILS

DRIVER'S PERFORMANCE

TRAFFIOC IMPACT

CANCELLATION ANALYSIS

PAYMENT & PAYMENT
METHOD

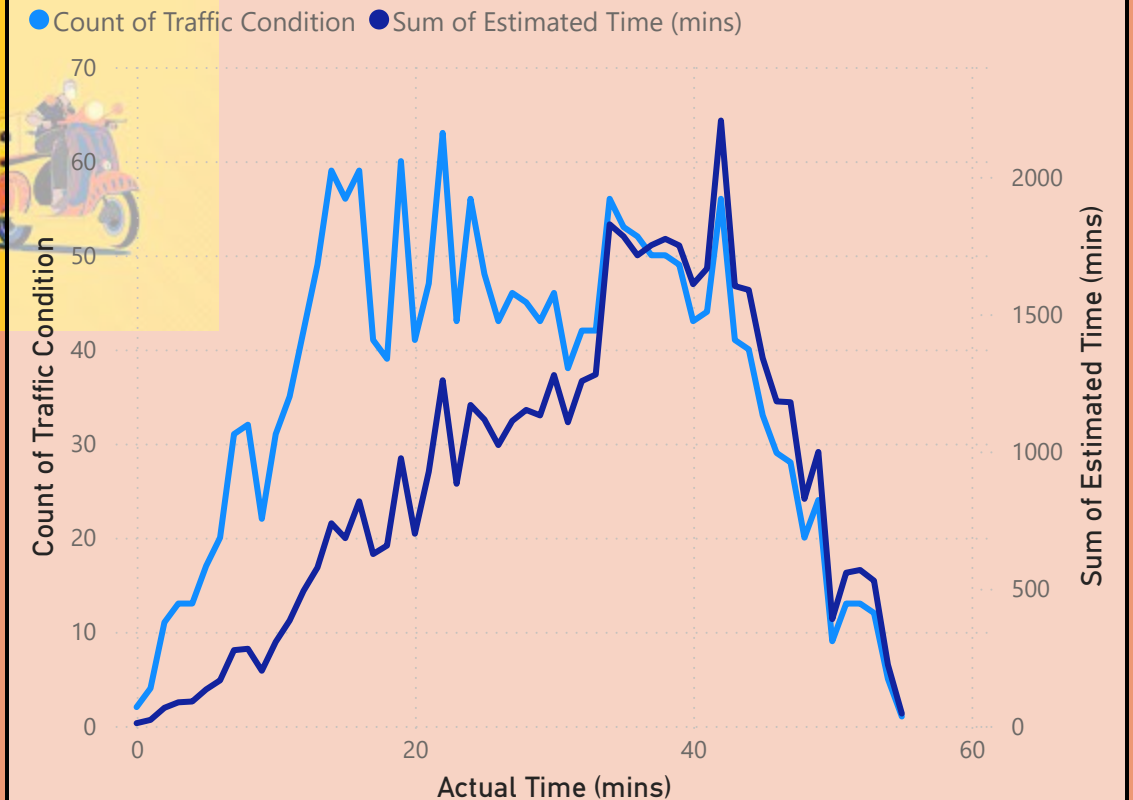
TIME ANALYSIS

ACTUAL & ESTIMATED TIME GAP

Driver ID	Ride ID	Vehicle Type	Actual Time (mins)	Estimated Time (mins)	TIME GAP
DRV100	88f9baaa	Bike	41	42	-1
DRV100	af254935	Bike	21	21	0
DRV100	d0b20942	Hatchback	37	36	1
DRV100	d0ef9559	Bike	34	27	7
DRV101	cb53203e	Bike	28	18	10
DRV101	cd89e193	Electric	20	24	-4
DRV101	ee00de86	Sedan	31	36	-5
DRV103	31e80c1c	Bike	13	9	4
DRV103	8b3d3fb2	Electric	29	19	10
DRV103	dc7f221a	Sedan	40	41	-1
DRV104	4ba80c5b	Hatchback	22	18	4
DRV104	6517a5c9	Electric	35	27	8
DRV104	f1b12437	Bike	43	45	-2
DRV106	1b76aedd	Bike	29	27	2
DRV106	6b48efec	Bike	23	26	-3
DRV106	8c0876c8	Bike	36	27	9
DRV107	5404e653	Sedan	22	18	4
DRV107	5b577f1d	Bike	6	9	-3
DRV107	e8e42199	Bike	26	16	10
DRV108	14d1234d	Bike	44	36	8

TRAFFIC IMPACT ON RIDE DURATION

Count of Traffic Condition and Sum of Estimated Time (mins) by Actual Time (mins)



CANCELLATION ANALYSIS

Apply all slicers

Clear all slicers

OVERVIEW

DRIVER 'S DETAILS

DRIVER'S PERFORMANCE

TRAFFIOC IMPACT

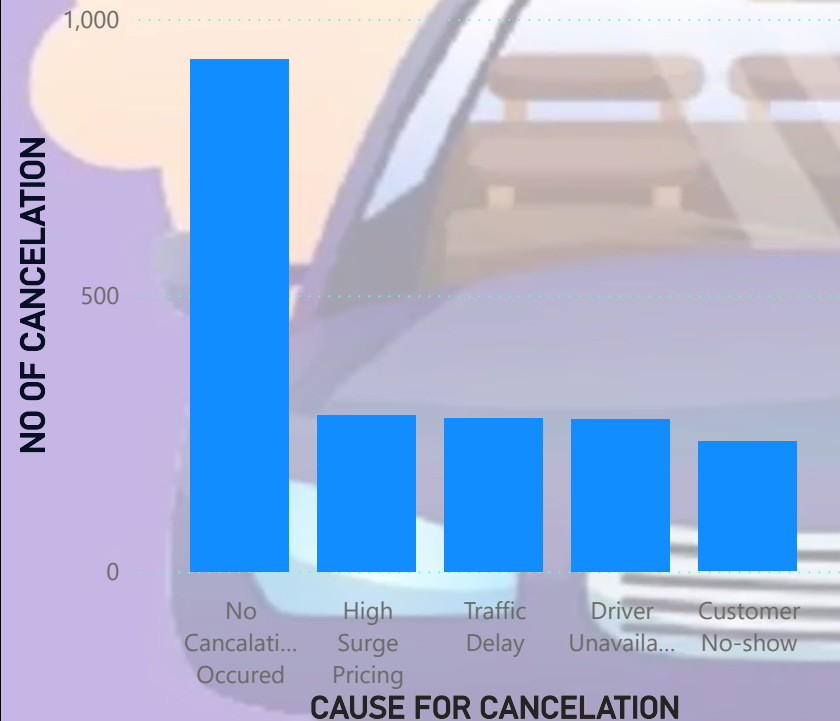
CANCELLATION ANALYSIS

PAYMENT & PAYMENT
METHOD

TIME ANALYSIS

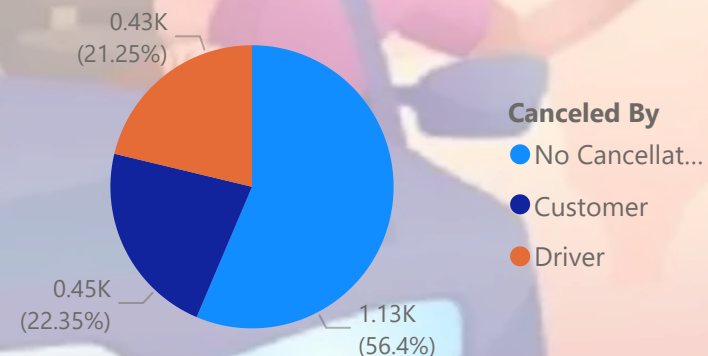
ANALYSING THE CAUSES THROUGH PIE CHART

NO OF CANCELATION by CAUSE FOR CANCELATION



VISUALING THE CAUSES

Count of Cancellation Reason by Canceled By



CAUSE'S FOR CANCELLATION

DUE TO
CUSTOMER

DUE TO
DRIVER

HIGH PRICE

TRAFFIC
DELAY

NO
AVAILABLE
DRIVER

NO
AVAILABLE
CUSTOMER

RESET

Cancellation Reason

- ☐ Customer No-show
- ☐ Driver Unavailable
- ☐ High Surge Pricing
- ☐ No Cancalation Occured
- ☐ Traffic Delay



PAYMENT & PAYMENT METHOD ANALYSIS

OVERVIEW

DRIVER 'S DETAILS

DRIVER'S PERFORMANCE

TRAFFIOC IMPACT

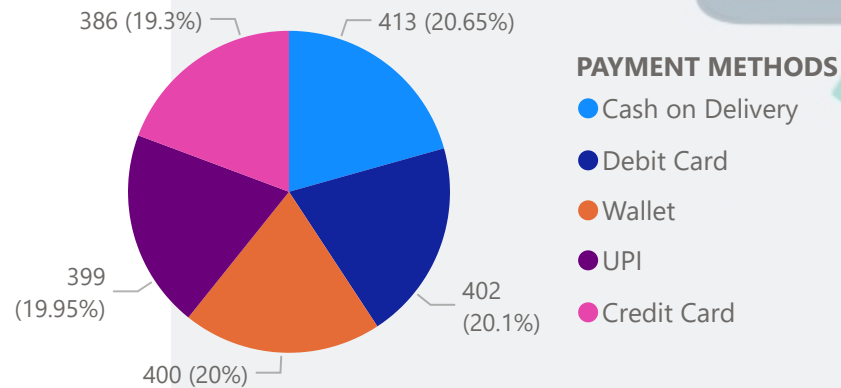
CANCELLATION ANALYSIS

PAYMENT & PAYMENT METHOD

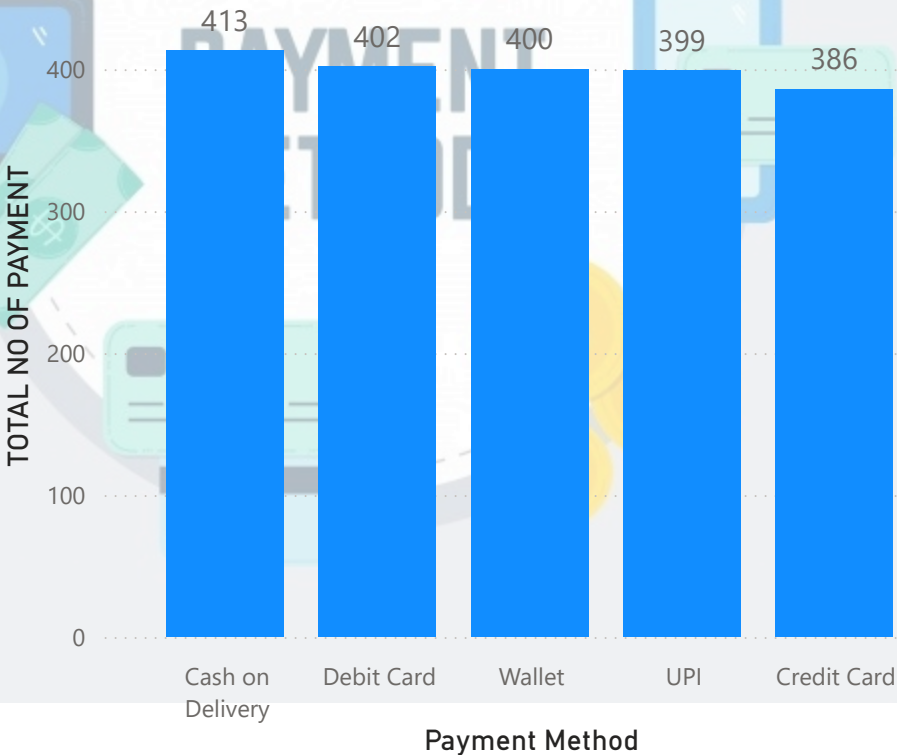
TIME ANALYSIS

TOTAL PAYMENT & VARIOUS MODE OF PAYMENT'S

TOTAL NO OF PAYMENT by Payment Method



TOTAL NO OF PAYMENT by Payment Method



MODE OF PAYMENT'S

CASH

DEBIT CARD

WALLET

UPI

CREDIT CARD

ALL PAYMENT

2000

NO OF PAYMENT'S MADE

TIME ANALYSIS

OVERVIEW

DRIVER 'S DETAILS

DRIVER'S PERFORMANCE

TRAFFIOC IMPACT

CANCELLATION ANALYSIS

PAYMENT & PAYMENT
METHOD

TIME ANALYSIS

ACTUAL & ESTIMATED TIME

27.29

Average of Actual Time (mins)

25.04

Average of Estimated Time (mins)

55

Max of Actual Time (mins)

45

Max of Estimated Time (mins)

ACTUAL & ESTIMATED TIME GAP IN LINE CHART

Sum of Estimated Time (mins) and Sum of TIME GAP by Actual Time (mins)

