



Sales Performance Dashboard

1,500

Orders

\$36.96K

Profit

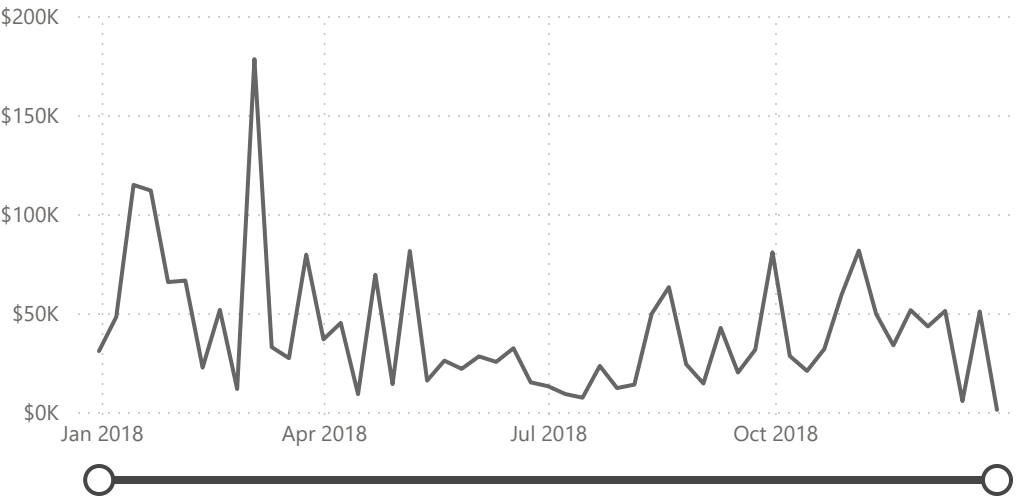
\$2,172K

Revenue

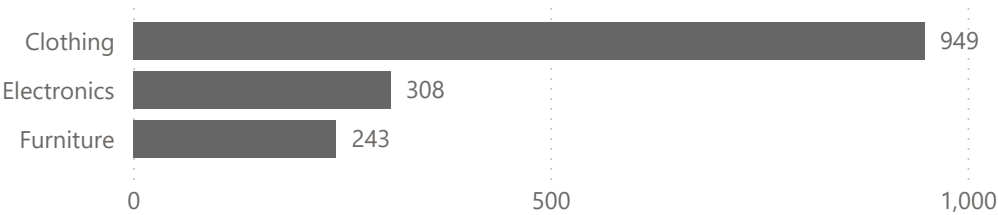
5,615

Quantity Sold

Weekly Revenue




Orders By Category



Top 10 Products

Top 10 Products	Quantity Sold	Total Orders	Total Profit
Saree	795	211	\$4,057
Hankerchief	741	197	\$1,823
Stole	671	192	\$2,431
Furnishings	310	73	(\$806)
T-shirt	305	77	\$1,500
Phones	304	83	\$1,847
Bookcases	297	79	\$6,516
Electronic Games	297	79	(\$644)
Printers	291	74	\$8,606

Monthly Revenue



Monthly Orders



Monthly Profit

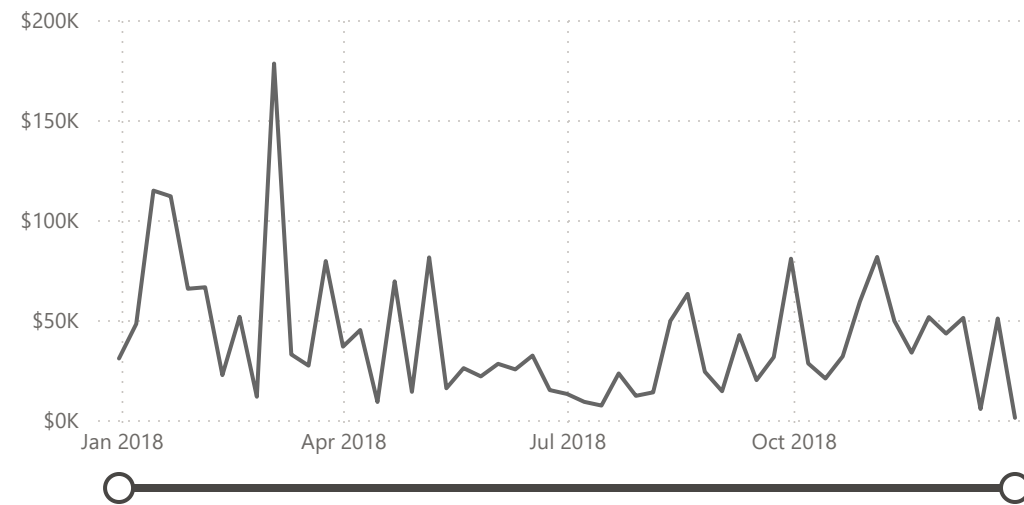


Most Ordered Product Type

Saree



Weekly Revenue





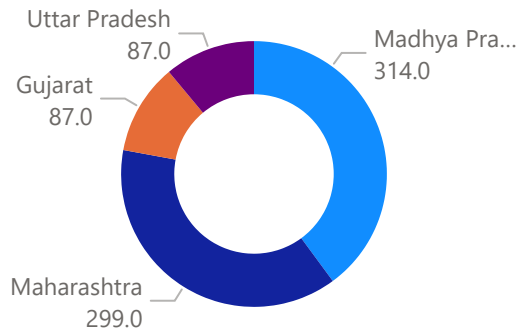
500

Unique Customers

\$2.17M

Total Revenue

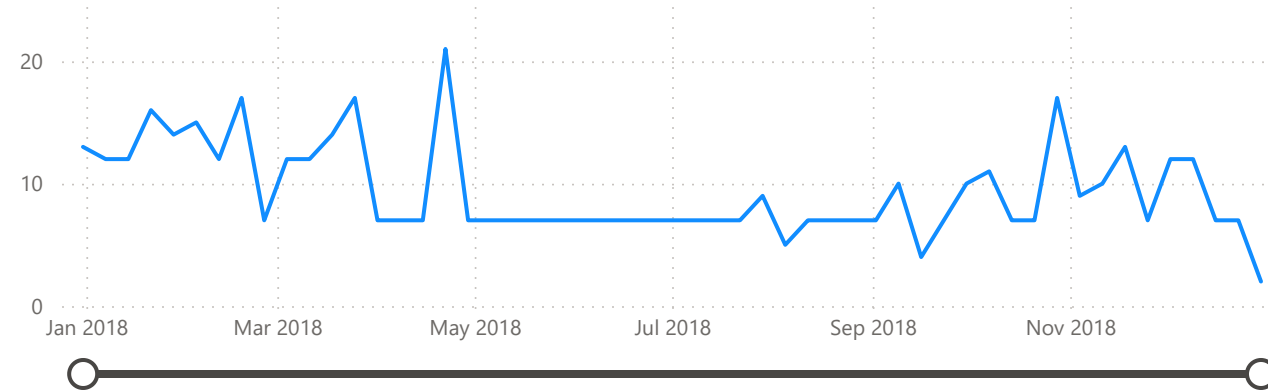
Top 4 Orders by State



Orders By State:

5615

Weekly Revenue



TOP 15 Customers

Order ID	Customer Name	Quantity	Revenue
26055	Harivansh	57	\$103,351
26051	Parishi	49	\$23,886
25753	Shivam	47	\$8,789
25757	Vishakha	47	\$25,817
25955	Shiva	46	\$42,906
25653	Farah	45	\$29,307
25950	Shruti	45	\$15,720
25656	Priyanka	43	\$18,026
25973	Madan Mohan	40	\$64,222
25999	Diwakar	40	\$9,854
25655	Nida	39	\$7,151
25703	Ekta	39	\$4,695
25851	Kushal	39	\$5,710
26056	Sonal	39	\$6,072
25752	Vaibhav	38	\$24,483

Top Customer

Harivansh

Orders:

57

Revenue:

\$103.35K

State:

Andhra Pradesh

City:

Ahmedabad

- Select all

Bihar

Goa

Haryana

Jammu and Kashmir

Kerala

Maharashtra

Punjab

Sikkim

Uttar Pradesh
- Andhra Pradesh

Delhi

Gujarat

Himachal Pradesh

Karnataka

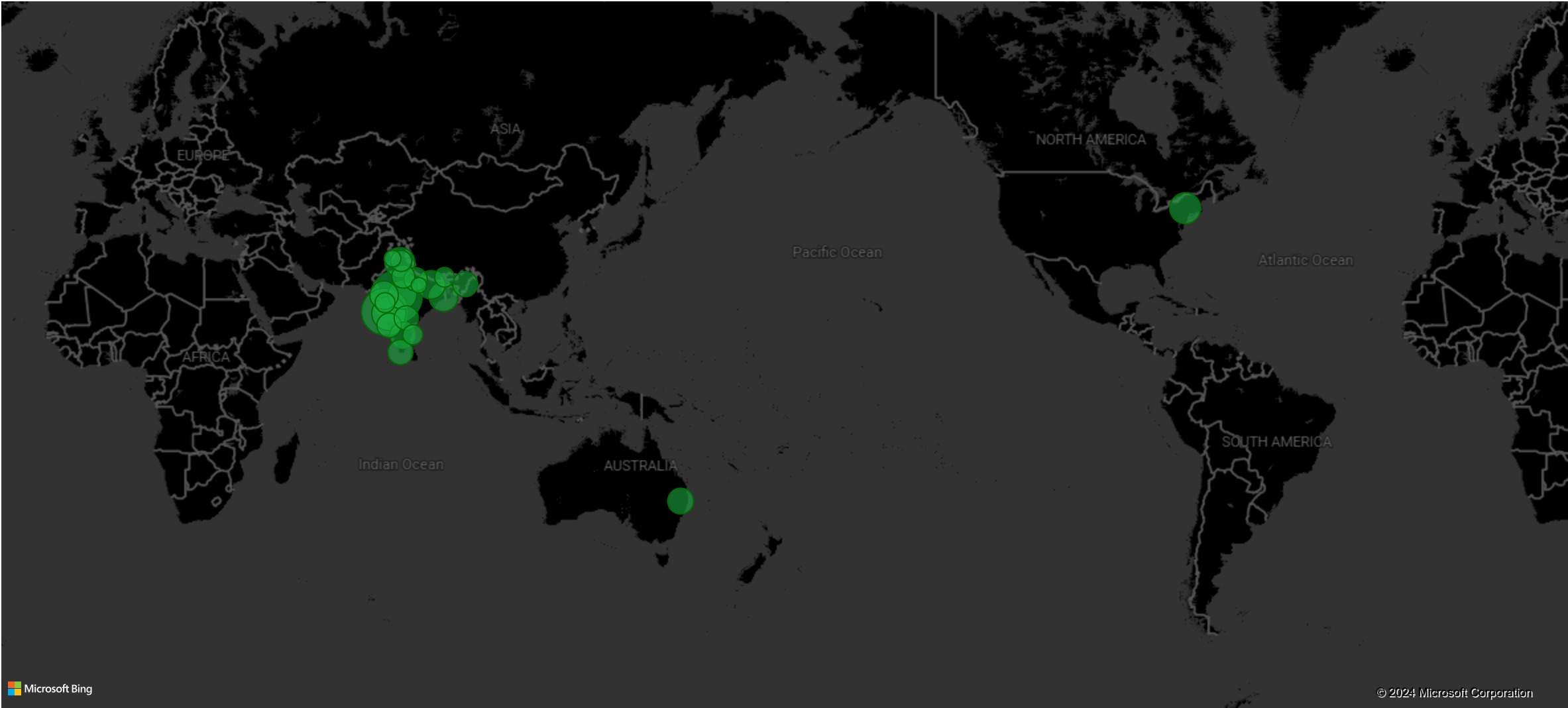
Madhya Pradesh

Nagaland

Rajasthan

Tamil Nadu

West Bengal



Sub-Category	Total Orders	Order Target	Order Target Gap	Previous Month Orders
Accessories	72	70	2	64
Bookcases	79	83	-4	75
Chairs	74	76	-2	69
Electronic Games	79	78	1	71
Furnishings	73	76	-3	69
Hankerchief	197	202	-5	184
Kurti	47	44	3	40
Leggings	53	53	0	48
Phones	83	84	-1	76
Printers	74	77	-3	70
Saree	211	226	-15	205
Shirt	69	68	1	62
Skirt	64	65	-1	59
Stole	192	198	-6	180
Tables	17	15	2	14
Trousers	39	40	-1	36
T-shirt	77	74	3	67
Total	1,500	1,528	-28	1,389

