

GREEN TAXI TRIP RECORD 2021

Select date range ▾

Pickup Datetime ▾

Drop Off Datetime ▾

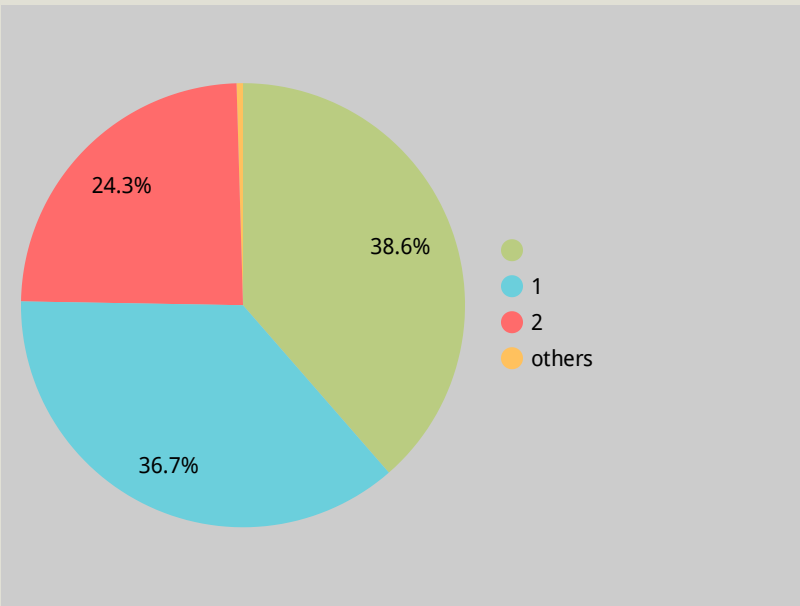
Payment Type ▾

Trip Type ▾

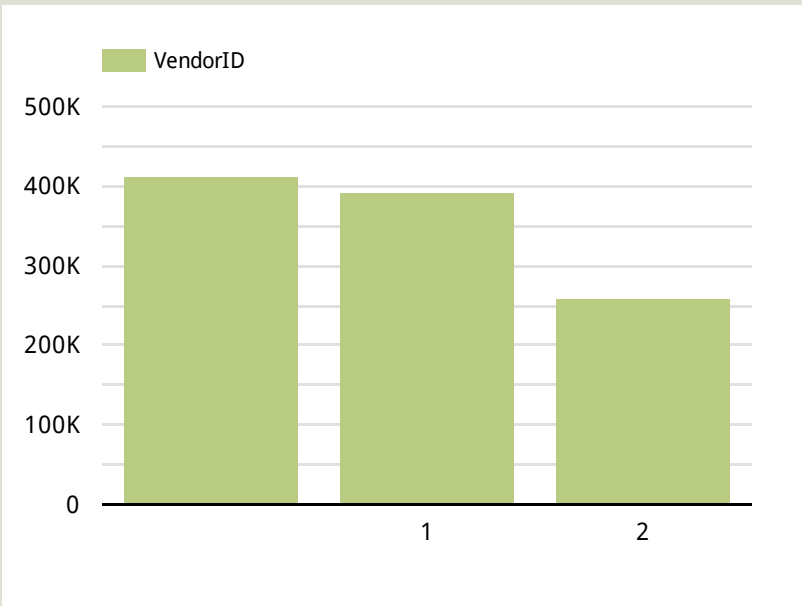
VendorID ▾

Total Pickup	Average Trip Distance	Total Passenger	Average Amount	Average Tip Amount	Average Fare Amount	Average Tolls Amount
1,068,755	147.57	834,758	23.93	1.15	20.14	0.58

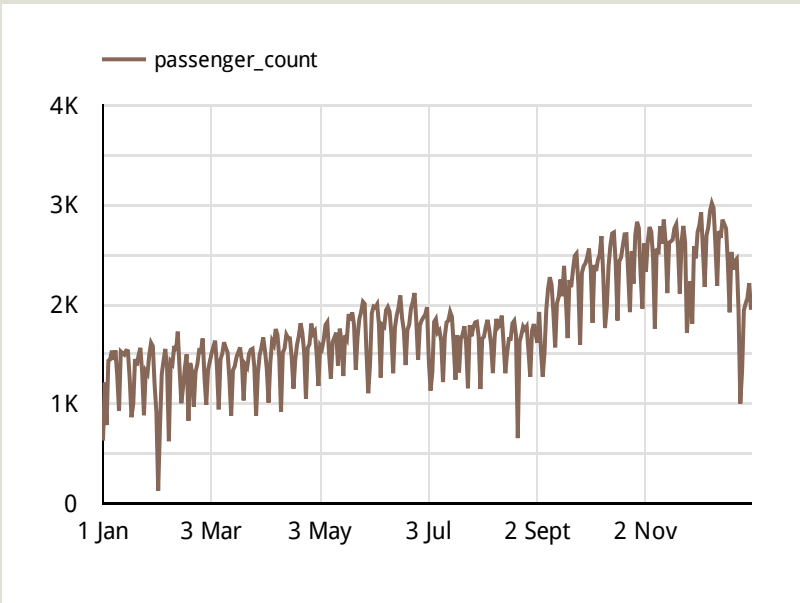
Payment Type



Top 3 Vendor ID



Passenger Growth



Top 10 Location ID by Trip Type

trip_type / trip_type			
DOLocationID	1	2	null
265	3,065	461	0
264	2,589	2,697	0
263	13,199	46	0
262	6,839	30	0
261	397	9	0
260	3,621	230	0
259	350	53	0
258	1,128	72	0
257	683	8	0
256	1,476	79	0