

Creating User

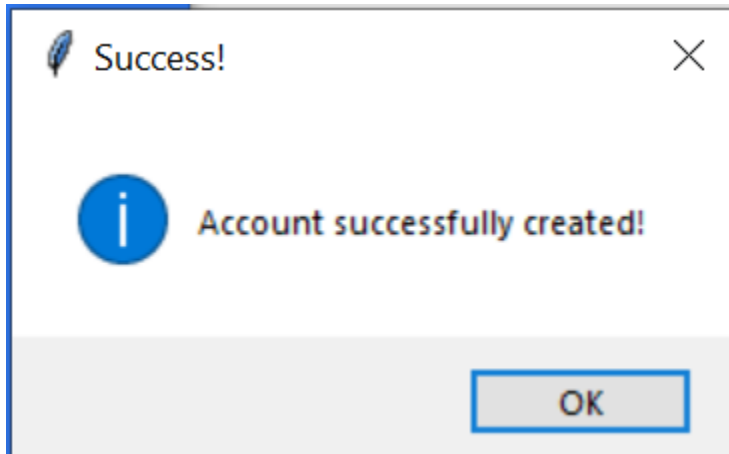
Successful

testUser3

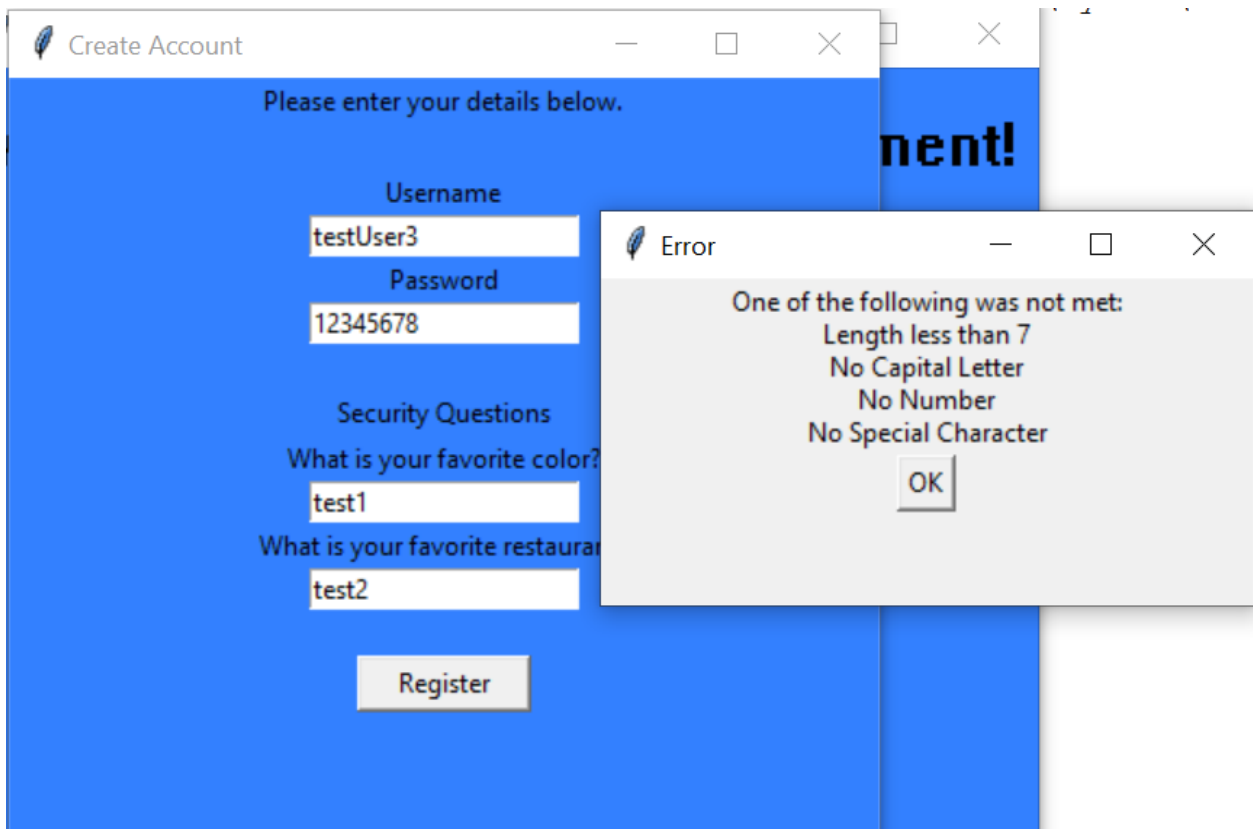
123456A!

test1

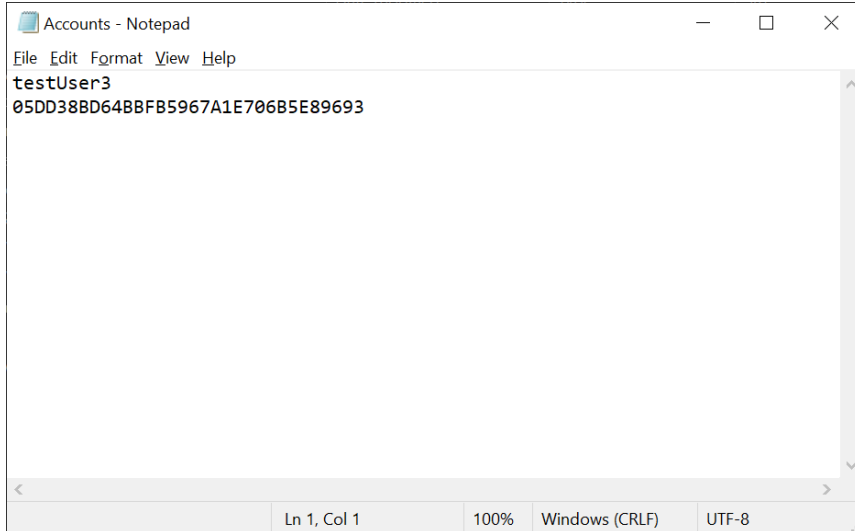
test2



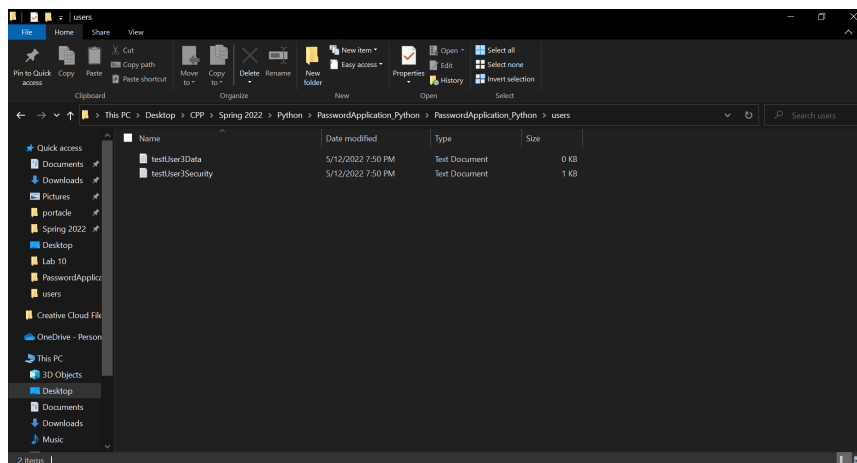
Fail

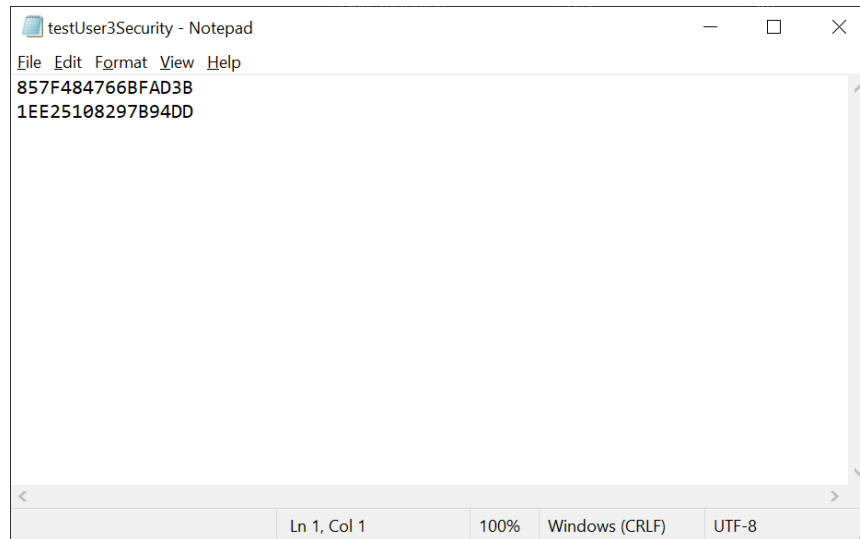


Database after adding new account



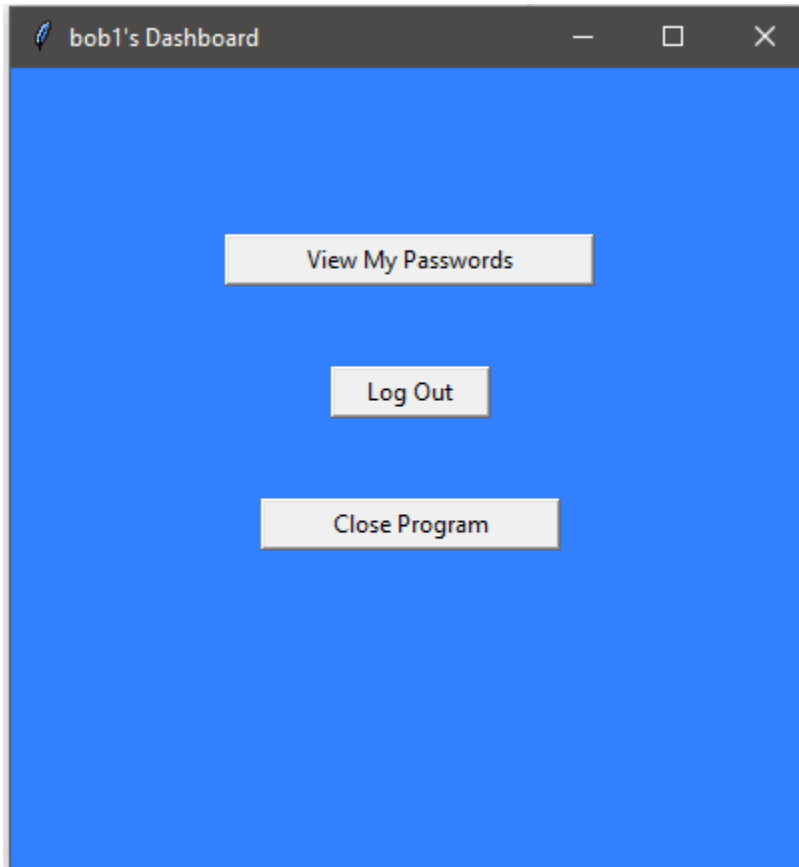
```
testUser3
05DD38BD648BFB5967A1E706B5E89693
```



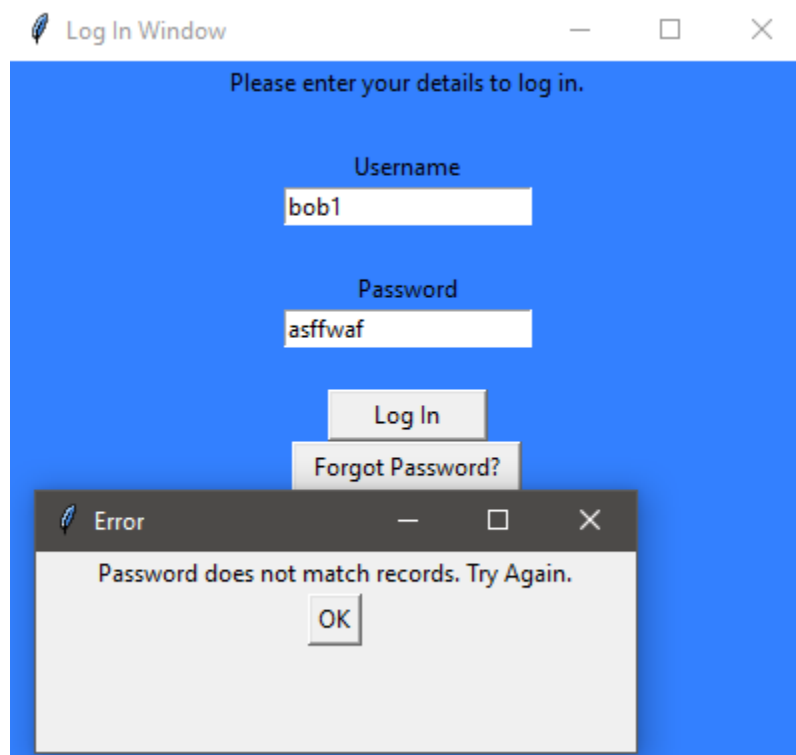
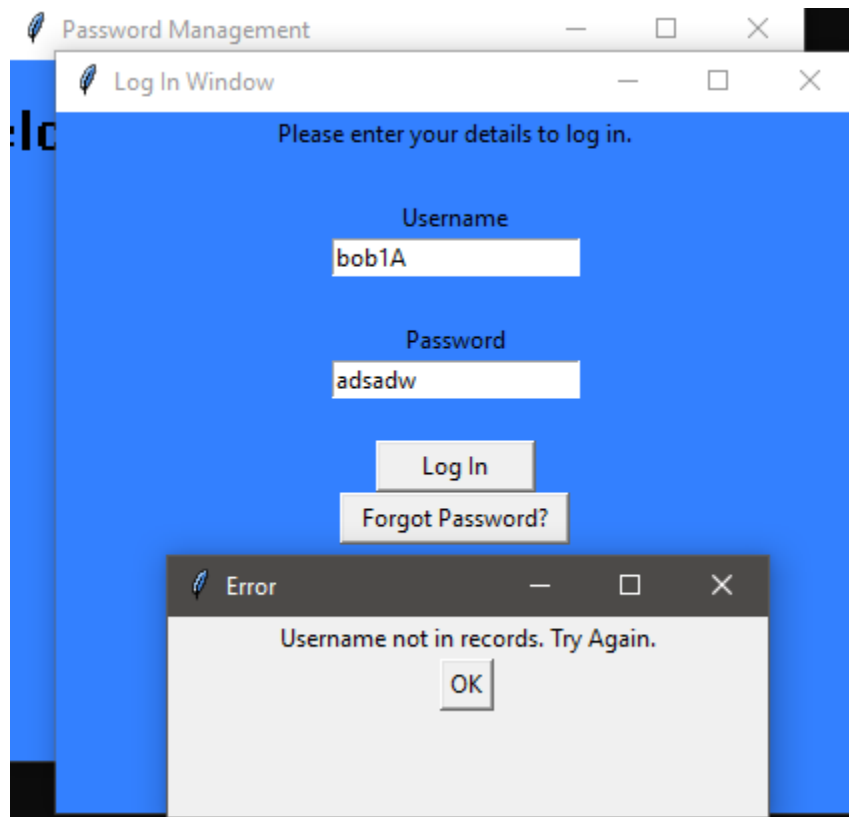


Login

Success

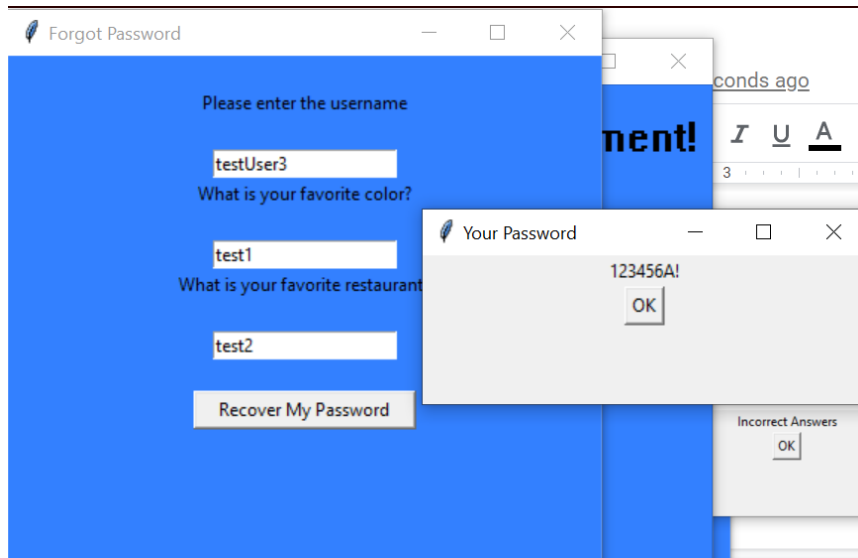


Fail

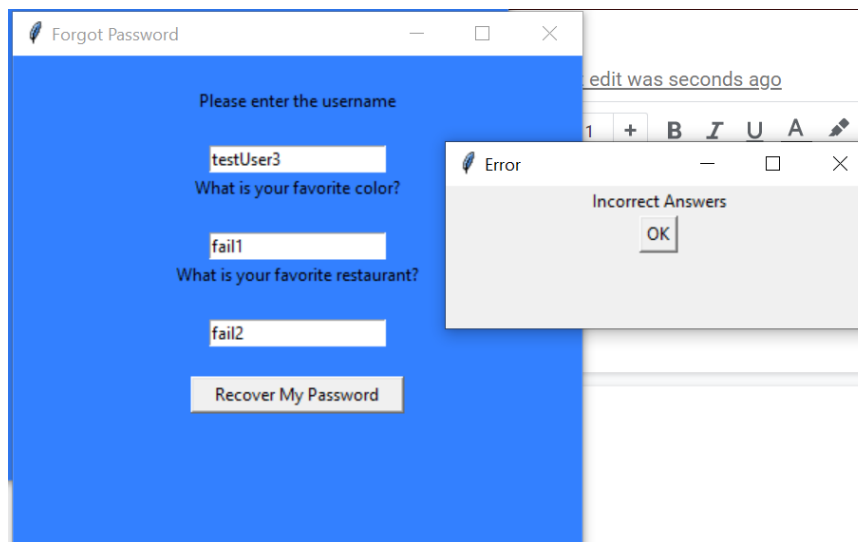


Forgot

Success



Fail



Homepage

Your Data

Application

Username

Password

Application

Username

Password

Add Record

Clear All Data

Remove Selected

Back to Dashboard

Add Entry

Your Data

Application	Username	Password
testApp1	app1User	app1Password

Application	Username	Password

Add Record

Clear All Data

Remove Selected

Back to Dashboard

testUser3Data - Notepad

File Edit Format View Help

```
testApp1
app1User
E82C67BF0B2CDA6ABFB4682A8A353FE4
```

Ln 1, Col 1 100% Windows (CRLF) UTF-8

Delete Entry

Before:

The screenshot shows a web application window titled "Your Data". It contains a table with the following data:

Application	Username	Password
testApp1	app1User	app1Password
testApp2	app2User	app2Password

Below the table, there are four buttons: "Add Record", "Clear All Data", "Remove Selected", and "Back to Dashboard". At the bottom of the window, there is a Windows taskbar with various application icons.

The screenshot shows a Notepad window titled "testUser3Data - Notepad". The text content is as follows:

```
testApp1
app1User
E82C67BF0B2CDA6ABFB4682A8A353FE4
testApp2
app2User
722C3A70823C0459BFB4682A8A353FE4
```

The status bar at the bottom indicates the cursor is at "Ln 7, Col 1", the zoom is "100%", the line ending is "Windows (CRLF)", and the encoding is "UTF-8".

After

Your Data

Application	Username	Password
testApp1	app1User	app1Password

Application Username Password

Add Record

Clear All Data

Remove Selected

Back to Dashboard

testUser3Data - Notepad

File Edit Format View Help

```
testApp1
app1User
E82C67BF0B2CDA6ABFB4682A8A353FE4
```

Ln 1, Col 1 100% Windows (CRLF) UTF-8

Clear All Before

Your Data

Application	Username	Password
testApp1	app1User	app1Password
testApp3	app3User	app3Password
testApp4	app4User	app4Password

Application

Username

Password

Add Record

Clear All Data

Remove Selected

Back to Dashboard

testUser3Data - Notepad

File Edit Format View Help

```
testApp1
app1User
E82C67BF0B2CDA6A8FB4682A8A353FE4
testApp3
app3User
4C52B6F3DDBE63C28FB4682A8A353FE4
testApp4
app4User
3FB9231FB3AF7E9F8FB4682A8A353FE4
```

Ln 1, Col 1 100% Windows (CRLF) UTF-8

After

Your Data

Application	Username	Password
-------------	----------	----------

Application Username Password

Add Record

Clear All Data

Remove Selected

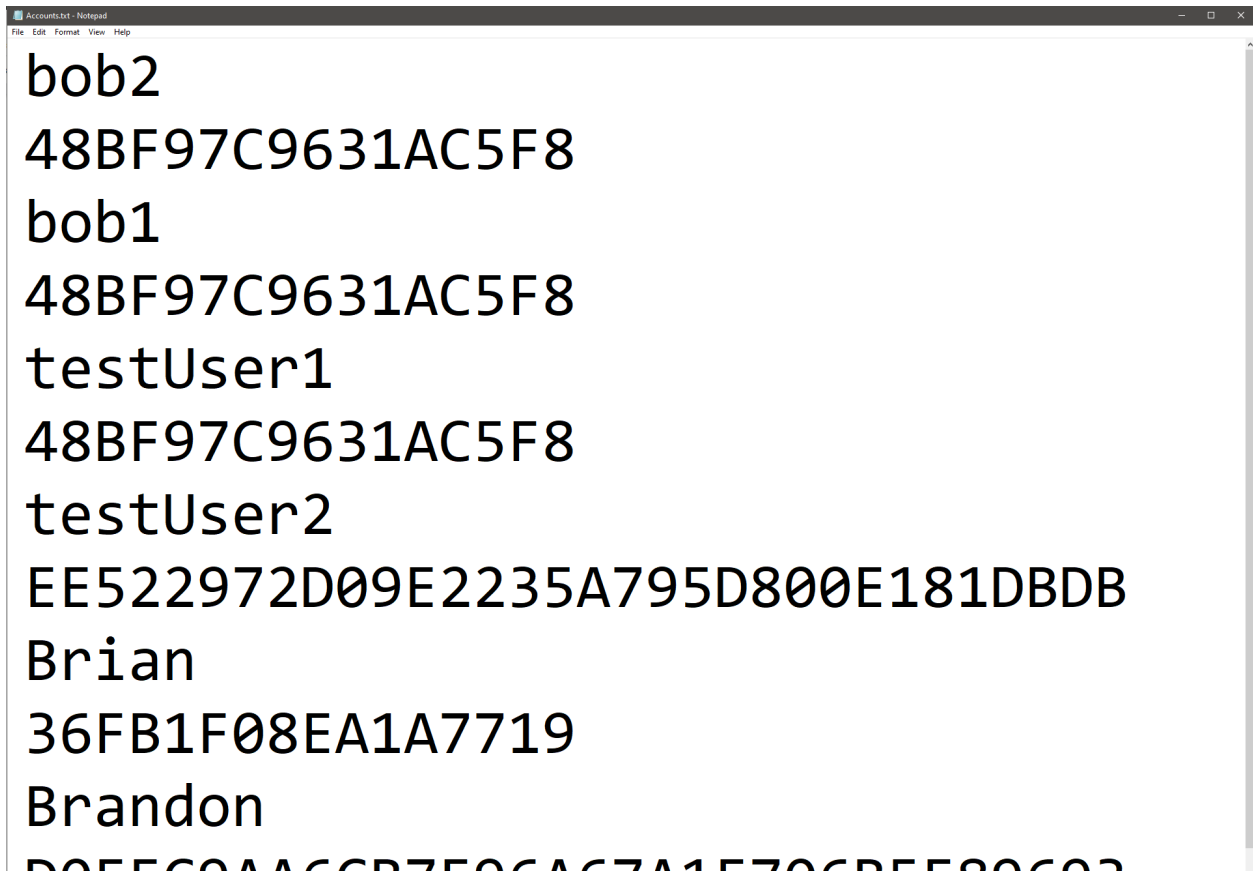
Back to Dashboard

testUser3Data - Notepad

File Edit Format View Help

Ln 1, Col 1 100% Windows (CRLF) UTF-8

Accounts text file with username and encrypted passwords:



The screenshot shows a Notepad window with the following text:

```
Accounts.txt - Notepad
File Edit Format View Help

bob2
48BF97C9631AC5F8
bob1
48BF97C9631AC5F8
testUser1
48BF97C9631AC5F8
testUser2
EE522972D09E2235A795D800E181DBDB
Brian
36FB1F08EA1A7719
Brandon
D055C0A4C0D7E0CA67A1F70CDE500C03
```