


Country	Population	Area	Population density
Mongolia	3.086.918	1.565.000	2
Kazakhstan	15.340.000	2.717.300	6
Turkmenistan	4.940.916	488.100	10
Saudi Arabia	25.731.776	1.960.582	13
Oman	2.967.717	212.460	14
Bhutan	699.847	47.000	15
Laos	6.368.162	236.800	27
Kyrgyzstan	5.776.500	198.500	29
Yemen	23.495.361	527.970	45
Cocos Islands	628	14	45
Afghanistan	29.121.286	647.500	45
Iran	76.923.300	1.648.000	47
Tajikistan	7.487.489	143.100	52
United Arab Emirates	4.975.593	82.880	60
Uzbekistan	27.865.738	447.400	62
Georgia	4.630.000	69.700	66
British Indian Ocean Territory	4.000	60	67
Iraq	29.671.605	437.072	68
Brunei	395.027	5.770	68
Jordan	6.407.085	92.300	69
Qatar	840.926	11.437	74
Myanmar	53.414.374	678.500	79
Cambodia	14.453.680	181.040	80
<b>Gesamt</b>	<b>4.130.584.841</b>	<b>31.609.328</b>	<b>131</b>

0

17100000

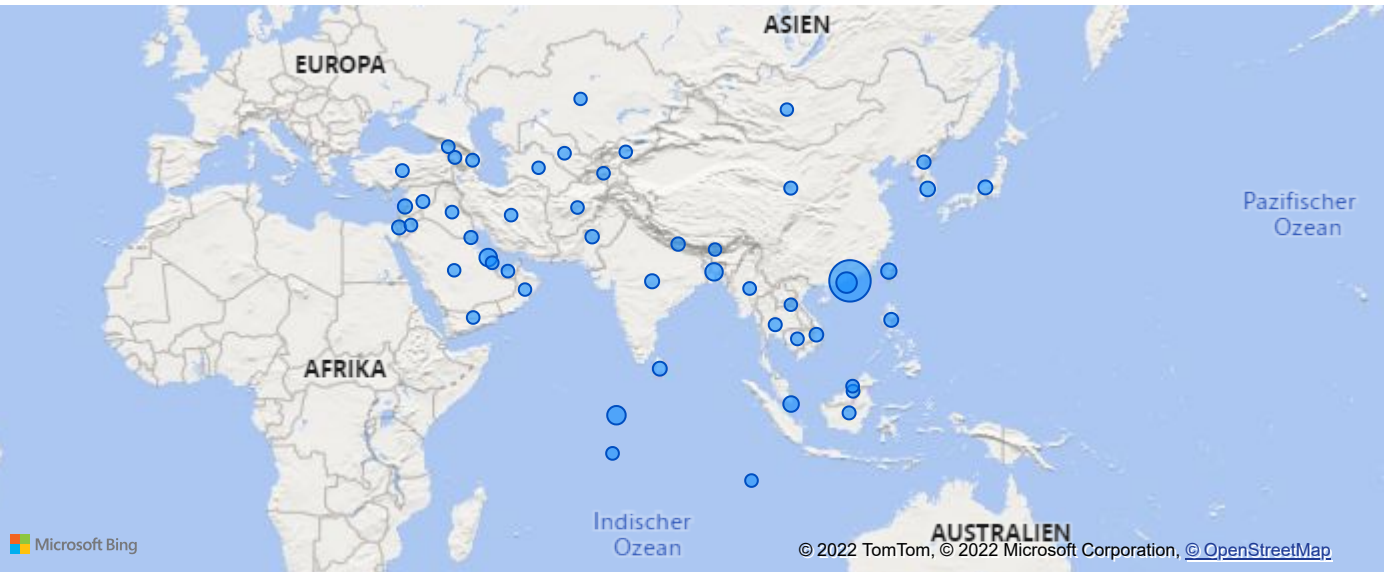


Population nach Continent



Population density nach Country und Continent

Continent ● Asia



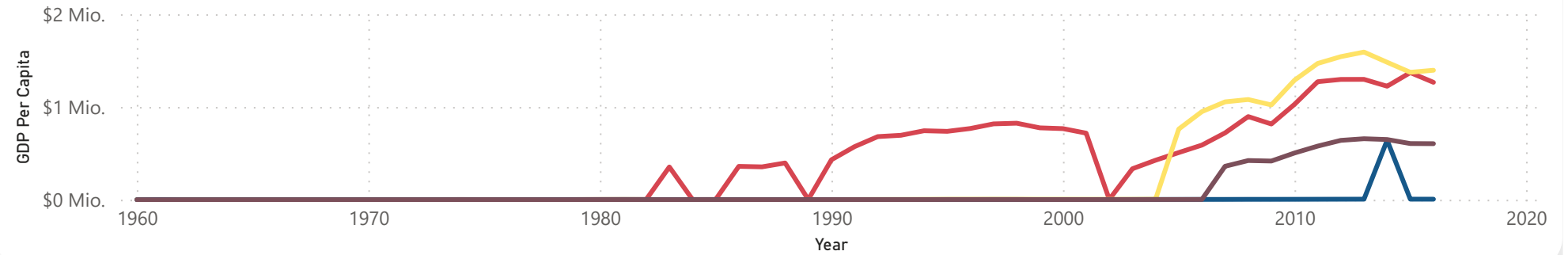
- Continent
- ☐ Africa
  - ☐ Antarctica

## Country

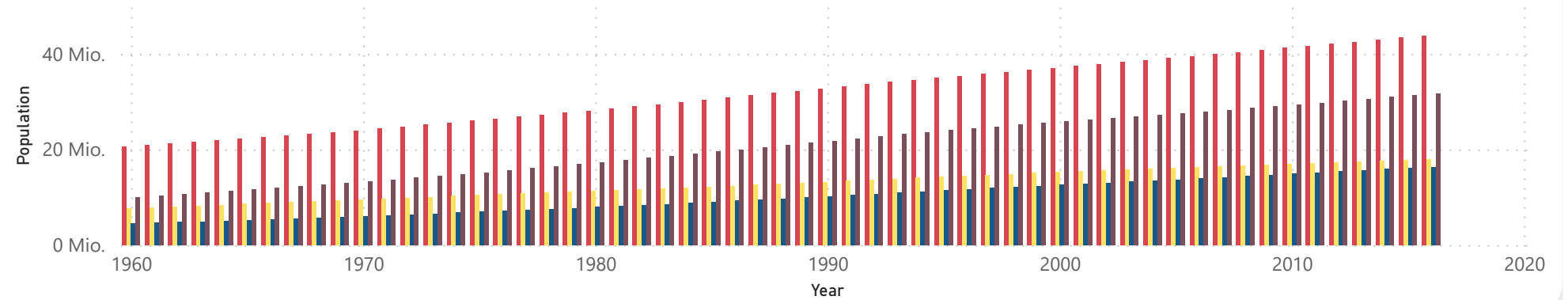
- ☐ Burkina Faso
- ☐ Burundi
- ☐ Cambodia
- ☐ Cameroon
- ☐ Canada
- ☐ Cape Verde
- ☐ Cayman Islands
- ☐ Central African Republic
- ☐ Chad
- ☒ Chile
- ☐ China
- ☐ Christmas Island
- ☐ Cocos Islands
- ☐ Colombia
- ☐ Comoros
- ☐ Cook Islands
- ☐ Costa Rica
- ☐ Croatia
- ☐ Cuba
- ☐ Curacao
- ☐ Cyprus
- ☐ Czechia
- ☐ Democratic Republic of the...

## GDP Per Capita nach Year und Country

Country ● Argentina ● Chile ● Ecuador ● Peru



## Population nach Year und Country



## GDP nach Year und Country

