



SALES DASHBOARD

SUPERMARKET SHOP

SALE TYPE

All

Year, PAYMENT MODE

All



LeaneXcel
Solutions

Year

- ☐ 2021
- ☐ 2022

TOTAL SALES

401K



TOTAL PROFIT

69K



PROFIT %

21%



TOP
PRODUCT

132 Ft
23K



TOP
CATEGORY

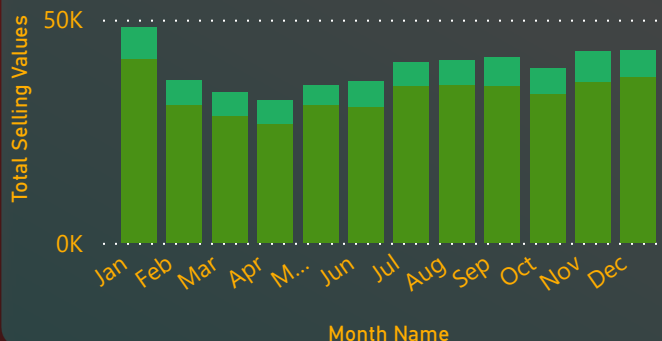
95K



Month Name

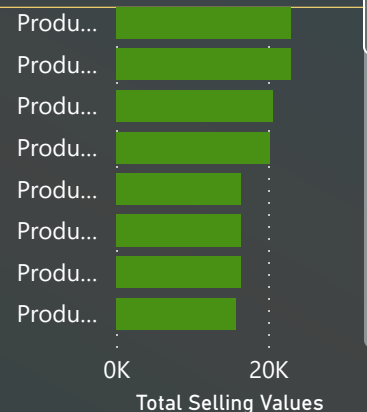
- ☐ Jan
- ☐ Feb
- ☐ Mar
- ☐ Apr
- ☐ May
- ☐ Jun
- ☐ Jul
- ☐ Aug
- ☐ Sep
- ☐ Oct

MONTHLY
Total selling values Profit

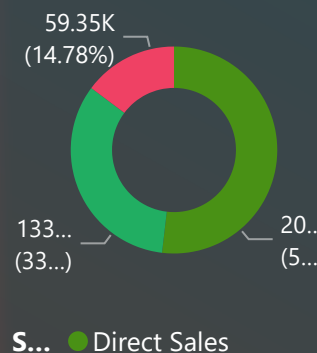


PRODUCT

MasterData.PRODUCT



SALES TYPE

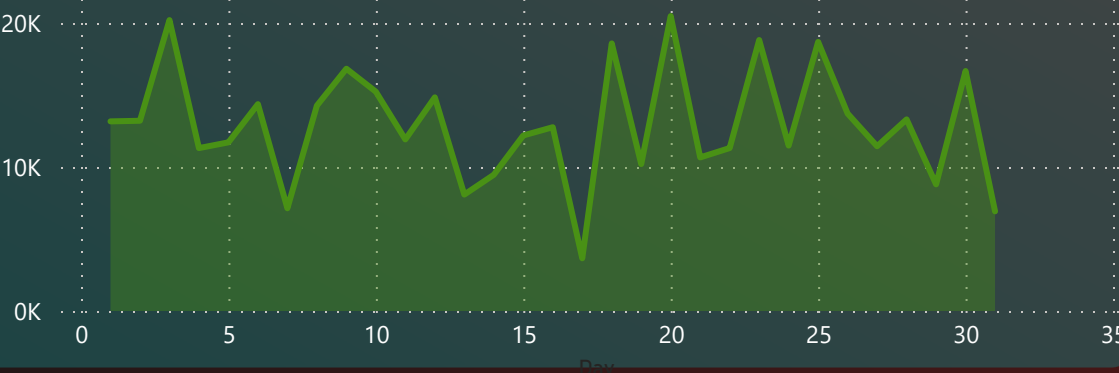


S... ● Direct Sales



DAILY

Total Selling Values



PAYMENT MODE



P... ● Cash ● Online



CATEGORY

