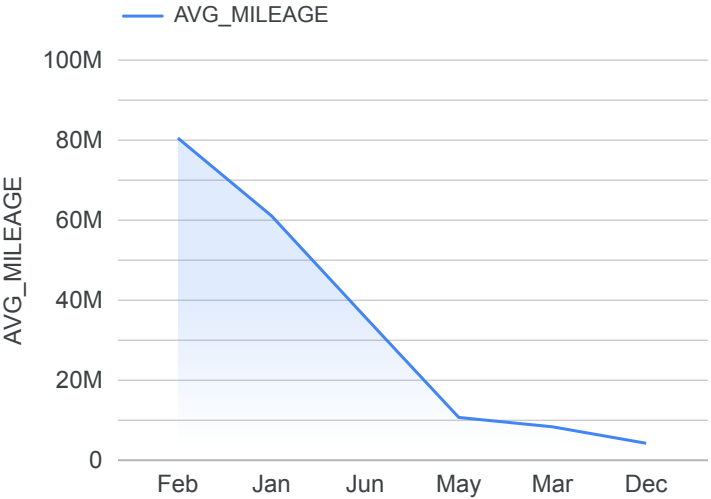
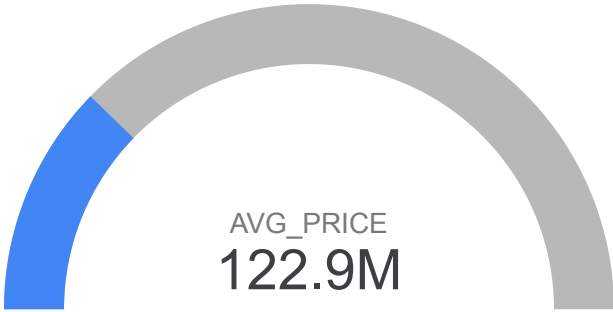


# Car Sales Dashboard

TOTAL\_REVENUE  
2,746,332,46

AVG\_PRICE



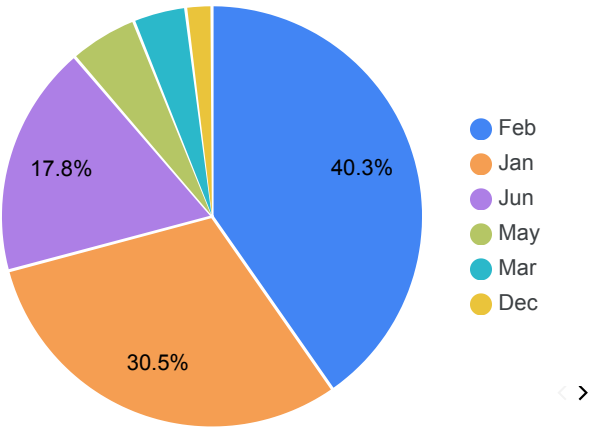
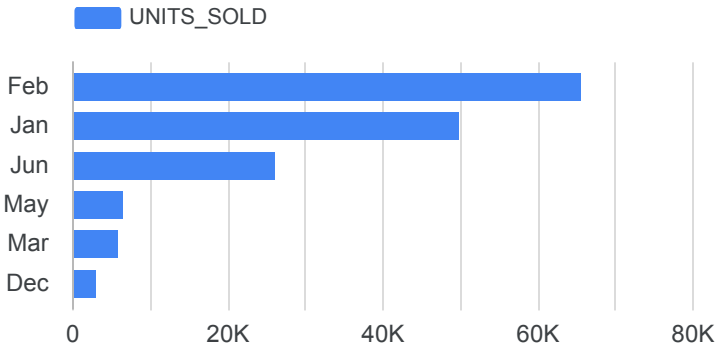
MONTH\_SALE ▾

MONTH\_SALE ▾

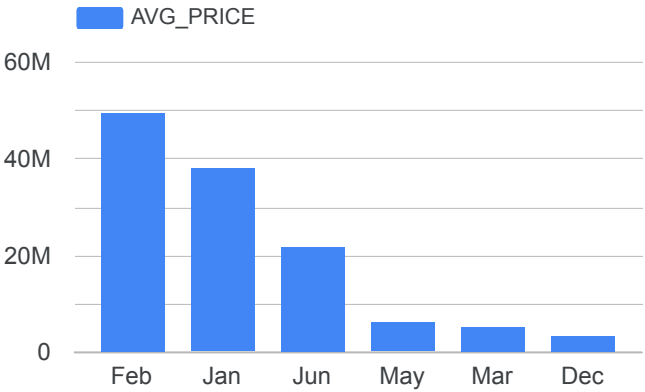
AVG\_MILEAGE ▾

MARKET\_PO... ▾

UNITS\_SOLD by MONTH\_SALE



AVG\_PRICE by MONTH\_SALE



	AVG_MILEAGE	MARKET_...	TOTAL_REVE...	UNITS_SOLD ▾
1.	38206	Below Market	2583150	478
2.	38992	Below Market	2406300	444
3.	36253	Above Market	2663150	402
4.	13426	Below Market	4009001	380
5.	38348	Above Market	2435550	376
6.	33010	Above Market	2623004	354

MARKET\_POSITION by YEAR

