

SuperStore Analysis



Overview

Product

Segment

Year

All

MonthName

All

Category

All

Ship Mode

All



Reset

1.34M

Total Sales

175.23K

Total Profit

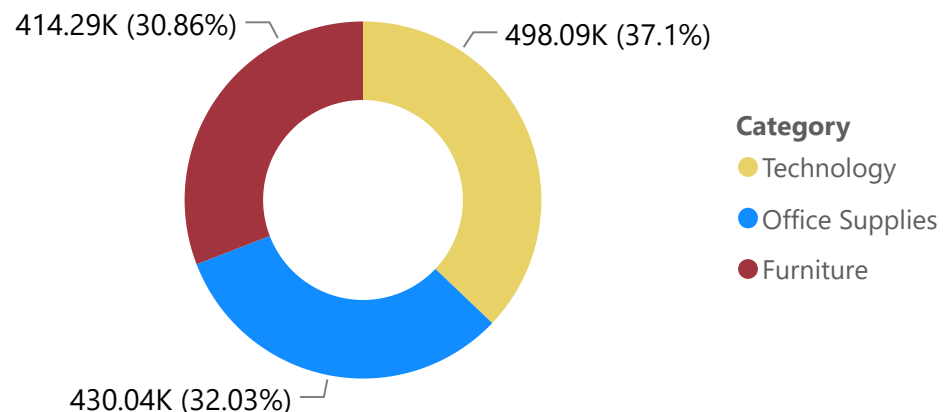
5899

Total Orders

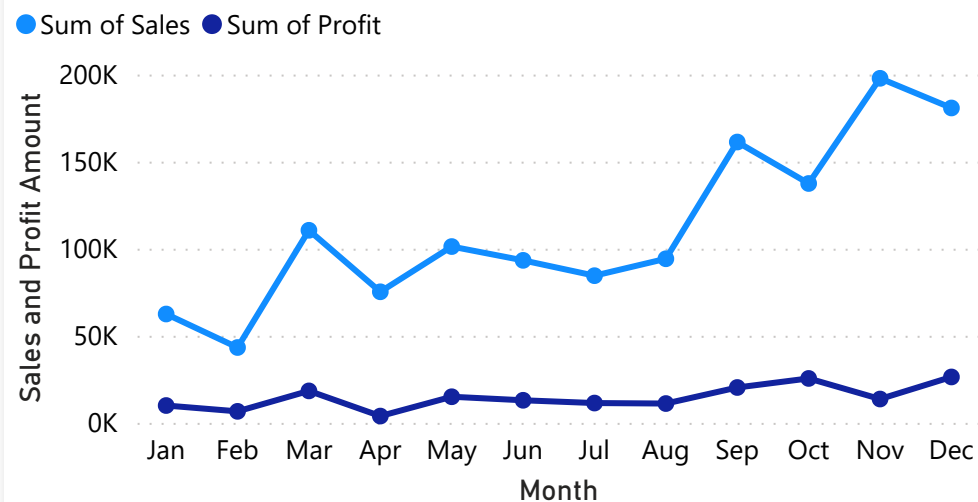
800

Total Returned Orders

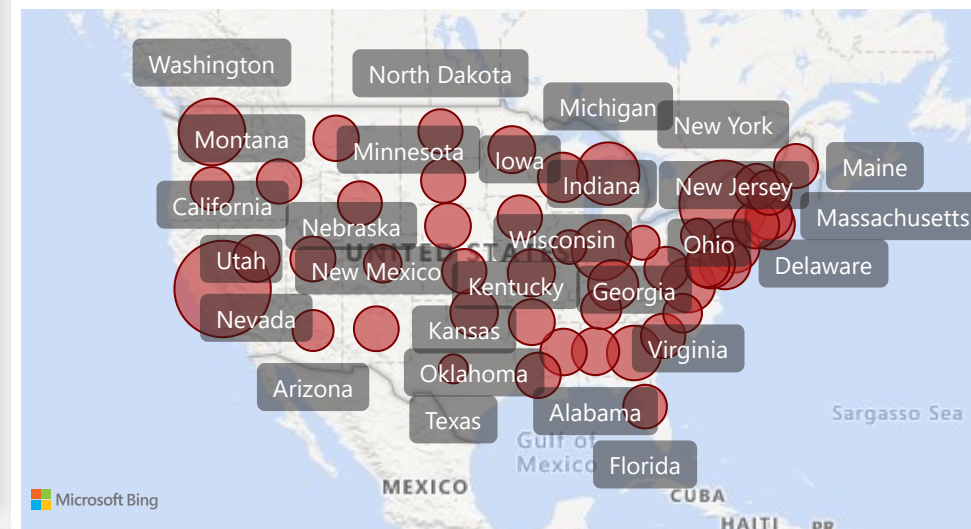
Sum of Sales by Category



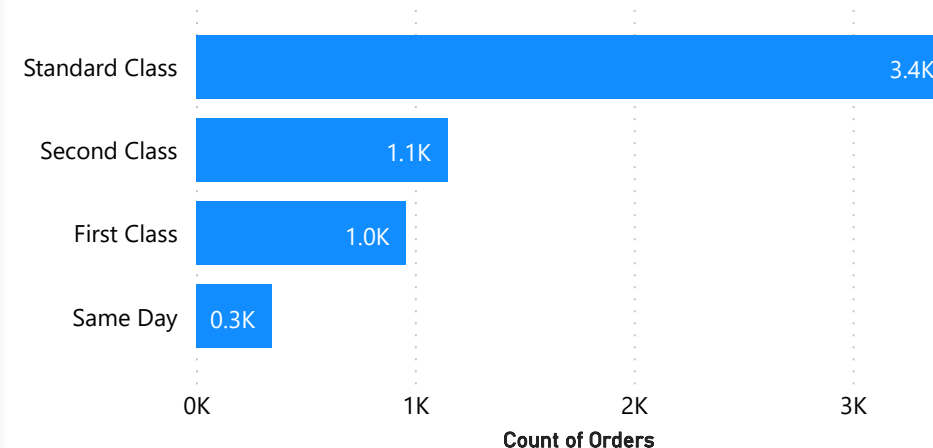
Sales and Profit Amount by Month



Sum of Profit by State



Count of Orders by Ship Mode



SuperStore
Analyis

Overview

Product

Segment

Year

2019

MonthName

All

Category

All

Ship Mode

All

↶

Reset

609.21K

Total Sales

81.80K

Total Profit

2587

Total Orders

800

Total Returned Orders

Product Search

All

Customer Search

All

Date Between

01-01-2019

31-12-2020

Total Sale Between

0.44

17,499.95

Product ID	Product Name	Ship Mode	Total Profit	Total Sales	Number of Orders	Number of States
FUR-BO-10000362	Sauder Inglewood Library Bookcases	Same Day	5.13	136.78	1	1
		Total	5.13	136.78	1	1
FUR-BO-10000468	O'Sullivan 2-Shelf Heavy-Duty Bookcases	Second Class	7.77	48.58	1	1
		Total	7.77	48.58	1	1
FUR-BO-10000780	O'Sullivan Plantations 2-Door Library in Landvery Oak	Standard Class	-450.20	1,913.33	2	2
		Total	-450.20	1,913.33	2	2
FUR-BO-10001337	O'Sullivan Living Dimensions 2-Shelf Bookcases	First Class	12.10	120.98	1	1
		Second Class	24.20	241.96	1	1
		Standard Class	-12.10	205.67	1	1
		Total	24.20	568.61	3	3
FUR-BO-10001567	Bush Westfield Collection Bookcases, Dark Cherry Finish, Fully Assembled	First Class	-190.85	90.88	1	1
		Total	-190.85	90.88	1	1
FUR-BO-10001608	Hon Metal Bookcases, Black	First Class	88.73	354.90	1	1
		Total	88.73	354.90	1	1
FUR-BO-10001619	O'Sullivan Cherrywood Estates Traditional Bookcase	Standard Class	8.50	339.92	1	1
		Total	8.50	339.92	1	1
FUR-BO-10001798	Bush Somerset Collection Bookcase	Second Class	41.91	261.96	1	1
		Standard Class	6.55	556.67	1	1
		Total	48.46	818.63	2	2

SuperStore Analysis



Overview

Product

Segment

Year

2020

MonthName

All

Category

All

Ship Mode

All



Reset

733.22K

Total Sales

93.44K

Total Profit

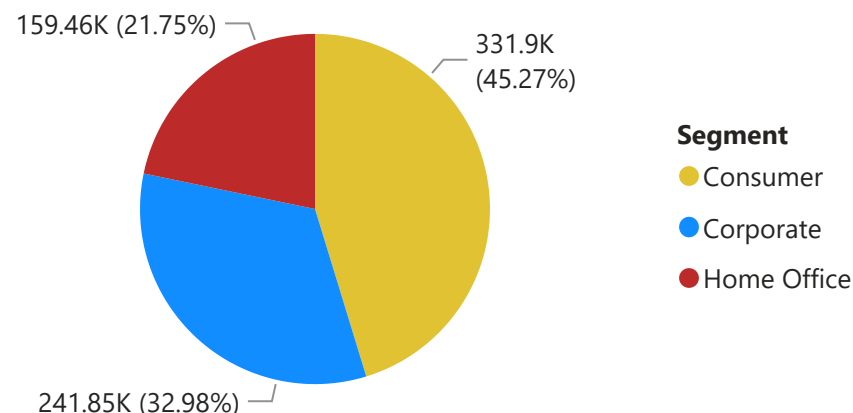
3312

Total Orders

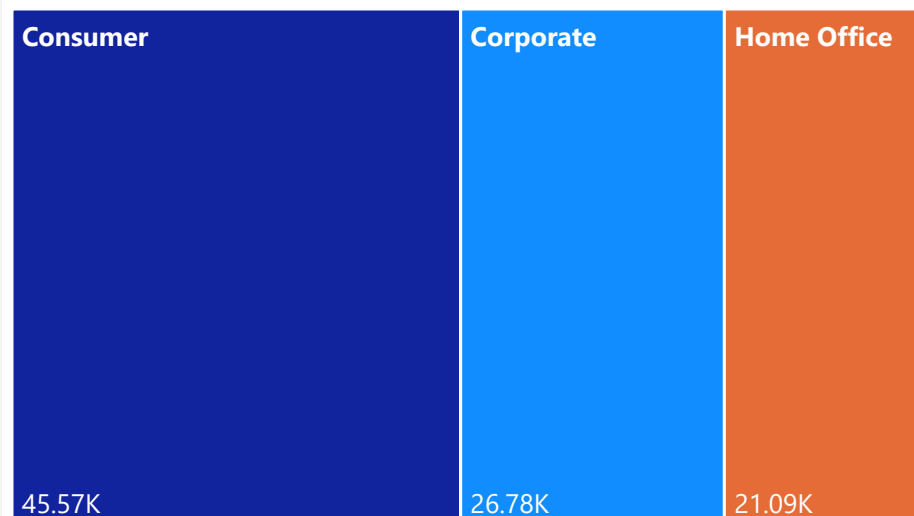
800

Total Returned Orders

Sum of Sales by Segment



Sum of Profit by Segment



Top 15 Customers by Sales Amount

Customer Name	Sales Amount
Raymond Buch	14,203.28
Tom Ashbrook	13,723.50
Hunter Lopez	10,522.55
Seth Vernon	8,459.94
Grant Thornton	8,167.42
Helen Wasserman	8,166.35
Todd Sumrall	6,702.29
Rick Wilson	6,193.45
Pete Kriz	5,979.14
Karen Ferguson	5,825.46
Andy Reiter	5,820.58
Nick Crebassa	5,773.15
Caroline Jumper	5,723.40
Brian Moss	5,683.37
Alan Dominguez	5,433.89
Total	1,16,377.76

Top 10 States by Sales Amount

Region	Sales Amount
South	49,901.54
North Carolina	23,456.83
Florida	26,444.72
Central	93,607.02
Illinois	24,351.61
Michigan	25,833.65
Texas	43,421.76
East	1,59,876.15
Ohio	23,264.85
Pennsylvania	42,688.31
New York	93,923.00
West	2,11,928.24
Washington	65,539.90
California	1,46,388.34
Total	5,15,312.95