

BANK LOAN ANALYSIS

Summary

Overview

Details

purpo...

All

grade

All

sub_g...

All

addr_...

All

39.72K

Total Loan Applications

445.60M

Total Funded Amount

482.70M

Total Amount Received

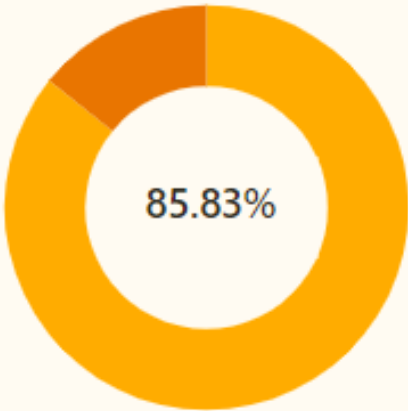
12.02%

Avg Interest Rate

13.32%

Avg Dti

Good Loan Percentage



Good_Loan_Applications

34K

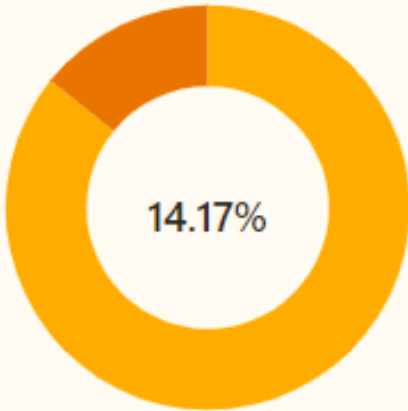
Good_Loan_Funded_Amt

369M

Good_Loan_Amt_Received

444.23M

Bad Loan Percentage



Bad_Loan_Applications

5627

Bad_Loan_Funded_Amt

66M

Bad Loan Amt Received

369M

loan_status	Total Loan Applications	Total Funded Amount	Total Amount Received	Avg Interest Rate	Avg Dti	MTD Loan Funded Amt	MTD Loan Applications
Current	1140	19441550	2,49,12,278.14	15.03%	14.75%	1004050	80
Charged Off	5627	68111375	3,84,77,600.11	13.82%	14.00%	5020925	466
Fully Paid	32950	358049725	41,93,14,515.68	11.61%	13.15%	25060975	2453
Grand Total	39717	445602650	48,27,04,393.92	12.02%	13.32%	31085950	2999

BANK LOAN ANALYSIS

Summary

Overview

Details

purpose

All

grade

All

sub_grade

All

addr_state

All

39.72K

Total Loan Applications

445.60M

Total Funded Amount

482.70M

Total Amount Received

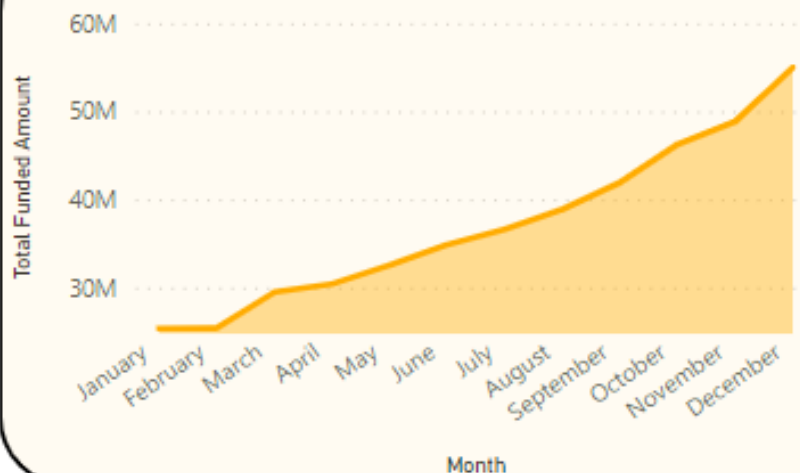
12.02%

Avg Interest Rate

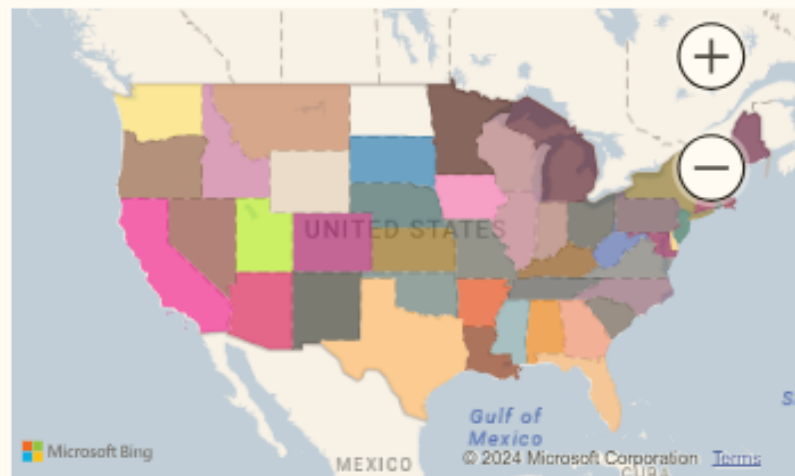
13.32%

Avg Dti

Total Funded Amount by Month

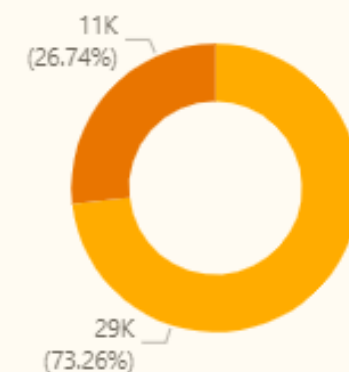


Total Loan Applications by State

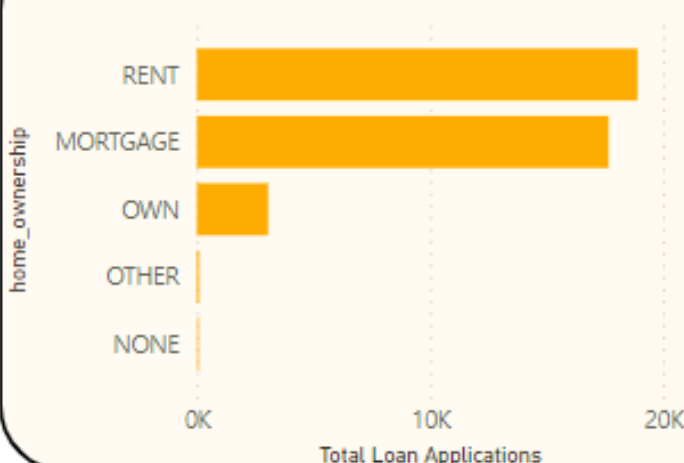


Total Loan Applications by term

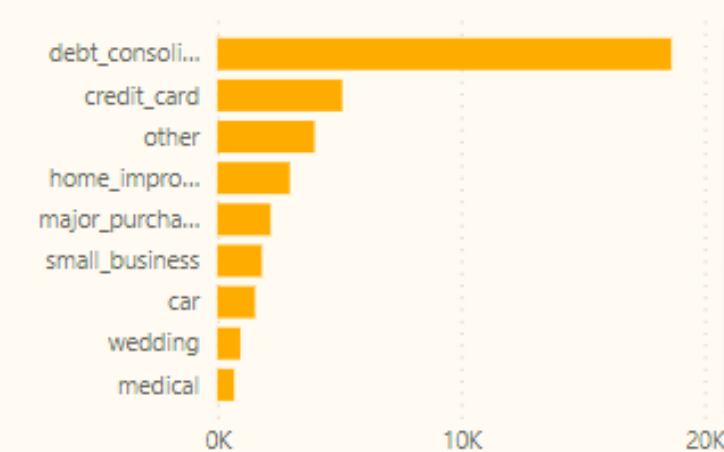
term ● 36 months ● 60 months



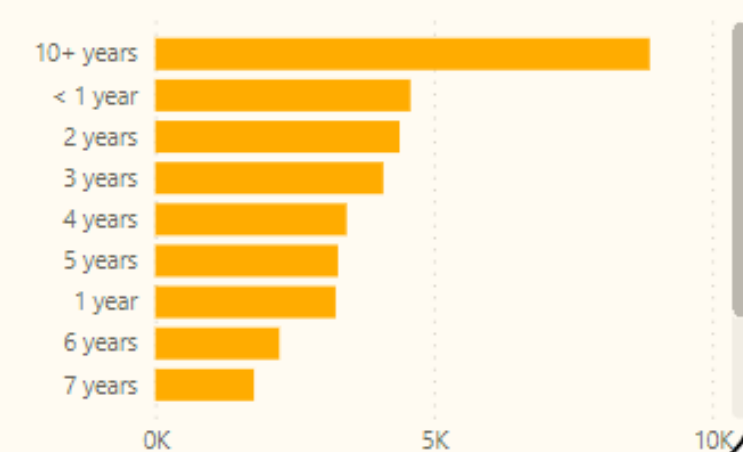
Total Loan Applications by home_ownership



Total Loan Applications by purpose



Total Loan Applications by emp_length





BANK LOAN ANALYSIS

Summary

Overview

Details

purpose

All

grade

All

sub_gra...

All

addr_st...

All

39.72K

Total Loan Applications

445.60M

Total Funded Amount

482.70M

Total Amount Received

12.02%

Avg Interest Rate

13.32%

Avg Dti

id	purpose	home_ownership	grade	sub_grade	Total Funded Amount	Avg Interest Rate	Sum of installment	Total Amount Received
54734	debt_consolidation	RENT	B	B4	25000	11.89%	829.10	29,330.36
55742	credit_card	RENT	B	B5	7000	10.71%	228.22	8,215.54
57245	debt_consolidation	OWN	C	C2	1200	13.11%	40.50	1,457.82
57416	debt_consolidation	RENT	C	C3	10800	13.57%	366.86	13,207.76
58915	debt_consolidation	RENT	B	B3	7500	10.08%	162.34	5,843.88
59006	credit_card	MORTGAGE	C	C5	3000	14.26%	102.92	3,705.00
61390	credit_card	MORTGAGE	A	A5	4000	7.88%	125.13	4,451.61
61419	debt_consolidation	RENT	D	D2	5600	14.96%	194.02	6,474.60
62102	debt_consolidation	RENT	B	B1	3200	9.88%	103.08	3,413.99
65426	car	MORTGAGE	B	B1	4000	11.14%	131.22	2,755.20
65640	home_improvement	MORTGAGE	C	C2	5000	11.34%	87.19	3,153.80
66431	debt_consolidation	RENT	B	B5	2525	12.21%	84.12	3,028.32
66749	debt_consolidation	MORTGAGE	C	C4	10625	13.47%	360.43	12,975.36
66943	debt_consolidation	RENT	B	B4	2800	11.49%	61.57	3,143.86
66964	debt_consolidation	MORTGAGE	D	D3	7500	13.24%	253.58	9,128.55
67503	debt_consolidation	MORTGAGE	A	A4	10000	8.59%	316.11	11,280.38
68163	small_business	MORTGAGE	A	A3	3000	7.14%	92.82	3,341.64
68381	debt_consolidation	RENT	A	A5	6625	8.63%	209.54	7,541.80
68817	major_purchase	MORTGAGE	C	C1	10000	11.03%	327.53	11,709.14
68926	moving	RENT	D	D2	2300	13.17%	77.69	2,796.60
69001	credit_card	MORTGAGE	A	A5	15000	8.94%	476.58	17,135.51
69124	debt_consolidation	MORTGAGE	B	B4	18000	10.39%	584.12	21,027.94
69168	major_purchase	RENT	E	E4	5000	15.13%	173.65	6,251.19
Total					445602650	12.02%	1,28,90,625.86	48,27,04,393.92