

SoftSkills Assignment Module – (7)

Question :- Create a PowerPoint Presentation: Include sections on the basics of personal information technology projects, methods for building confidence, techniques for successful impromptu speeches, and a briefing on relevant IT policies.

Convert to PDF: Once your PowerPoint is complete, save it as a PDF to preserve the layout and formatting.

Upload to GitHub.

This project has been made under hotel management.

This project is of total 13 pages which pages are as belowList of page name

- Home
- Rooms
- Facilities
- Contact Us

🕒 Home Page

This is the home page.

🕒 Headline

🕒 Sub headline

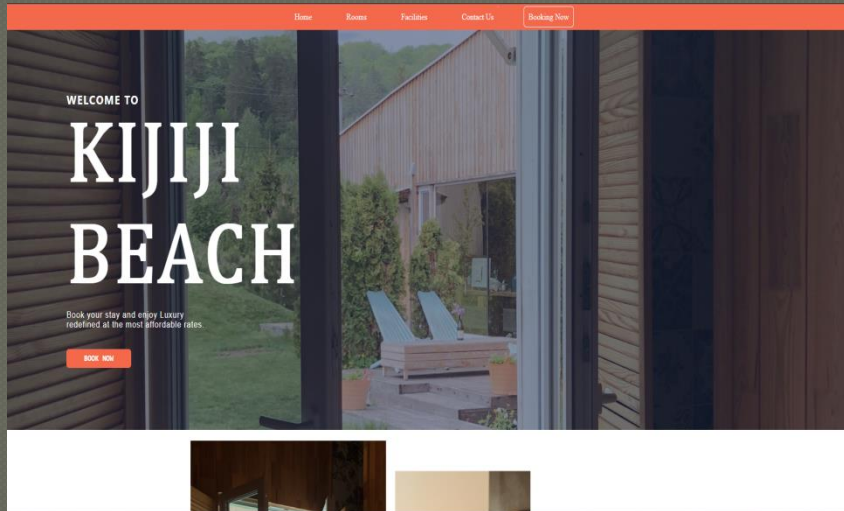
🕒 Primary Calls-to-Action

🕒 Navigation

🕒 Supporting image

🕒 Content

Etc have been added.



● About

This project has been made subject to hotel management as follows how to manage a large hotel. What facilities are there in the hotel and what are the rooms are given like

● SWIMMING POOL

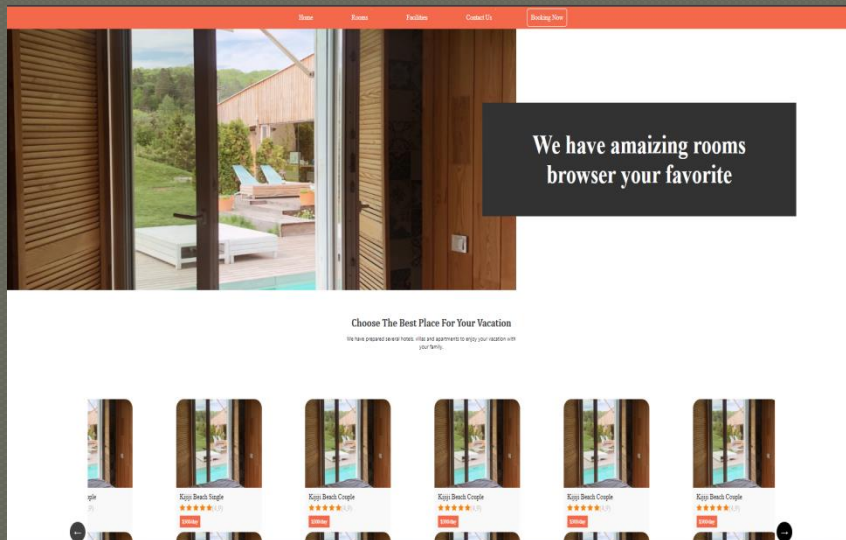
● RESTAURANT

● THE SPA

We want your stay at our lush hotel to be truly unforgettable. That is why we give special attention to all of your needs so that we can ensure an experience quite unique. Luxury hotels offers the perfect setting with stunning views for leisure and or modern luxury resort facilities will help you enjoy the best of all.

○ Rooms

We have Amazing browser your Favourite.



This page is for rooms as this page shows about the new scheme for rooms in this hotel and the facilities provided inside the rooms like.


○ Kijiji Beach Couple Rooms

○ Kijiji Beach Residential Rooms


Our Facilities

FACILITIES


We want your stay at our lush hotel to be truly unforgettable. That is why we give special attention to all of your needs so that we can ensure an experience quite unique. Luxury hotels offers the perfect setting with stunning views for leisure and our modern luxury resort facilities will help you enjoy the best of all.



Swimming pool

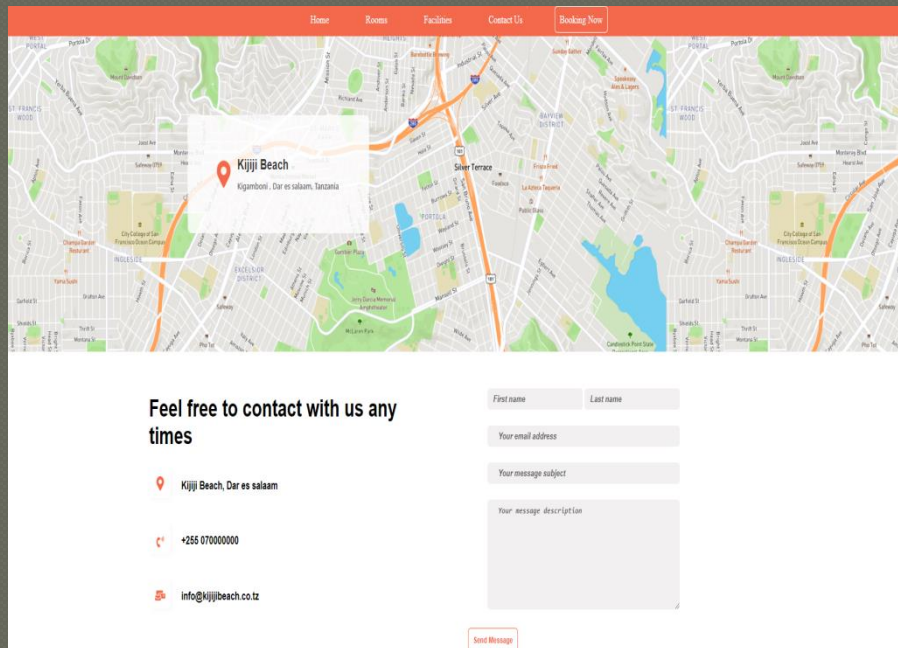


Restaurants



Spa

Contact us



Home Rooms Facilities Contact Us **Booking Now**

Kijiji Beach
Kigamboni, Dar es Salaam, Tanzania

Feel free to contact with us any times

Kijiji Beach, Dar es salaam

+255 0700000000

info@kijijibeach.co.tz

First name Last name

Your email address

Your message subject

Your message description

Send Message

- A contact us form helps you keep track of all the inquiries made by your website visitors. As you grow your business, you can expect to get an increasing number of inquiries about your products and services. The best way to receive all of them conveniently in your inbox is through your site's contact us page and form. Contact forms essentially have two main purposes: lead generation and a communication channel for existing clients. Website contact forms help generate leads by making it easy for a potential customer to submit a question or comment. This website has a page called contact in which users can write their
- Name
- Email
- Your message
- Subject and send to the admin of the company.
- Book Rooms

**Click on the view website
button to visit the website as
shown above**

[View Website](#)

Record video

● **Recording, Uploading, and Privately Sharing Your Video: (with Git Hub Integration)"**

- Recording, Uploading, and Privately Sharing Your Video: (with Git Hub Integration)"
- 1. *Record Your Video:*
Use a camera or a screen recorder to make your video.
- Make sure you have good lighting and clear sound.
- Talk about your topic confidently and clearly.
- 2. *Upload to YouTube:*
Log in to your YouTube account.
Click on the 'Create' button and choose 'Upload Video.' Pick your video file from your computer and wait for it to upload.
- 3. *Keep Your Video Private:*
Before you publish, look for the 'Privacy' setting. Choose 'Unlisted' to make sure only people with the link can watch it.
- 4. *Copy the Video Link:*
After your video is uploaded, YouTube will give you a link. Copy this link so you can share it later.
- 5. *Add the Link to Git Hub:*
Go to your Git Hub repository.
Create or edit a file where you want to add the link. ☐ -
Paste the YouTube link into the file and save it.
Now your video link is on Git Hub for others to see! ☐
With these steps, you can easily record a video, keep it private on
YouTube, and share the link on Git Hub for others to access.

➤ **My video link**