
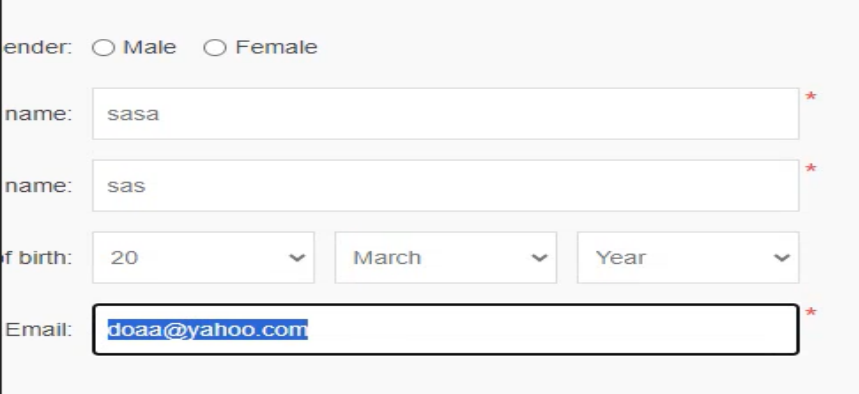
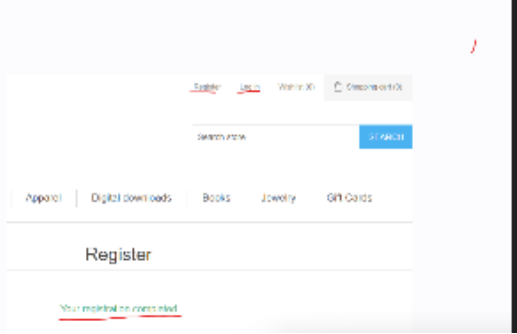
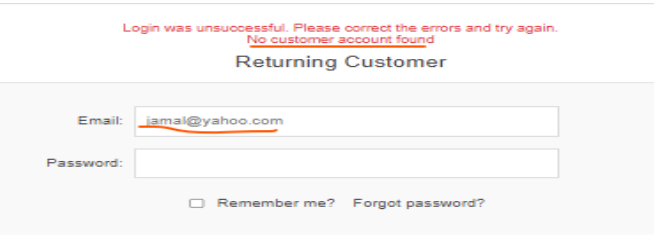
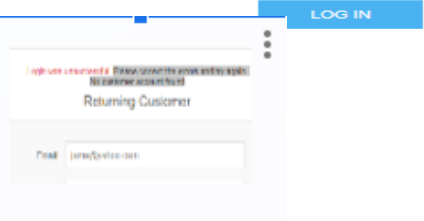


<p>[Bug] the password fields without eye icons Register</p> <p>Actual result: the password fields do not contain the eye icons</p> <p>Expected result: the password fields should be contain the eye icons</p> <p>steps to reproduce 1-open the URL 2-click on the "register button"</p>	
<p>[Bug] the system does not save the email pre-registered Register</p> <p>Actual result: Once the user enters the pre-registered email, the system saves it as a new email and navigates the user to the home page</p> <p>Expected result: Once the user enters the pre-registered email, the system should display error message " The email is already registered"</p> <p>steps to reproduce 1-open the URL 2-click on the "register button" 3- enter vaild info --> enter email "doaa@yahoo.com" 4-click on register button</p> <p>attach"</p>	
<p>[Bug] The "login & register tabs don't change after signing up successfully Register</p> <p>Actual result: The "login & register tabs don't change after signing up successfully</p> <p>Expected result: The "login & register tabs "should be changed to "logout & my profile "after signing up successfully</p> <p>steps to reproduce 1-open the URL 2-click on the "register button" --> enter vaild info 3- click on "register button "</p>	

<p>[Bug] The birthday field "Day" does not accept two numbers once entering it from the keyboard</p> <p>Actual result: once the user enters the "day "frm the keyboard,the field does not accept two numbers</p> <p>Expected result: once the user enters the "day "frm the keyboard,the field should be accepted two numbers</p> <p>steps to reproduce</p> <p>1-open the URL</p> <p>2-click on the "register button" --> enter valid info</p> <p>3- click on "register button "</p>	<p>I can not upload video</p>
<p>[Bug] the system does not save the email registered login</p> <p>Actual result: the error message appeared "the account does not found "after entering the email registered</p> <p>Expected result: the login should be successful and the home page should appear</p> <p>steps to reproduce</p> <p>1-open the URL</p> <p>2-click on the "login button" --> enter email "jamal@yahoo.com" & password "0776105488"</p>	
<p>[enhancement] When enter an invalid email , the validation message should be "the email or password wrong" login</p> <p>Actual result: when enter an invalid email , the validation message appear "Please correct the errors and try again. No customer account found"</p> <p>Expected result: When enter an invalid email , the validation message should be "the email or password wrong"</p> <p>steps to reproduce</p> <p>1-open the URL</p> <p>2-click on the "login button" --> enter email "doa@yahoo.com" & password "0776105488"</p>	

[Bug] the forgot password page opened after logging in | login

Actual result:

when the user clicks on the " forgot password " and then clicks on the "login tab" and enter valid info , the forgot password opened

Expected result:

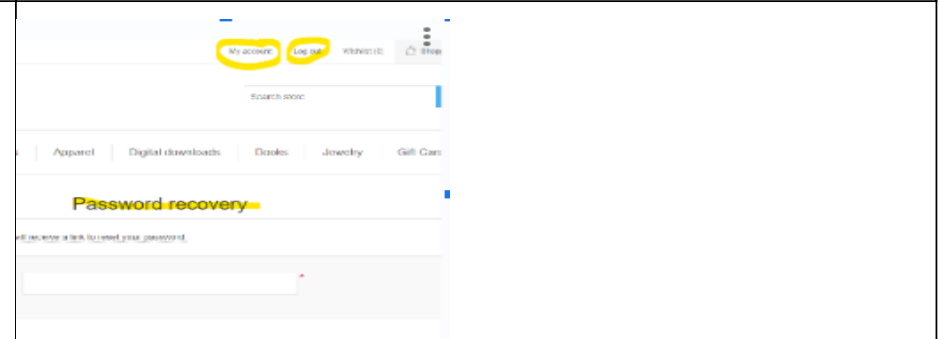
when the user clicks on the " forgot password " and then clicks on the "login tab" and enter valid info , the home page should be opened

steps to reproduce

1-open the URL

2-click on the "login" --> click on the "fordot password"

3-click on the "login tab" --> enter valid doaa@yahoo.com & "0776105488"



[Bug] The toast message does not appear after deleting the item from the cart | shopping cart

Actual result:

once the user deletes the item from the cart, the toast message does not appear

Expected result:

once the user deletes the item from the cart, the toast message appears" the item deleted successfully "

steps to reproduce

1-open the URL

2-click on the "login"

click on the "login tab" --> enter valid doaa@yahoo.com & "0776105488"



[Bug] The number of items displayed does not match the number is selected from the drop-down list

Actual result:

The number of items displayed does not match the number is selected from the drop-down list

Expected result:

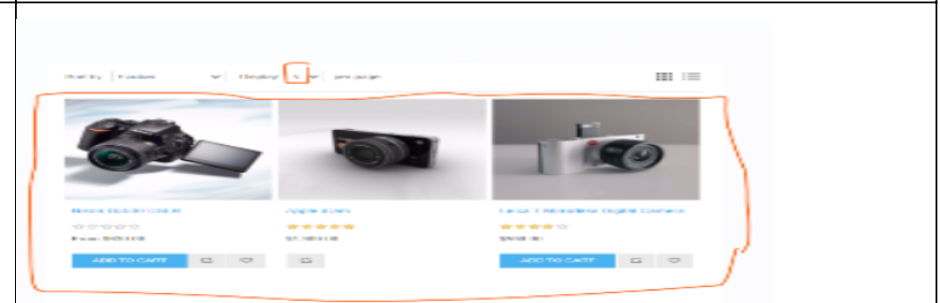
The number of items displayed should be match the number is selected from the drop-down list

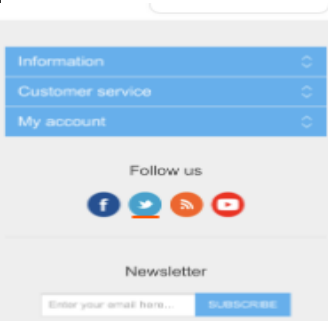
steps to reproduce

1-open the URL

2-click on the "login" --> click on the "forgot password"

3-click on the "login tab" --> enter valid doaa@yahoo.com & "0776105488"



<p>[Bug] the confirm logout pop-up does not appear after clicking on the logout button</p> <p>Actual result:</p> <p>the confirm logout pop-up does not appear after clicking on the logout button</p> <p>Expected result:</p> <p>"</p> <p>the confirm logout pop-up should be appeared after clicking on the logout button</p> <p>steps to reproduce</p> <p>1-open the URL</p> <p>2-click on the "login" --> click on the "forgot password"</p> <p>3-click on the "login tab" --> enter valid doaa@yahoo.com & "0776105488"</p> <p>4-click on the "logout button"</p>	
<p>[Bug] [Mobile view] the page reloaded after clicking on the "favorite button"</p> <p>Actual result:</p> <p>once thr user clicks on the "favorite button" the page is refreshed</p> <p>Expected result:</p> <p>"</p> <p>once thr user clicks on the "favorite button" the taost message should be appeared " the item added to favorite "</p> <p>steps to reproduce</p> <p>1-open the URL</p> <p>2-click on the "login" --> click on the "forgot password"</p> <p>3-click on the "login tab" --> enter valid doaa@yahoo.com & "0776105488"</p> <p>4-click on the "favoritet button"</p>	
<p>[UI issue] the Twitter icon should be changed to"X"</p> <p>Actual result:</p> <p>the twitter icon appear on the old updated</p> <p>Expected result:</p> <p>"</p> <p>the Twitter icon should be changed to"X"</p> <p>steps to reproduos</p> <p>1-open the URL</p> <p>2-click on the "login" --> click on the "forgot password"</p> <p>3-click on the "login tab" --> enter valid doaa@yahoo.com & "0776105488"</p> <p>4-click on the "favoritet button"</p>	

[Bug] The error message "please select RAM" appears once added the item to the favorite

Actual result:

The error message "please select RAM" appears once added the item to the favorite

Expected result:

The error message "please select RAM" should be appears once added the item to the cart

steps to reproduos

1-open the URL

2-click on the "login" --> click on the "forgot password"

3-click on the "login tab" --> enter valid doaa@yahoo.com & "0776105488"

4-click on the "favoritet button"

[Bug][Mobile view] once clicks on the "favorite button" the details page opened |home page

Actual result:

once clicks on the "favorite button" the details page opened

Expected result:

once clicks on the "favorite button" the toast message "the item added to favorure "

steps to reproduos

1-open the URL

2-click on the "login" --> click on the "forgot password"

3-click on the "login tab" --> enter valid doaa@yahoo.com & "0776105488"

4-click on the "favoritet button"

[UI issue] When the text is more than line, the text should be shown as two lines or appear 3 points |detail page

Actual result:

When the text is more than line, the text shown uncompleteted

Expected result:

When the text is more than line, the text should be shown as two lines or appear 3 points

steps to reproduos

1-open the URL

2-click on the "login" --> click on the "forgot password"

3-click on the "login tab" --> enter valid doaa@yahoo.com & "0776105488"

4-click on the "favoritet button"

[Bug] The validation message "enter valid email " without clicking on the subscribe field

Actual result:

The validation message "enter valid email " without clicking on the subscribe field

Expected result:

the feild should be appear without message

steps to reproduce

1-open the URL

2-click on the "login" --> click on the "forgot password"

3-click on the "login tab" --> enter valid doaa@yahoo.com & "0776105488"

4-click on the "favoritet button"



<p>[Bug] When clicking on the "apply coupon" the page is refreshed details page</p> <p>Actual result:</p> <p>When clicking on the "apply coupon" the page is refreshed</p> <p>Expected result:</p> <p>When clicking on the "apply coupon" the error message should be appear</p> <p>steps to reproduce</p> <p>1-open the URL</p> <p>2-click on the "login" --> click on the "forgot password"</p> <p>3-click on the "login tab" --> enter valid doaa@yahoo.com & "0776105488"</p> <p>4-click on the "apply coupon"</p>	<div>Copyright © 2023 magCommerce demo store. All rights reserved. Powered by magCommerce</div>
<p>[Bug] The coupon code" message shows under the gift card field details</p> <p>Actual result:</p> <p>" The coupon code "message shows under the gift card field</p> <p>Expected result:</p> <p>"The coupon code "message sould be shown under the coupon code field</p> <p>steps to reproduce</p> <p>1-open the URL</p> <p>2-click on the "login" --> click on the "forgot password"</p> <p>3-click on the "login tab" --> enter valid doaa@yahoo.com & "0776105488"</p> <p>4-click on the "apply coupon"</p>	<div><div>demo.magecommerce.com</div><div>Gift wrapping: Yes (+\$10.00)</div><div><div>Discount Code</div><div>Enter your coupon here</div><div><input type="text"/></div><div>APPLY COUPON</div></div><div><div>Gift Cards</div><div>Enter gift card code</div><div><input type="text"/></div><div>ADD GIFT CARD</div></div><div><div>The coupon code you entered could not be applied to your order</div></div><div><div>Sub-Total: \$2,730.00</div><div>Shipping: \$0.00</div><div>Tax: \$0.00</div><div>Total: \$2,730.00</div></div><div><div><input type="checkbox"/> I agree with the terms of service and I adhere to them unconditionally view it</div><div>CHECKOUT</div></div></div>