

Dimas Bagas A 2D

12409031030093

Dapur Cak Rusdi

UAS INFRASTRUKTUR TIK 2D



TOPIC DISCUSS

Deskripsi

Tampilan dan Proses

Deskripsi

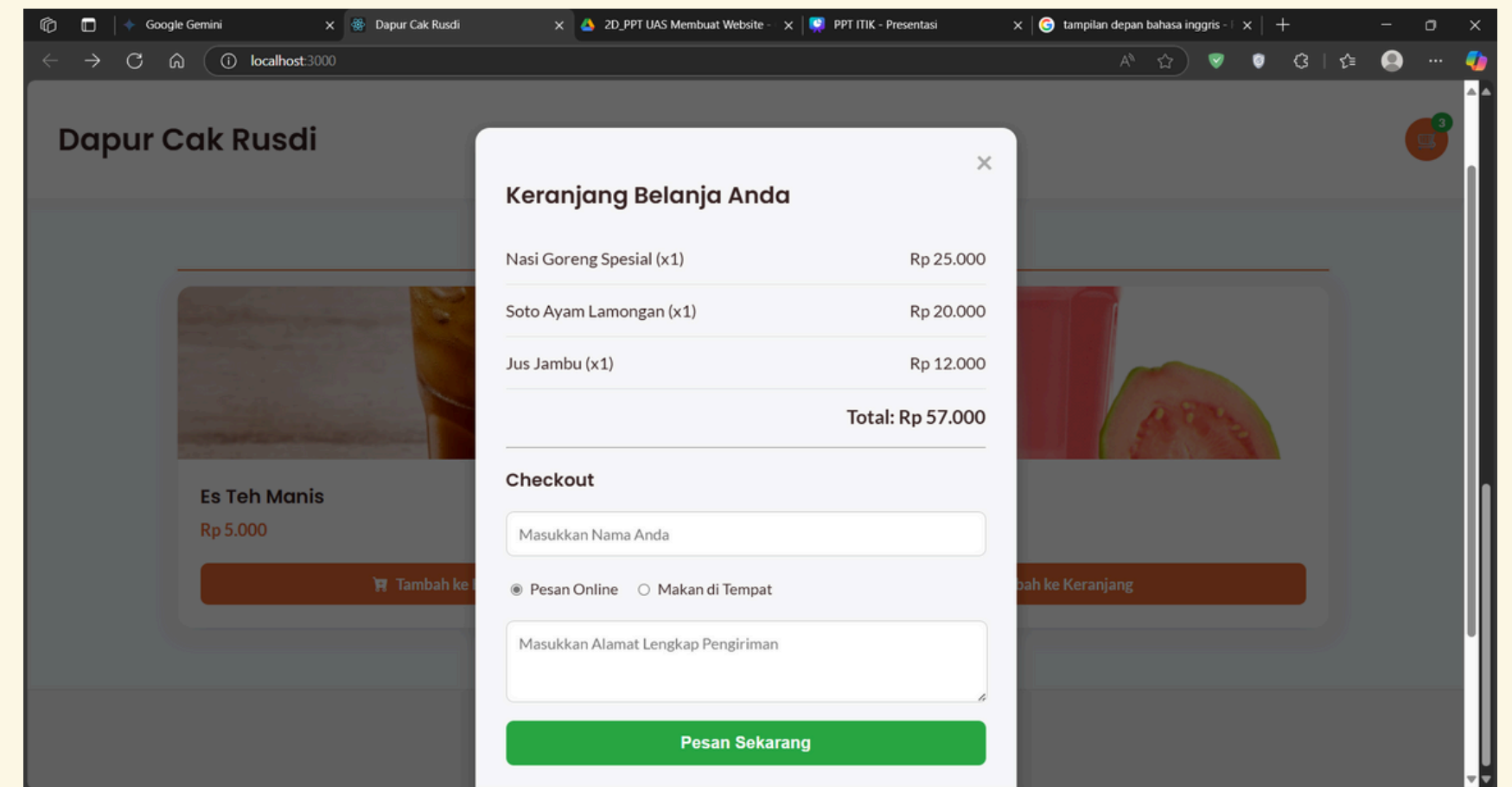
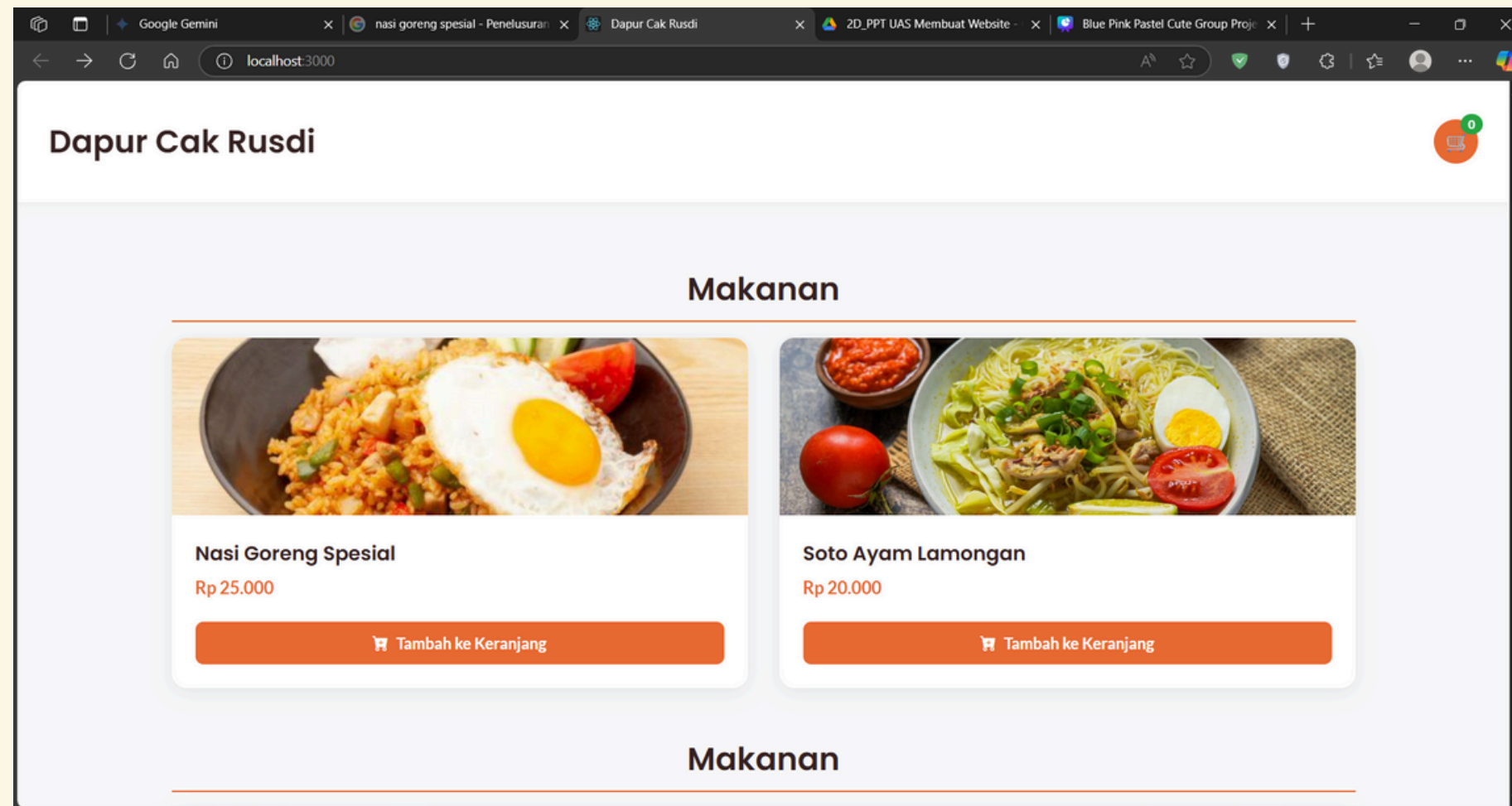
Nama Proyek : **Aplikasi Pemesanan Makanan “Dapur Cak Rusdi”**

Tujuan Pembuatan : **Mempermudah pelanggan dan penjual untuk pengelolaan dan bertransaksi dalam sebuah website**

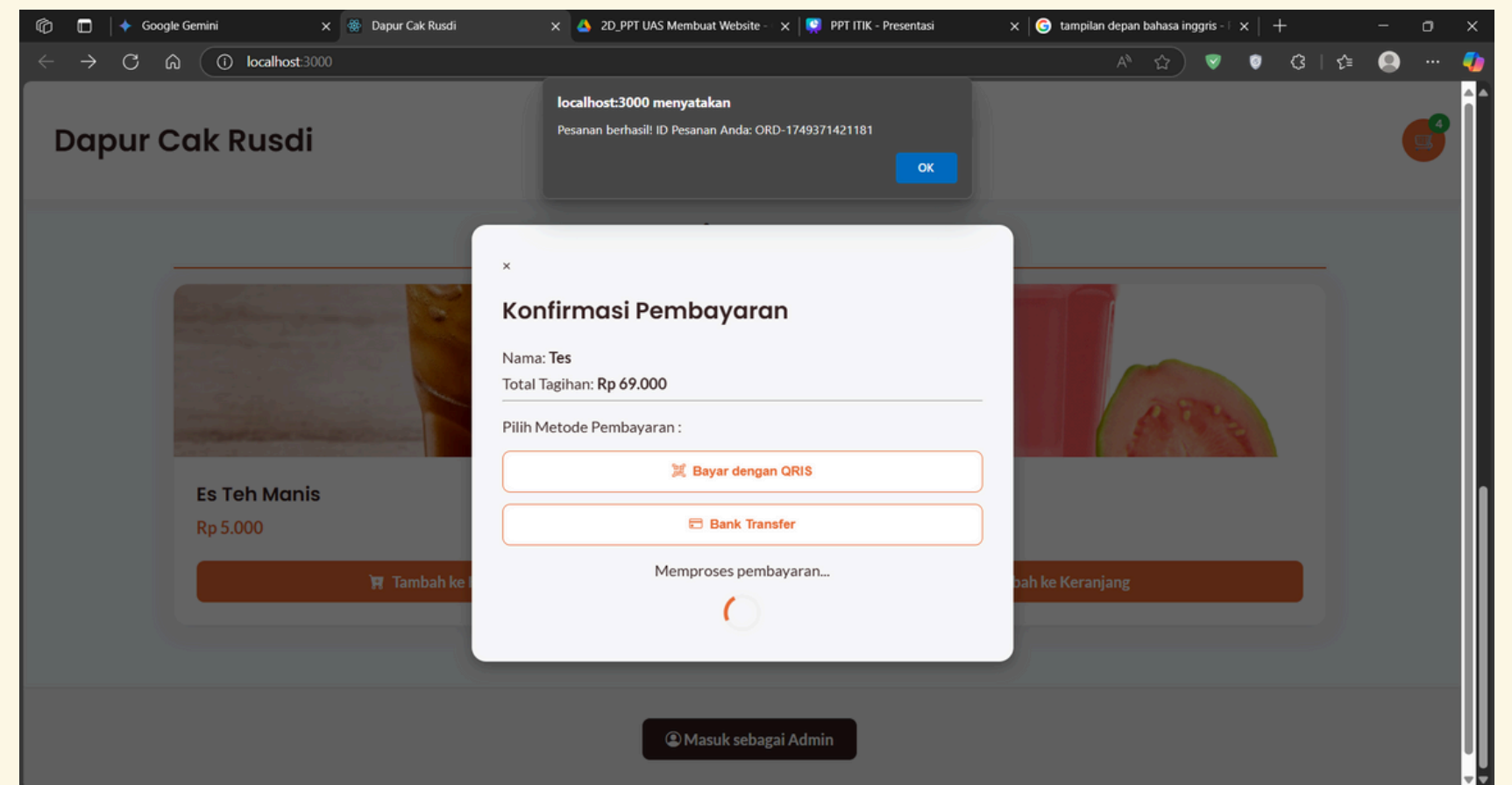
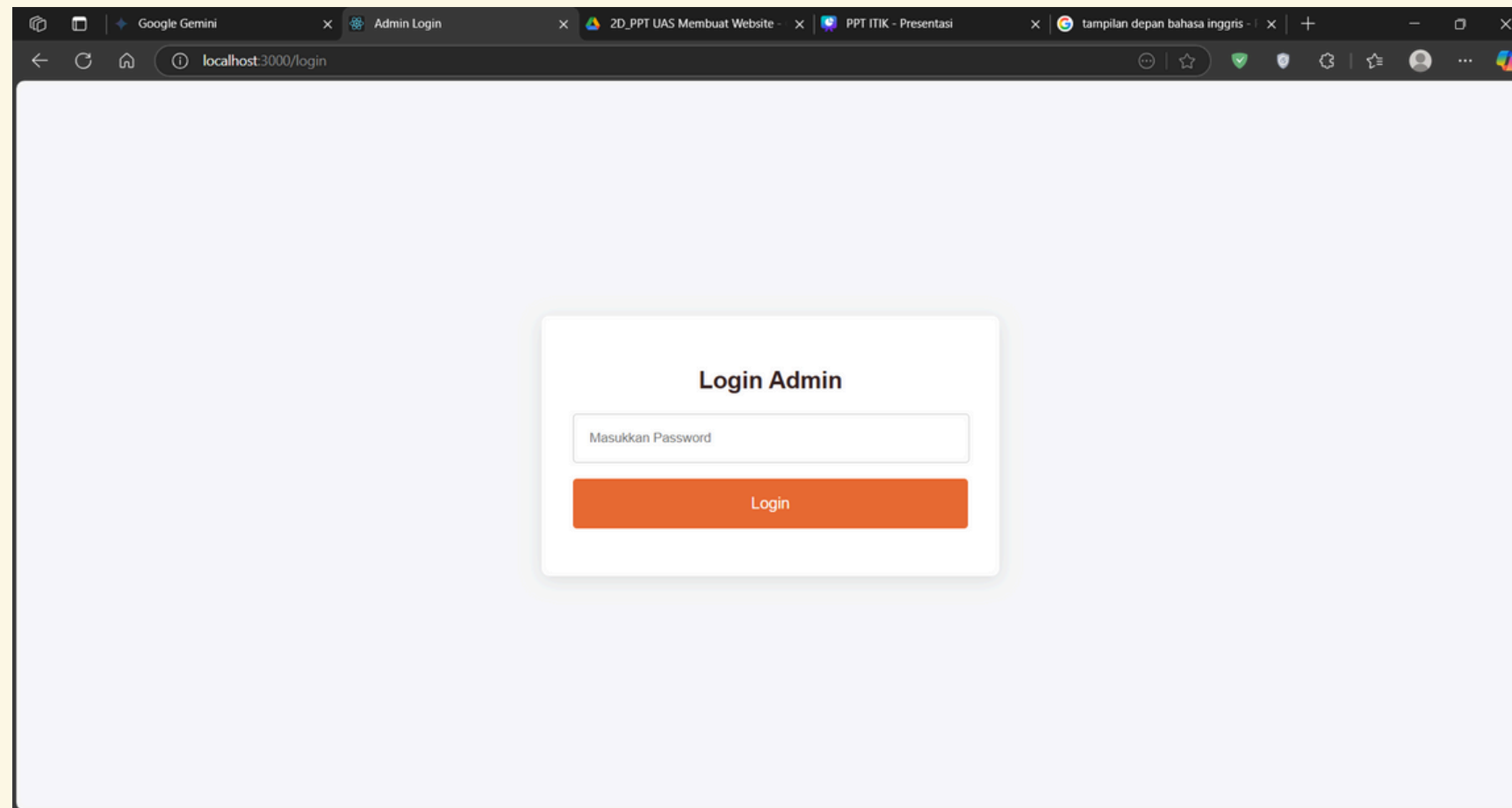
TOOLS



TAMPILAN AWAL DAN KERANJANG BELANJA



TAMPILAN ADMIN LOGIN ADMIN DAN KONFIRMASI PEMBAYARAN



TAMPILAN DASBOAR ADMIN

Dashboard Admin

Tambah / Edit Menu

Tambah Menu

Daftar Menu

Nama	Harga	Kategori	Aksi	
Nasi Goreng Spesial	Rp 25.000	Makanan	<div><div><div></div>Edit</div></div>	<div><div><div></div>Hapus</div></div>
Sate Ayam Madura	Rp 30.000	Makanan	<div><div><div></div>Edit</div></div>	<div><div><div></div>Hapus</div></div>
Soto Ayam Lamongan	Rp 20.000	Makanan	<div><div><div></div>Edit</div></div>	<div><div><div></div>Hapus</div></div>
Es Teh Manis	Rp 5.000	Minuman	<div><div><div></div>Edit</div></div>	<div><div><div></div>Hapus</div></div>
Jus Jambu	Rp 12.000	Minuman	<div><div><div></div>Edit</div></div>	<div><div><div></div>Hapus</div></div>

TAMPILAN PESANAN YANG MASUK

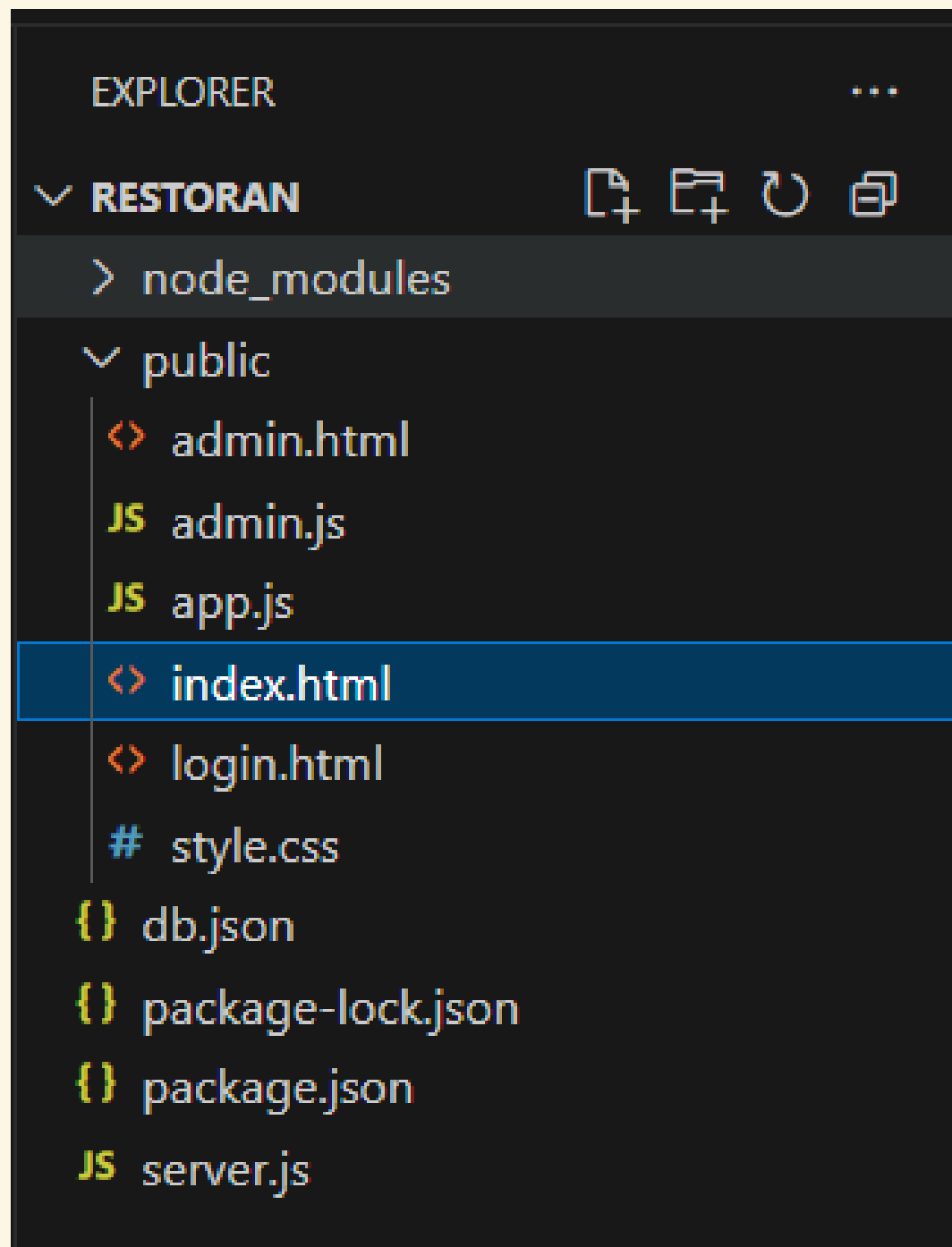
Daftar Pesanan Masuk

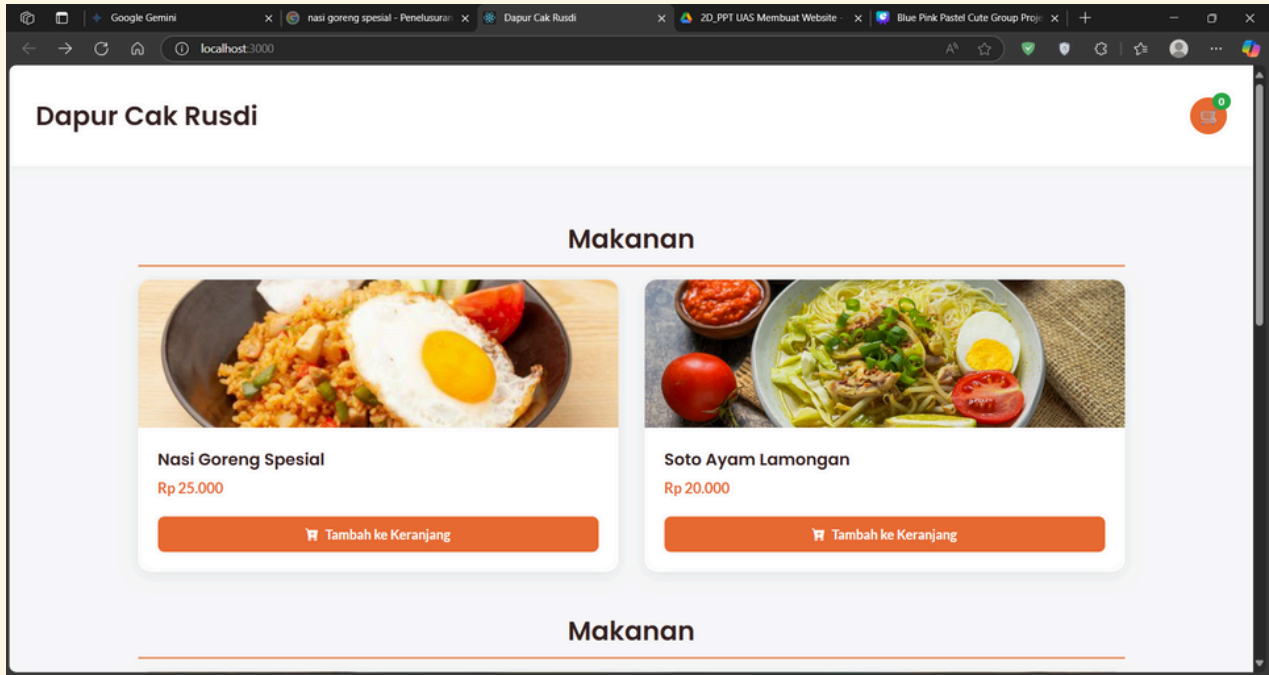
ID Pesanan	Pelanggan	Detail Pesanan	Total	Status	Tanggal		
ORD-1749362946206	Farros	<ul style="list-style-type: none">Soto Ayam Lamongan (x1)Jus Jambu (x1)	Rp 32.000	Alamat: Jalan Bogor 2	Lunas	baru	8 Jun 2025, 13.09
ORD-1749371421181	Tes	<ul style="list-style-type: none">Nasi Goreng Spesial (x1)Soto Ayam Lamongan (x1)Jus Jambu (x2)	Rp 69.000	Alamat: Komplek Bintaro sektor 9	Lunas	baru	8 Jun 2025, 15.30

IMPLEMENTASI KODE



Susunan Folder dan File Proyek



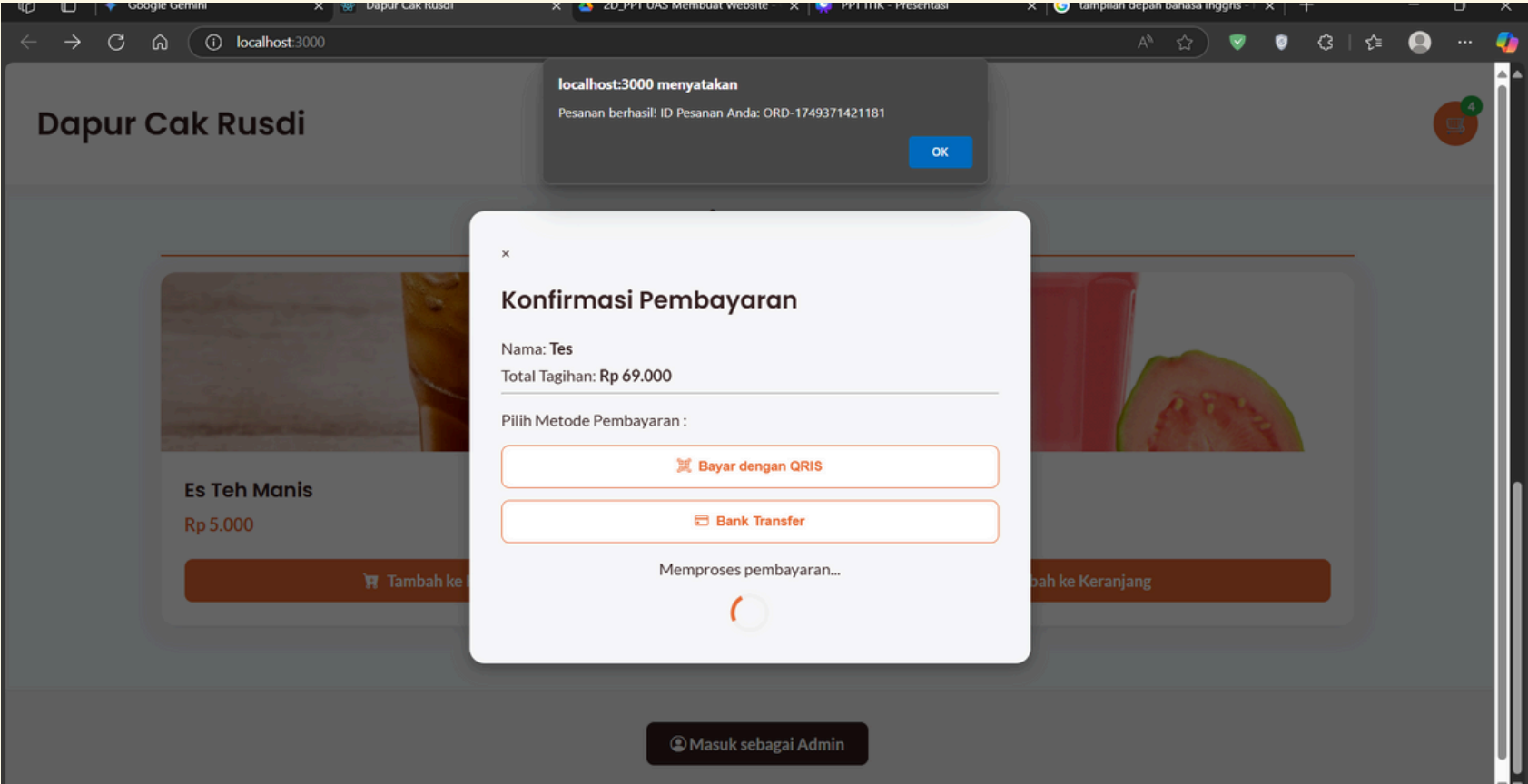


```
1 <!DOCTYPE html>
2 <html lang="id">
3 <head>
4   <meta charset="UTF-8">
5   <meta name="viewport" content="width=device-width, initial-scale=1.0">
6   <title>Dapur Cak Rusdi</title>
7   <link rel="preconnect" href="https://fonts.googleapis.com">
8   <link href="https://fonts.googleapis.com/css2?family=Poppins:wght@600&family=Lato:wght@400;700&display=swap" rel="stylesheet">
9   <link rel="stylesheet" href="style.css">
10  <link rel="stylesheet" href="https://cdn.jsdelivr.net/npm/bootstrap-icons@1.11.3/font/bootstrap-icons.min.css">
11 </head>
12 <body>
13   <header>
14     <h1>Dapur Cak Rusdi</h1>
15     <div class="cart-icon">
16       <span id="cart-count">0</span>
17     </div>
18   </header>
19
20   <main>
21     <div id="menu-container" class="menu-container">
22     </div>
23   </main>
24
25   <div id="cart-modal" class="modal">
26     <div class="modal-content">
27       <span class="close-button">&times;</span>
28       <h2>Keranjang Belanja Anda</h2>
29       <div id="cart-items"></div>
30       <p class="total">Total: Rp <span id="cart-total">0</span></p>
31       <hr>
32       <h3>Checkout</h3>
33       <form id="checkout-form">
34         <input type="text" id="customer-name" placeholder="Masukkan Nama Anda" required>
35
```

```
36     <div class="order-type-group">
37       <label><input type="radio" name="order-type" value="online" checked> Pesan Online</label>
38       <label><input type="radio" name="order-type" value="dine-in"> Makan di Tempat</label>
39     </div>
40
41     <div id="address-input-group">
42       <textarea id="customer-address" placeholder="Masukkan Alamat Lengkap Pengiriman" rows="3" required></textarea>
43     </div>
44
45     <div id="table-input-group" style="display: none;">
46       <input type="text" id="table-number" placeholder="Masukkan Nomor Meja">
47     </div>
48
49     <button type="submit">Pesan Sekarang</button>
50   </form>
51   <div id="order-status"></div>
52 </div>
53 </div>
54
55 <div id="payment-modal" class="modal">
56   <div class="modal-content">
57     <span class="close-payment-button">&times;</span>
58     <h2>Konfirmasi Pembayaran</h2>
59     <div class="order-summary">
60       <p>Nama: <strong id="summary-name"></strong></p>
61       <p>Total Tagihan: <strong id="summary-total"></strong></p>
62     </div>
63     <hr>
64     <p>Pilih Metode Pembayaran :</p>
65     <div class="payment-methods">
66       <button class="payment-btn" data-method="QRIS"><i class="bi bi-qrcode"></i> Bayar dengan QRIS</button>
67       <button class="payment-btn" data-method="Bank Transfer"><i class="bi bi-credit-card"></i> Bank Transfer</button>

```

html



```
25 <div id= "cart-modal" class="modal">
26   <div class="modal-content">
27     <span class="close-button">&times;</span>
28     <h2>Keranjang Belanja Anda</h2>
29     <div id="cart-items"></div>
30     <p class="total">Total: Rp <span id="cart-total">0</span></p>
31     <hr>
32     <h3>Checkout</h3>
33     <form id="checkout-form">
34       <input type="text" id="customer-name" placeholder="Masukkan Nama Anda" required>
35
36       <div class="order-type-group">
37         <label><input type="radio" name="order-type" value="online" checked> Pesan Online</label>
38         <label><input type="radio" name="order-type" value="dine-in"> Makan di Tempat</label>
39       </div>
40
41       <div id="address-input-group">
42         <textarea id="customer-address" placeholder="Masukkan Alamat Lengkap Pengiriman" rows="3" required></textarea>
43       </div>
44
45       <div id="table-input-group" style="display: none;">
46         <input type="text" id="table-number" placeholder="Masukkan Nomor Meja">
47       </div>
48
49       <button type="submit">Pesan Sekarang</button>
50     </form>
51     <div id="order-status"></div>
52   </div>
53 </div>
54
55 <div id="payment-modal" class="modal">
56   <div class="modal-content">
57     <span class="close-payment-button">&times;</span>
58     <h2>Konfirmasi Pembayaran</h2>
```

html

```
{
  "orderId": "ORD-1749371421181",
  "customerName": "Tes",
  "items": [
    {
      "id": 1,
      "name": "Nasi Goreng Spesial",
      "price": 25000,
      "quantity": 1
    },
    {
      "id": 3,
      "name": "Soto Ayam Lamongan",
      "price": 20000,
      "quantity": 1
    },
    {
      "id": 1749359951679,
      "name": "Jus Jambu",
      "price": 12000,
      "quantity": 2
    }
  ],
  "total": 69000,
  "orderType": "online",
  "locationInfo": "Komplek Bintaro sektor 9\n",
  "paymentStatus": "paid",
  "status": "baru",
  "createdAt": "2025-06-08T08:30:21.181Z"
```

Dashboard Admin

Tambah / Edit Menu

Nama Menu
Harga
URL Gambar
Kategori (contoh: Makanan Berat)
<button>Tambah Menu</button>

Daftar Menu

Nama	Harga	Kategori	Aksi
Nasi Goreng Spesial	Rp 25.000	Makanan	<button>Edit</button> <button>Hapus</button>
Sate Ayam Madura	Rp 30.000	Makanan	<button>Edit</button> <button>Hapus</button>
Soto Ayam Lamongan	Rp 20.000	Makanan	<button>Edit</button> <button>Hapus</button>

html

```
21 </menu>
22 <body>
23   <main>
24     <h1>Dashboard Admin</h1>
25
26     <h2>Tambah / Edit Menu</h2>
27     <form id="menu-form">
28       <input type="hidden" id="menu-id">
29       <input type="text" id="menu-name" placeholder="Nama Menu" required>
30       <input type="number" id="menu-price" placeholder="Harga" required>
31       <input type="text" id="menu-image" placeholder="URL Gambar" required>
32       <input type="text" id="menu-category" placeholder="Kategori (contoh: Makanan Berat)" required>
33       <button type="submit"><i class="bi bi-plus-circle-fill"></i> Tambah Menu</button>
34     </form>
35
36     <hr style="margin: 3rem 0;">
37
38     <h2>Daftar Menu</h2>
39     <table id="menu-table">
40       <thead>
41         <tr>
42           <th>Nama</th>
43           <th>Harga</th>
44           <th>Kategori</th>
45           <th>Aksi</th>
46         </tr>
47       </thead>
48       <tbody id="menu-table-body">
49       </tbody>
50     </table>
51     <hr style="margin: 3rem 0;">
52
53     <h2>Daftar Pesanan Masuk</h2>
54     <table id="order-table">
55       <thead>
56         <tr>
57           <th>ID Pesanan</th>
58           <th>Pelanggan</th>
59           <th>Detail Pesanan</th>
60           <th>Total</th>
61           <th>Alamat / Meja</th>
62           <th>Status Bayar</th> <th>Status Pesanan</th>
63           <th>Tanggal</th>
64         </tr>
65       </thead>
66       <tbody id="order-table-body">
67       </tbody>
68     </table>
69   </main>
70
71   <script src="admin.js"></script>
72 </body>
73 </html>
```

STYLING CSS



```

1  /* --- PONDASI & VARIABEL WARNA --- */
2  :root {
3      --primary-color: #E86A33; /* Warna oranye yang hangat */
4      --secondary-color: #362222; /* Warna coklat tua untuk teks */
5      --background-color: #F8F9FA;
6      --surface-color: #FFFFFF;
7      --success-color: #28A745;
8      --font-heading: 'Poppins', sans-serif;
9      --font-body: 'Lato', sans-serif;
10 }
11
12 /* --- GAYA UMUM --- */
13 body {
14     font-family: var(--font-body);
15     margin: 0;
16     background-color: var(--background-color);
17     color: var(--secondary-color);
18 }
19
20 h1, h2, h3 {
21     font-family: var(--font-heading);
22     color: var(--secondary-color);
23 }

```

:root:

Mendefinisikan tema warna & jenis font utama untuk seluruh aplikasi.

body, h1-h3:

Mengatur gaya dasar untuk latar belakang, teks, dan semua judul.


```

26  header {
27      background-color: var(--surface-color);
28      color: var(--primary-color);
29      padding: 1rem 2rem;
30      display: flex;
31      justify-content: space-between;
32      align-items: center;
33      box-shadow: 0 2px 10px rgba(0,0,0,0.05);
34      position: sticky;
35      top: 0;
36      z-index: 10;
37  }
38
39  .cart-icon {
40      position: relative;
41      cursor: pointer;
42      font-size: 1.2rem;
43      background-color: var(--primary-color);
44      color: white;
45      width: 45px;
46      height: 45px;
47      border-radius: 50%;
48      display: flex;
49      justify-content: center;
50      align-items: center;
51      transition: transform 0.2s ease;
52  }
53

```

header:

Mendesain bar navigasi atas yang menempel (sticky).

.cart-icon & #cart-count:

Memberi gaya pada ikon keranjang belanja dan angka notifikasinya.

```

92  .category-title {
93    width: 100%;
94    grid-column: 1 / -1;
95    margin-top: 2rem;
96    margin-bottom: 0;
97    border-bottom: 2px solid var(--primary-color);
98    padding-bottom: 0.5rem;
99    font-size: 2rem;
100 }
101
102 .menu-grid-container {
103   display: grid;
104   grid-template-columns: repeat(auto-fit, minmax(250px, 1fr));
105   gap: 2rem;
106   width: 100%;
107 }
108
109 .menu-item {
110   background-color: var(--surface-color);
111   border-radius: 15px;
112   box-shadow: 0 4px 20px rgba(0,0,0,0.08);
113   overflow: hidden;
114   display: flex;
115   flex-direction: column;
116   transition: transform 0.3s ease, box-shadow 0.3s ease;
117 }
118

```

.category-title:

Memberi gaya pada judul setiap kategori menu (misal: "Makanan Berat").

.menu-grid-container:

Mengatur tata letak grid yang rapi untuk semua kartu menu di dalam satu kategori.

.menu-item:


Mendesain tampilan setiap kartu produk, termasuk bayangan, sudut melengkung, dan efek hover saat disentuh.


```
260 .site-footer {
261   text-align: center;
262   padding: 2rem;
263   margin-top: 2rem;
264   background-color: #f0f0f0; /* Warna latar belakang at
265   border-top: 1px solid #e0e0e0;
266 }
267
268 .admin-login-button {
269   display: inline-block;
270   padding: 0.75rem 1.5rem;
271   background-color: var(--secondary-color); /* Warna cokl
272   color: white;
273   font-family: var(--font-body);
274   font-weight: bold;
275   text-decoration: none;
276   border-radius: 8px;
277   transition: background-color 0.3s ease, transform 0.2s
278 }
```

.site-footer & .admin-login button:
Memberi gaya pada area footer di bagian bawah halaman dan tombol "Masuk sebagai Admin".



Any Question?





Thank You