

LAPORAN PRAKTIKUM PEMROGRAMAN WEB



Disusun oleh:

Nama: Dio Dimas Ramadhan

NIM : 2170234029

**FAKULTAS TEKNIK
PRODI TEKNIK INFORMATIKA
UNIVERSITAS KRISNADWIPAYANA
2022**

PERTEMUAN 1

LATIHAN

Latihan 14

```
<html>
<head>
  <title> Menyisipkan Elemen Berupa Text </title>
</head>
<body>
  <font type="arial black" font size="6"> Data Diri </font>
  <br> </br>
  <font type="arial" size="5">
    nama: <input type="text" name="nama">
    <br>
    <br>
    nim : <input type="text" name="nim" value="" maxlength="9" size="9">
  </font>
</body>
</html>
```

Data Diri

nama:

nim :

Latihan 15

```
<html>
<head>
  <title>Input Password</title>
</head>
<body>
  Password:<input type="password" name="name" size="11" maxlength="9">
</body>
</html>
```

Password:

Latihan 16

```
<!DOCTYPE html>
<html>
<head>
  <title>Penggunaan Radio Button</title>
</head>
```

```
<body>
  Jenis Kelamin:
  <br>
  <input type="radio" name="jenis_kelamin" value="L">Laki-laki
  <br>
  <input type="radio" name="jenis_kelamin" value="P">Perempuan
  <br>

</body>

</html>
```

Jenis Kelamin:

- ☐ Laki-laki
☐ Perempuan

Latihan 17

```
<html>
<head>
  <title>Penggunaan Check Box</title>
</head>
<body>
  Sebutkan Hobi Anda, boleh lebih dari satu:
  <br>
  <input type="checkbox" name="hobi_1" value="Menonton">Menonton
  <br>
  <input type="checkbox" name="hobi_2" value="Bermain Game">Bermain Game
  <br>
  <input type="checkbox" name="hobi_3" value="Belanja">Belanja
  <br>
  <input type="checkbox" name="hobi_4" value="Memancing">Memancing
  <br>
  <input type="checkbox" name="hobi_5" value="Olahraga">Olahraga
  <br>
</body>
</html>
```

Sebutkan Hobi Anda, boleh lebih dari satu:

- ☒ Menonton
☐ Bermain Game
☐ Belanja
☒ Memancing
☐ Olahraga

Latihan 18

```
<html>
<head>
  <title>Konfigurasi Button</title>
</head>
<body>
  <form>
    <input type="submit" name="Submit" value="Kirim">
    <input type="reset" name="Reset" value="Ulangi">
    <input type="button" name="Cancel" value="Batal">
    <input type="image" name="Gambar" img src="logo_unkris.png" width="194" height="90">
  </form>
</body>
</html>
```



Latihan 19

```
<html>
<head>
  <title>Membuat Text Area</title>
</head>
<body>
  Deskripsi Diri:
  <br>
  <textarea name="deskripsi" cols="45" rows="5" align="center">Tuliskan
deskripsi singkat anda.</textarea>
</body>
</html>
```

Deskripsi Diri:

Tuliskan deskripsi singkat anda.

Latihan 20

```
<html>
<head>
  <title>Menggunakan Menu Dropdown</title>
</head>
```

```

<body>
  </img>
  <br>
  Silahkan pilih orientasi minat:
  <br>
  <select name="Orientasi Minat">
    <option value="dg">Design Grafis</option>
    <option value="pj">Programmer Java</option>
    <option value="sa">Sistem Analis</option>
    <option value="ds">Dagelan Saja</option>
  </select>
  <br>
  <br>
  <select name="Orientasi Kemauan" multiple>
    <option value="dg">Design Grafis</option>
    <option value="pj">Programmer Java</option>
    <option value="sa">Sistem Analis</option>
    <option value="aj">Ahli Jaringan</option>
    <option value="it">Trainer IT</option>
    <option value="ds">Dagelan Saja</option>
  </select>
</body>
</html>

```

Silahkan pilih orientasi minat:

Design Grafis ▼

Design Grafis
 Programmer Java
 Sistem Analis
 Ahli Jaringan

TUGAS

Design Form HTML

```
<!DOCTYPE html>
<html>
<head>
  <title>Tugas 1</title>
</head>
<body>
  <h1><!DOCTYPE html>
<html>
<head>
  <title>Tugas 1 - Form HTML</title>
</head>
<body>
  <h1>Form HTML</h1>
  <p>
    Name: <input type="text" name="name">
  <p>
    Gender: <input type="radio" name="jenis_kelamin" value="M">Man
    <input type="radio" name="jenis_kelamin" value="W">Woman
  <p>
    Address: <input type="text" name="address">
  <p>
    Country:
    <select name="country">
      <option value="indonesia">Indonesia</option>
      <option value="malaysia">Malaysia Java</option>
      <option value="filipina">Filipina</option>
      <option value="vietnam">Vietnam</option>
    </select>
  <p>
    Email: <input type="email" name="email">
  <p>
    Photo: <input type="text" name="namafile"><input type="button"
id="Browse" value="Browse" onclick="document.getElementById('file').click()"
/>
    <input type="file" style="display:none;" id="file" name="file" />
  </p>
  <p>
    Comment: <textarea style="width:30em;height: 10em;"></textarea><input
type="button" value="Submit">
  </p>
  Form Registrasi
</body>
</html>
```

Form HTML

Name:

Gender: ☐ Man ☐ Woman

Address:

Country: ▾

Email:

Photo:

Comment:

Form Registrasi

PERTEMUAN 2

LATIHAN

- Tidak ada latihan

TUGAS

tugas.html

```
<!DOCTYPE html>
<html>

<head>
  <style>
    body{font-family: 'Fira Sans', sans-serif;color:rgb(120, 120, 120);}
    ul {list-style-type: none;
        margin: 0;
        padding: 0;
        overflow: hidden;
        background-color: rgb(236, 115, 33);
    }
    li {float: left;}
    li a {
        display: block;
        color: white;
        text-align: center;
        padding: 14px 16px;
        text-decoration: none;
    }
    li a:hover {background-color: rgb(231, 165, 41);}
    td {
        color: rgb(120, 120, 120);
        background-color: rgba(244, 244, 244, 0.3);
        border-width: 1px;
        border-style: solid;
        border-color: rgb(244, 244, 244, 0.3);
        font-size: 9pt;
        padding-top: 10px;
        padding-right: 10px;
        padding-bottom: 10px;
        padding-left: 10px;
        font-size: 12pt
    }
    td.atas {
        color: rgb(120, 120, 120);
        background-color: #f2efef;
        border-width: 1px;
        border-style: solid;
        border-color: #f2efef;
```



```

        font-size: 9pt;
        font-weight: bold;
        padding-top: 5px;
        padding-right: 5px;
        padding-bottom: 5px;
        padding-left: 5px;
        text-align: center;
    }
    td.bawah {
        color: rgb(120, 120, 120);
        background-color: #f2efef;
        border-width: 1px;
        border-style: solid;
        border-color: #f2efef;
        font-size: 9pt;
        font-weight: bold;
        padding-top: 5px;
        padding-right: 5px;
        padding-bottom: 5px;
        padding-left: 5px;
        text-align: center;
    }
    td.foot{
        color: #666666;
        margin-top: 40px;
        font-size: 12px;
        text-align: center;
        background-color: #f2efef;
    }

    tr.text_tengah{text-align: center;}

</style>
</head>
<body>
    <table width="100%">
        <thead>
            <th class="menu" colspan="2">
                <ul>
                    <li><a class="active" href="tugas.html">Home</a></li>
                    <li><a href="pendidikan.html">Pendidikan</a></li>
                    <li><a href="jadwal.html">Jadwal Kuliah</a></li>
                    <li><a href="aktivitas.html">Aktivitas</a></li>
                </ul>
            </th>
        </thead>
        <tbody>
            <tr>

```

```

88 | <tr>
89 | | <td class="atas"><h1>Selamat datang di official website Kami</h1></td>
90 | </tr>
91 | <tr class="text_tengah">
92 | | <td colspan="2"><h3>Perkenalkan :</h3></td>
93 | </tr>
94 | <tr class="text_tengah">
95 | | <td></td>
96 | </tr>
97 | <tr><td align="center"><table width="50%">
98 | <tr><td align="right" width="50%">Nama</td><td width="50%">: Dio Dimas Ramadhan</td>
99 | </tr><tr><td align="right">NIM</td><td>: 2170234029</td>
100 | </tr><tr><td align="right">Kelas</td><td>: P2K</td>
101 | </tr><tr><td align="right">Program Studi</td><td>: Teknik Informatika</td>
102 | </tr><tr><td align="right">Mata Kuliah</td><td>: Praktek Pemrograman Web</td>
103 | </tr><tr><td align="right">Univ.</td><td>: Fak. Tek. UNKRIS</td>
104 | </tr></table><br></td>
105 | </tr>
106 | <tr>
107 | | <td class="foot">CopyRight @ Nov 2022 - Dio Dimas Ramadhan - 2170234029<br>Teknik Informatika - UNKRI
108 | </tr>
109 |
110 | </tbody>
111 | </table>
112 |
113 | </body>
114 |
115 | </html>

```

[Home](#)
[Pendidikan](#)
[Jadwal Kuliah](#)
[Aktivitas](#)

Selamat datang di official website Kami

Perkenalkan :



Nama : Dio Dimas Ramadhan

NIM : 2170234029

Kelas : P2K

Program Studi : Teknik Informatika

Mata Kuliah : Praktek Pemrograman Web

Univ. : Fak. Tek. UNKRIS

CopyRight @ Nov 2022 - Dio Dimas Ramadhan - 2170234029
 Teknik Informatika - UNKRIS
 All right reserved

pendidikan.html

```
<!DOCTYPE html>
<html>

<head>
  <style>
    body{font-family: 'Fira Sans', sans-serif;color:rgb(120, 120, 120);}
    ul {list-style-type: none;
        margin: 0;
        padding: 0;
        overflow: hidden;
        background-color: rgb(236, 115, 33);
    }
    li {float: left;}
    li a {
        display: block;
        color: white;
        text-align: center;
        padding: 14px 16px;
        text-decoration: none;
    }
    li a:hover {background-color: rgb(231, 165, 41);}
    td {
        color: rgb(120, 120, 120);
```

```

        background-color: rgba(244, 244, 244, 0.3);
        border-width: 1px;
        border-style: solid;
        border-color: rgb(244, 244, 244, 0.3);
        font-size: 9pt;
        padding-top: 10px;
        padding-right: 10px;
        padding-bottom: 10px;
        padding-left: 10px;
        font-size: 12pt
    }
    td.atas {
        color: rgb(120, 120, 120);
        background-color: #f2efef;
        border-width: 1px;
        border-style: solid;
        border-color: #f2efef;
        font-size: 9pt;
        font-weight: bold;
        padding-top: 5px;
        padding-right: 5px;
        padding-bottom: 5px;
        padding-left: 5px;
        text-align: center;
    }
    td.bawah {
        color: rgb(120, 120, 120);
        background-color: #f2efef;
        border-width: 1px;
        border-style: solid;
        border-color: #f2efef;
        font-size: 9pt;
        font-weight: bold;
        padding-top: 5px;
        padding-right: 5px;
        padding-bottom: 5px;
        padding-left: 5px;
        text-align: center;
    }
    td.foot{
        color: #666666;
        margin-top: 40px;
        font-size: 12px;
        text-align: center;
        background-color: #f2efef;
    }

    tr.text_tengah{text-align: center;}

```

```

</style>
</head>
<body>
  <table width="100%">
    <thead>
      <th class="menu" colspan="2">
        <ul>
          <li><a class="active" href="tugas.html">Home</a></li>
          <li><a href="pendidikan.html">Pendidikan</a></li>
          <li><a href="jadwal.html">Jadwal Kuliah</a></li>
          <li><a href="aktivitas.html">Aktivitas</a></li>
        </ul>
      </th>
    </thead>
    <tbody>
      <tr>
        <td class="atas"><h1>Pendidikan:</h1></td>
      </tr>
      <tr><td align="center">
        <br><table width="60%">
          <tr><td rowspan="5"></td><td align="right" width="50%">SD</td>
            <td width="50%">: SD N 01 Pagi Jakarta </td>
          </tr><tr><td align="right">SMP</td><td>: SMP N 78 Jakarta</td>
            <td align="right">SMA</td><td>: SMA N 5 Jakarta</td>
            <td align="right">D3</td><td>: UNIVERSITAS "BSI" Jakarta</td>
            <td align="right">Present</td><td>: Fak. Tek. UNKRIS</td>
          </tr></table><br></td>
      </tr>
    </tbody>
  </table>

```

```

    <br><table width="60%">
      <tr><td rowspan="5"></td><td align="right" width="50%">SD</td>
        <td width="50%">: SD N 01 Pagi Jakarta </td>
      </tr><tr><td align="right">SMP</td><td>: SMP N 78 Jakarta</td>
        <td align="right">SMA</td><td>: SMA N 5 Jakarta</td>
        <td align="right">D3</td><td>: UNIVERSITAS "BSI" Jakarta</td>
        <td align="right">Present</td><td>: Fak. Tek. UNKRIS</td>
      </tr></table><br></td>
    </tr>
    <tr>
      <td class="foot">CopyRight @ Des 2022 - Dio Dimas Ramadhan - 2170234029<br>Teknik Informatika - UNKRIS<br>All right reserve
    </tr>
  </tbody>
</table>
</body>
</html>

```

Home Pendidikan Jadwal Kuliah Aktivitas

Pendidikan:



SD	: SD N 01 Pagi Jakarta
SMP	: SMP N 78 Jakarta
SMA	: SMA N 5 Jakarta
D3	: UNIVERSITAS "BSI" Jakarta
Present	: Fak. Tek. UNKRIS

jadwal.html

```
<!DOCTYPE html>
<html>

<head>
  <style>
    body{font-family: 'Fira Sans', sans-serif;color:rgb(120, 120, 120);}
    ul {list-style-type: none;
        margin: 0;
        padding: 0;
        overflow: hidden;
        background-color: rgb(236, 115, 33);
    }
    li {float: left;}
    li a {
        display: block;
        color: white;
        text-align: center;
        padding: 14px 16px;
        text-decoration: none;
    }
    li a:hover {background-color: rgb(231, 165, 41);}

    td {
        color: rgb(120, 120, 120);
        background-color: rgba(244, 244, 244, 0.3);
        border-width: 1px;
        border-style: solid;
        border-color: rgb(244, 244, 244, 0.3);
        font-size: 9pt;
        padding-top: 10px;
        padding-right: 10px;
        padding-bottom: 10px;
```

```

padding-left: 10px;
font-size: 12pt
}
td.atas {
color: rgb(120, 120, 120);
background-color: #f2efef;
border-width: 1px;
border-style: solid;
border-color: #f2efef;
font-size: 9pt;
font-weight: bold;
padding-top: 5px;
padding-right: 5px;
padding-bottom: 5px;
padding-left: 5px;
text-align: center;
}
td.bawah {
color: rgb(120, 120, 120);
background-color: #f2efef;
border-width: 1px;
border-style: solid;
border-color: #f2efef;
font-size: 9pt;
font-weight: bold;
padding-top: 5px;
padding-right: 5px;
padding-bottom: 5px;
padding-left: 5px;
text-align: center;
}
td.foot{
color: #666666;
margin-top: 40px;
font-size: 12px;
text-align: center;
background-color: #f2efef;
}

tr.text_tengah{text-align: center;}

```

```

</style>
</head>
<body>
<table width="100%">
  <thead>
    <th class="menu" colspan="2">
      <ul>

```

```

        <li><a class="active" href="tugas.html">Home</a></li>
        <li><a href="pendidikan.html">Pendidikan</a></li>
        <li><a href="jadwal.html">Jadwal Kuliah</a></li>
        <li><a href="aktivitas.html">Aktivitas</a></li>
    </ul>
</th>
</thead>
<tbody>
    <tr>
        <td class="atas"><h1>Jadwal Kuliah</h1></td>
    </tr>
    <tr class="text_tengah">
        <td></td>
    </tr>
    <tr><td><center>
    <table width="80%" border="1">
        <tr class="text_tengah" bgcolor="gray"><td
colspan="6">SENIN</td></tr>
        <tr
bgcolor="lightgray"><td>Mulai</td><td>Selesai</td><td>Jenis</td><td>Mata
Kuliah</td><td>Ruang</td><td>Pengajar</td></tr>
        <tr><td>18:00</td><td>20:00</td><td>Kuliah</td><td>KB077073 -
MULTIMEDIA JARINGAN (B1 T4)</td><td>312</td><td>RISANTO DARMAWAN</td></tr>
        <tr><td>20:00</td><td>22:00</td><td>Kuliah</td><td>BB075022 -
TECHNOPRENEURSHIP (B1 T4)</td><td>312</td><td>SULISTIANTO</td></tr>
        <tr class="text_tengah" bgcolor="gray"><td
colspan="6">SELASA</td></tr>
        <tr
bgcolor="lightgray"><td>Mulai</td><td>Selesai</td><td>Jenis</td><td>Mata
Kuliah</td><td>Ruang</td><td>Pengajar</td></tr>
        <tr class="text_tengah"><td colspan="6">Tidak ada jadwal kuliah
pada hari ini</td></tr>
        <tr class="text_tengah" bgcolor="gray"><td
colspan="6">RABU</td></tr>
        <tr
bgcolor="lightgray"><td>Mulai</td><td>Selesai</td><td>Jenis</td><td>Mata
Kuliah</td><td>Ruang</td><td>Pengajar</td></tr>
        <tr><td>20:00</td><td>22:00</td><td>Kuliah</td><td>BB075043 -
TEKNOLOGI MEDIA (KKNI)</td><td>101</td><td>Dr. HARJONO PADMONO PUTRO, ST.,
M.Kom</td></tr>
        <tr class="text_tengah" bgcolor="gray"><td
colspan="6">KAMIS</td></tr>
        <tr
bgcolor="lightgray"><td>Mulai</td><td>Selesai</td><td>Jenis</td><td>Mata
Kuliah</td><td>Ruang</td><td>Pengajar</td></tr>
        <tr><td>20:00</td><td>22:00</td><td>Kuliah</td><td>KK077063 -
PENGOLAHAN CITRA (B1 T4)</td><td>312</td><td>NINUK WILIANI</td></tr>

```




```

        <tr class="text_tengah" bgcolor="gray"><td
colspan="6">JUMAT</td></tr>
        <tr
bgcolor="lightgray"><td>Mulai</td><td>Selesai</td><td>Jenis</td><td>Mata
Kuliah</td><td>Ruang</td><td>Pengajar</td></tr>
        <tr><td>20:00</td><td>22:00</td><td>Online</td><td>KB075053 -
TEORI BAHASA DAN AUTOMATA (KKNI)</td><td>312</td><td>Ali Khumaidi, S.Kom,
M.Kom</td></tr>
        <tr class="text_tengah" bgcolor="gray"><td
colspan="6">SABTU</td></tr>
        <tr
bgcolor="lightgray"><td>Mulai</td><td>Selesai</td><td>Jenis</td><td>Mata
Kuliah</td><td>Ruang</td><td>Pengajar</td></tr>
        <tr><td>09:00</td><td>10:00</td><td>Kuliah</td><td>TKB207133 -
Grafika Komputer (C1 T2)</td><td>309</td><td>Rizki Hesamanda, S.kom,
M.kom</td></tr>
        <tr><td>15:00</td><td>16:00</td><td>Kuliah</td><td>TKB207433 -
Pemrograman Web (C1 T2)</td><td>309</td><td>AVIP KURNIAWAN</td></tr>
        <tr class="text_tengah" bgcolor="gray"><td
colspan="6">JUMAT</td></tr>
        <tr
bgcolor="lightgray"><td>Mulai</td><td>Selesai</td><td>Jenis</td><td>Mata
Kuliah</td><td>Ruang</td><td>Pengajar</td></tr>
        <tr><td>10:00</td><td>12:00</td><td>Praktek</td><td>KB075077 -
Praktek Pemrograman Web</td><td>Lab</td><td>Arif</td></tr>

</table></center></td></tr>

<tr>
<td class="foot">CopyRight @ Des 2022 - Dio Dimas Ramadhan -
2170234029<br>Teknik Informatika - UNKRIS<br>All right reserved</td>
</tr>

```

Home	Pendidikan	Jadwal Kuliah	Aktivitas
Jadwal Kuliah			
			
SENIN			
Mulai	Selesai	Jenis	Mata Kuliah
18.00	20.00	Kuliah	KB077073 - MULTIMEDIA JARINGAN (B1 T4)
20.00	22.00	Kuliah	BB075022 - TEKNOLOGI MEDIA (B1 T4)
Ruang			
Pengajar			
312			
RISANTO DAMMAWAN			
312			
BULISTANTO			
SELASA			
Tidak ada jadwal kuliah pada hari ini			
RABU			
Mulai	Selesai	Jenis	Mata Kuliah
20.00	22.00	Kuliah	BB075043 - TEKNOLOGI MEDIA (KKNI)
Ruang			
Pengajar			
101			
Dr. HARJONO PRADMONO PUTRO, ST, M.Kom			
KAMIS			
Mulai	Selesai	Jenis	Mata Kuliah
20.00	22.00	Kuliah	KK077063 - PENGOLOHAN CITRA (B1 T4)
Ruang			
Pengajar			
312			
NINUK WILIANI			
JUMAT			
Mulai	Selesai	Jenis	Mata Kuliah
20.00	22.00	Online	KB075053 - TEORI BAHASA DAN AUTOMATA (KKNI)
Ruang			
Pengajar			
312			
Ali Khumaidi, S.Kom, M.Kom			
SABTU			
Mulai	Selesai	Jenis	Mata Kuliah
09.00	10.00	Kuliah	TKB207133 - Grafika Komputer (C1 T2)
Ruang			
Pengajar			
309			
Rizki Hesamanda, S.kom, M.kom			

aktivitas.html

```
<> Aktivitas.html > ...
29         font-size: 9pt;
30         padding-top: 10px;
31         padding-right: 10px;
32         padding-bottom: 10px;
33         padding-left: 10px;
34         font-size: 12pt
35     }
36     td.atas {
37         color: rgb(120, 120, 120);
38         background-color: #f2efef;
39         border-width: 1px;
40         border-style: solid;
41         border-color: #f2efef;
42         font-size: 9pt;
43         font-weight: bold;
44         padding-top: 5px;
45         padding-right: 5px;
46         padding-bottom: 5px;
47         padding-left: 5px;
48         text-align: center;
49     }
50     td.bawah {
51         color: rgb(120, 120, 120);
52         background-color: #f2efef;
53         border-width: 1px;
54         border-style: solid;
55         border-color: #f2efef;
56         font-size: 9pt;
57         font-weight: bold;
58     }
59 }
60
61 <> Aktivitas.html > ...
1  <!DOCTYPE html>
2  <html>
3
4  <head>
5      <style>
6          body{font-family: 'Fira Sans', sans-serif;color:rgb(120, 120, 120);}
7          ul {list-style-type: none;
8              margin: 0;
9              padding: 0;
10             overflow: hidden;
11             background-color: rgb(236, 115, 33);
12         }
13         li {float: left;}
14         li a {
15             display: block;
16             color: white;
17             text-align: center;
18             padding: 14px 16px;
19             text-decoration: none;
20         }
21         li a:hover {background-color: rgb(231, 165, 41);}
22
23         td {
24             color: rgb(120, 120, 120);
25             background-color: rgba(244, 244, 244, 0.3);
26             border-width: 1px;
27             border-style: solid;
28             border-color: rgb(244, 244, 244, 0.3);
29             font-size: 9pt;
```

```

<ul>
  <li><a class="active" href="tugas.html">Home</a></li>
  <li><a href="pendidikan.html">Pendidikan</a></li>
  <li><a href="jadwal.html">Jadwal Kuliah</a></li>
  <li><a href="aktivitas.html">Aktivitas</a></li>
</ul>
</th>
</thead>
<tbody>
  <tr>
    <td class="atas"><h1>Pengalaman Organisasi</h1></td>
  </tr>
  <tr class="text_tengah">
    <td></td>
  </tr>
  <tr><td><center>
    <table width="80%" border="1">
      <tr><td align="right">Periode 2019 - 2020:</td><td>Tim Rekrutmen PJLP dan Tenaga Ahli</td></tr>
      <tr><td align="right">Maret 2019:</td><td>Tim Rekrutmen Tenaga Ahli</td></tr>
      <tr><td align="right">Periode 2018 - 2019:</td><td>Wakil Karang Taruna Tingkat Desa Api </td></tr>
      <tr><td align="right">Agustus 2017:</td><td>Wakil Karang Taruna Tingkat Konohagakure</td></tr>
    </table></center></td></tr>
  <tr>
    <td class="foot">CopyRight @ Nov 2022 - Dio Dimas Ramadhan - 2170234029<br>Teknik Informatika - UNKRI
  </td>
  </tr>
</tbody>
</table>
</body>
</html>

```



PERTEMUAN 3

LATIHAN

Latihan 1

```
<html>
<head><title>Alert Box</title></head>
<body>
  <script>window.alert("Ini merupakan pesan untuk anda")</script>
</body>
</html>
```

This page says

Ini merupakan pesan untuk anda

OK

Latihan 2

```
<html>
<head><title>Skript JavaScript</title></head>
<body>
  Percobaan memakai JavaScript:<br>
  <script>
    document.write("Selamat mencoba JavaScript<br>");
    document.write("Semoga Sukses!");
  </script>
</body>
</html>
```

Percobaan memakai JavaScript:
Selamat mencoba JavaScript
Semoga Sukses!

Latihan 3

```
<html>
<head><title>Pemasukan Data</title></head>
<body>
  <script>var nama = prompt("Siapa nama anda ?", "Masukkan nama anda");
    document.write("Hai, " + nama);
  </script>
</body>
</html>
```

This page says

Siapa nama anda ?

OK

Cancel

Hai, Dio Dimas Ramadhan

Latihan 4

```
<html>
<head> <title>Contoh Program JavaScript</title></head>
<script>
    function pesan() {alert("Memanggil javascript lewat body onload")}
</script>
<body onload=pesan()>
</body>
</html>
```

This page says

Memanggil javascript lewat body onload

OK

Latihan 5

```
<html>
<head><title>Contoh Program Javascript</title></head>
<script type="text/Javascript">
    function test(val1, val2){
        document.write("<br>" + "Perkalian : val1*val2 "+" <br>")
        document.write(val1*val2)
        document.write("<br>" + "Pembagian : val1/val2 "+" <br>")
        document.write(val1/val2)
        document.write("<br>" + "Penjumlahan : val1+val2 "+"<br>")
        document.write(val1+val2)
        document.write("<br>" + "Pengurangan : val1-val2 "+"<br>")
        document.write(val1-val2)
        document.write("<br>" + "Modulus : val%val2 "+"<br>")
        document.write(val1%val2)
    }
</script>
<body><input type="button" name="button1" value="arithmetic"
onclick=test(9,4)></body>
</html>
```

arithmetic

Perkalian : $val1 * val2$
36
Pembagian : $val1 / val2$
2.25
Penjumlahan : $val1 + val2$
13
Pengurangan : $val1 - val2$
5
Modulus : $val1 \% val2$
1

Latihan 6

```
<html>
<head><title>Contoh Program Javascript</title></head>
<script>
  function test(){
    val1=window.prompt("Nilai I :")
    val2=window.prompt("Nilai II :")
    document.write("<br> "+" val1==val2 "+" <br>")
    document.write(val1==val2)
    document.write("<br> "+" val1!=val2 "+" <br>")
    document.write(val1!=val2)
    document.write("<br> "+" val1&val2 "+" <br>")
    document.write(parseInt(val1)>parseInt(val2))
    document.write("<br> "+" val1&val2 "+" <br>")
    document.write(parseInt(val1)<parseInt(val2))
  }
</script>
<body><input type="button" name="button1" value="Relational"
onclick=test()></body>
</html>
```

Relational

This page says

Nilai I :

5

OK

Cancel

This page says

Nilai II :

3

OK

Cancel

val1==val2
false
val1!=val2
true
val1&val2
true
val1&val2
false

Latihan 7

```
<html>
<head><title>Contoh Program Javascript</title></head>
<body>
  <script>
    var nilai = prompt("Nilai (0-100): ", 0);
    var hasil = "";
    if (nilai >= 60)
      hasil = "Lulus";
    else
      hasil = "Tidak Lulus";
    document.write("Hasil: " + hasil);
  </script>
</body>
</html>
```

This page says

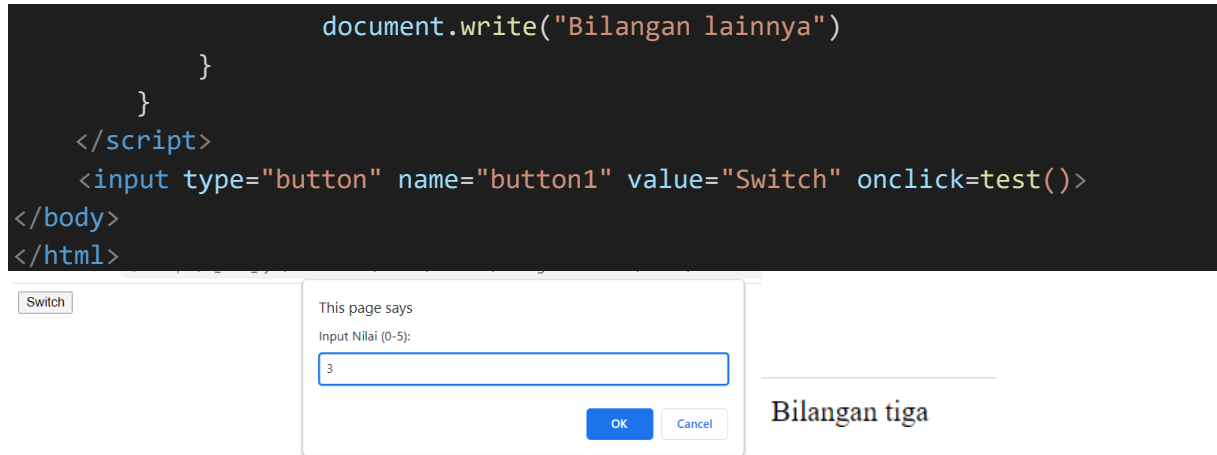
Nilai (0-100):

OK Cancel

Hasil: Lulus

Latihan 8

```
<html>
<head><title>Contoh Program Javascript</title></head>
<body>
  <script>
    function test(){
      val1 = window.prompt("Input Nilai (0-5): ");
      switch(val1){
        case "1":
          document.write("Bilangan satu")
          break
        case "1":
          document.write("Bilangan satu")
          break
        case "2":
          document.write("Bilangan dua")
          break
        case "3":
          document.write("Bilangan tiga")
          break
        case "4":
          document.write("Bilangan empat")
          break
        case "5":
          document.write("Bilangan lima")
          break
        default:
```



Latihan 9



Latihan 10



0
1
2
3
4
5
6
7
8
9
10

Latihan 11

```
<html>
<head>
  <title>Contoh Program Javascript</title>
</head>
<body>
  <script>
    function test() {
      var val1 = document.kirim.T1.value
      if (val1%2==0){
        document.kirim.T2.value="Bilangan Genap";}
      else{
        document.kirim.T2.value="Bilangan Ganjil";}
    }
  </script>
  <form method="POST" name="kirim">
    <p>BIL <input type="text" name="T1" size="20"> MERUPAKAN BIL <input
type="text" name="T2" size="20"></p>
    <p><input type="button" value="TEBAK" name="B1" onclick=test()></p>
  </form>
</body>
</html>
```

BIL MERUPAKAN BIL

Latihan 12

```
<html>
<head>
  <title>Object Document</title>
</head>
<body>
  <script>
    function ubahWarnaLB(warna) {
      document.bgColor = warna;
    }
    function ubahWarnaLD(warna) {
      document.fgColor = warna;
    }
  </script>
  <form>
    <input type="button" value="Latar Belakang Hijau"
onclick=ubahWarnaLB("green")>
    <input type="button" value="Latar Belakang Putih"
onclick=ubahWarnaLB("white")>
    <input type="button" value="Teks Kuning" onclick=ubahWarnaLD("yellow")>
    <input type="button" value="Teks Biru" onclick=ubahWarnaLD("blue")>
    Praktek Object Document
  </form>
</body>
</html>
```

Latar Belakang Hijau Latar Belakang Putih Teks Kuning Teks Biru Praktek Object Document

TUGAS

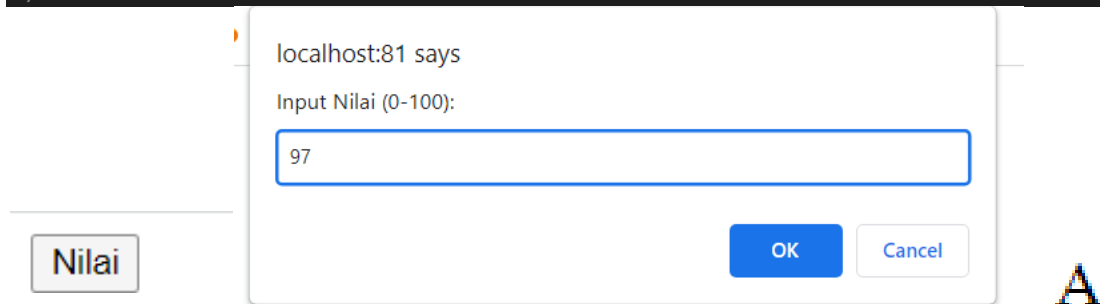
konversi_nilai.html

```
<html>
<head>
  <title>Konversi Nilai</title>
</head>
<body>
  <script>
    function test() {
      val1 = window.prompt("Input Nilai (0-100): ");
      if (val1 >= 0 && val1 <= 40)
        document.write("E")
      else if (val1 >= 41 && val1 <= 55)
        document.write("D")
    }
  </script>
</body>
</html>
```

```

        else if (val1 >= 56 && val1 <= 60)
            document.write("C")
        else if (val1 >= 61 && val1 <= 65)
            document.write("BC")
        else if (val1 >= 66 && val1 <= 70)
            document.write("B")
        else if (val1 >= 71 && val1 <= 80)
            document.write("AB")
        else if (val1 >= 81 && val1 <= 100)
            document.write("A")
    }
</script>
<input type="button" name="button1" value="Nilai" onclick=test()>
</body>
</html>

```



kalkulator.html

```

<html>
<head><title>Program Calculator</title></head>
<body>
    Bil 1: <input type="text" id="bil1">&nbsp;
    Bil 2: <input type="text" id="bil2">&nbsp;
    <input type="button" name="button1" value="+" onclick=tambah()>
    <input type="button" name="button2" value="-" onclick=kurang()>
    <input type="button" name="button3" value="x" onclick=kali()>
    <input type="button" name="button2" value="/" onclick=bagi()>
    Hasil: <input type="text" id="hasil">
    <script>
        var bil1="";
        var bil2="";
        var hasil="";
        function tambah() {
            bil1=document.getElementById("bil1").value;
            bil2=document.getElementById("bil2").value;
            hasil=parseInt(bil1)+parseInt(bil2);
            document.getElementById("hasil").value=hasil;
        }
        function kurang() {

```

```
        bil1=document.getElementById("bil1").value;
        bil2=document.getElementById("bil2").value;
        hasil=parseInt(bil1)-parseInt(bil2);
        document.getElementById("hasil").value=hasil;
    }
    function kali() {
        bil1=document.getElementById("bil1").value;
        bil2=document.getElementById("bil2").value;
        hasil=parseInt(bil1)*parseInt(bil2);
        document.getElementById("hasil").value=hasil;
    }
    function bagi() {
        bil1=document.getElementById("bil1").value;
        bil2=document.getElementById("bil2").value;
        hasil=parseInt(bil1)/parseInt(bil2);
        document.getElementById("hasil").value=hasil;
    }
</script>
</body>
</html>
```

Bil 1: Bil 2: Hasil:

PERTEMUAN 4

LATIHAN

Latihan 1

latihan1_mod_1.php

```
<html>
<head><title>Variabel</title></head>
<body>
<?php
    $nilai_1=10;
    $nilai_2=3;
    $nilai_3=2 * $nilai_1 + 8 * $nilai_2;
    echo "Nilai = ".$nilai_3;
    echo "<br>";
    $jumlah=$nilai_1+$nilai_2;
    echo "Hasil dari $nilai_1 + $nilai_2 adalah: $jumlah";
    echo "<br>Nama : Dio Dimas Ramadhan<br>";
    echo "NIM : 2170234029";
?>
</body>
</html>
```

Nilai = 44
Hasil dari 10 + 3 adalah: 13
Nama : Dio Dimas Ramadhan
NIM : 2170234029

Latihan 2

latihan2_array.php

```
<html>
<head><title>Pemrograman PHP dengan Array</title></head>
<body>
<?php
    $nama[]="Agung Teguh";
    $nama[]="Wibowo";
    $nama[]="Almais";
    echo $nama[1].$nama[2].$nama[0];
    echo "<br>";
?>
</body>
```

```
</html>
```

WibowoAlmaisAgung Teguh

Latihan 3

latihan2_konversi_tipe_data.php

```
<html>
<head><title>Konversi Tipe</title></head>
<body>
<?php
    $a=300.4;
    echo "<br>";
    echo "Tipe Double :".doubleval($a)."<br>";
    echo "Tipe Integer :".intval($a)."<br>";
    echo "Tipe String :".strval($a)."<br>";
?>
</body>
</html>
```

Tipe Double :300.4
Tipe Integer :300
Tipe String :300.4

Latihan 4

latihan4_tanggal.php

```
<html>
<head><title>Tanggal</title></head>
<body>
<?php
    echo date("m-F-Y, g:i:s a");
?>
</body>
</html>
```

11-November-2022, 12:54:53 pm

Latihan 5

latihan5_luas_persegi_panjang.php)

```
<html>
<head><title>Luas Persegi Panjang</title></head>
<body>
<?php
    $panjang=9;
    $lebar=3;
    $luas=$panjang*$lebar;
    $keliling=2*($panjang+$lebar);
    echo "Diketahui: Panjang(p) = ".$panjang ." dan Lebar(l) = ".$lebar;
    echo "<br>";
    echo "Luas (L=pxl) = ".$luas;
    echo "<br>";
    echo "Keliling (K=2(p+l)) = ".$keliling;
?>
</body>
</html>
```

Diketahui: Panjang(p) = 9 dan Lebar(l) = 3
Luas (L=pxl) = 27
Keliling (K=2(p+l)) = 24 |

Latihan 6

(latihan6_format_tgl.php)

```
<html>
<head><title>Tugas Akhir 1 - Tanggalan</title></head>
<body>
<?php
    echo date('l, d-m-Y');
    echo "<br/>";
    echo date('D . m / y');
    echo "<br/>";
    echo date('D - M . Y');
    echo "<br/>";
    echo "Tanggal: ".date('d-m-Y');
    echo "<br/>";
    echo "Jam : " . date("h:i:s a");
    echo "<br/>";
    echo "Tgl : ".date('d');
    echo "<br/>";
```

```

        echo "Bulan : ".date('M');
        echo "<br/>";
        echo "Tahun : ".date('Y');
        echo "<br/>";
    ?>
</body>
</html>

```

```

Thursday, 15-12-2022
Thu . 12 / 22
Thu - Dec . 2022
Tanggal: 15-12-2022
Jam : 08:32:18 am
Tgl : 15
Bulan : Dec
Tahun : 2022

```

Latihan 7

(latihan7_biodata.php)

```

<!DOCTYPE html>
<html>
<head>
    <title>Tugas Akhir - Bioda</title>
    <style>
        body{font-family: 'Fira Sans', sans-serif;color:rgb(120, 120, 120);}
        td {
            color: rgb(120, 120, 120);
            background-color: rgba(244, 244, 244, 0.3);
            border-width: 1px;
            border-style: solid;
            border-color: rgb(244, 244, 244, 0.3);
            font-size: 9pt;
            padding-top: 10px;
            padding-right: 10px;
            padding-bottom: 10px;
            padding-left: 10px;
            font-size: 12pt
        }
        td.atas {
            color: rgb(120, 120, 120);
            background-color: #f2efef;
            border-width: 1px;
            border-style: solid;

```




```

        border-color: #f2efef;
        font-size: 10pt;
        font-weight: bold;
        padding-top: 2px;
        padding-right: 2px;
        padding-bottom: 2px;
        padding-left: 2px;
        text-align: right;
    }
</style>
</head>

<body>
    <?php
        echo "<center><form method='POST'>";
        echo "<h1>BIO DATA</h1>";
        echo "<table width='60%'>";
        echo "<tr><td class='atas' width='30%'>Nama :</td><td width='30%'><input
type='text' name='name' value='Dio Dimas Ramadhan'></td></tr>";
        echo "<tr><td class='atas'>NIM :</td><td><input type='text' name='name'
value='2170236003'></td></tr>";
        echo "<tr><td class='atas'>Kelas :</td><td><input type='text' name='name'
value='P2K'></td></tr>";
        echo "<tr><td class='atas'>Program Study :</td><td><input type='text'
name='name' value='Teknik Informatika'></td></tr>";
        echo "<tr><td class='atas'>Agama :</td><td><select name='agama'>
<option value='islam'>Islam</option>
<option value='protestan'>Protestan Java</option>
<option value='katolik'>Katolik</option>
<option value='hindu'>Hindu</option>
<option value='budho'>Budha</option>";
        echo "</select></td></tr>";
        echo "<tr><td class='atas'>Jenis Kelamin :</td><td><input type='radio'
name='jenis_kelamin' value='l'>Laki-laki
<input type='radio' name='jenis_kelamin' value='p'>Perempuan</td></tr>";
        echo "<tr><td class='atas'>E-Mail :</td><td><input type='email'
name='email' value='isibiodata@gmail.com'></td></tr>";
        echo "<tr><td class='atas'>Foto :</td><td><img src='dimas.jpg'
width='200px'></img></td></tr>";
        echo "<tr><td class='atas'>&nbsp;</td><td class='atas'><center><input
type='submit' value=' Simpan '> <input type='reset' value=' Cancel
'></center></td></tr>";
        echo "</table>";
        echo "</form></center>";
    ?>
</body>
</html>

```

BIO DATA

Nama :	<input type="text" value="Dio Dimas Ramadhan"/>
NIM :	<input type="text" value="2170234022"/>
Kelas :	<input type="text" value="P2K"/>
Program Study :	<input type="text" value="Teknik Informatika"/>
Agama :	<input type="text" value="Islam"/>
Jenis Kelamin :	<input type="radio"/> Laki-laki <input type="radio"/> Perempuan
E-Mail :	<input type="text" value="isibiodata@gmail.com"/>
Foto :	
<input type="button" value="Simpan"/> <input type="button" value="Cancel"/>	

Latihan Hal 59-61

post.php

```
<!DOCTYPE html>
<html>
<head>
  <title></title>
</head>
<body>
  <form method="POST" action="postAct.php">
    <table width="400" align="center" cellpadding="2" cellspacing="2">
      <tr><td width="130">Nama :</td><td><input type="text" name="nama"
value="Okbye Tribudiawan"></td></tr>
      <tr><td>E-Mail :</td><td><input type="email" name="email"
value="isibiodata@gmail.com"></td></tr>
      <tr><td><input type="submit" name="btnLogin" value="Login">
<input type="reset" name="reset" value="Reset"></td></tr>
    </table>
  </form>
</body>
</html>
```

Nama :	<input type="text" value="Dio Dimas Ramadhan"/>
E-Mail :	<input type="text" value="isibiodata@gmail.com"/>
<input type="button" value="Login"/> <input type="button" value="Reset"/>	

postAct.php

```
<?php
echo "<center>Nama :".$_POST['nama'].<center><br>";
echo "<center>Email :".$_POST['email'].<center><br>";
?>
```

inc.php

```
<?php
$angka=90;
?>
```

proses.php

```
<?php
include "inc.php";
echo $angka;
echo "<br>";
if ($angka==100){
    echo "Memuaskan";
}elseif ($angka<100&&$angka>=85){
    echo "Sangat Baik";
}elseif ($angka<85&&$angka>70){
    echo "Baik";
}elseif ($angka<70&&$angka>=55){
    echo "Cukup";
}elseif ($angka<55&&$angka>=0){
    echo "Kurang";
}
?>
```

90

Sangat Baik

linkcookies.php

```
<?php
setcookie("variable_cookies","Ini adalah variable cookies",time()+60);
echo "<a href=cekcookies.php>Cek Cookies</a>";
?>
```

Cek Cookies

cekcookies.php

```
<?php
if (isset($variable_cookies)){
    echo "Variable cookiesnya '$variable_cookies' nilainya adalah
".$variable_cookies;
}else{
    echo "Variable cookies belum diterapkan";}
?>
```

redirect_halaman.php

```
<html>
<head>
    <meta http-equiv="refresh" content="2;
url=http://localhost:81/tugas_akhir/post.php">
</head>
<body>
    Test Redirect
</body>
</html>
```

Test Redirect

input.php

```
<!DOCTYPE html>
<html>
<head>
    <title>Input</title>
</head>
<body>
    <form method="POST" action="hasil kirim.php">
        <table width="400" align="center" cellpadding="2" cellspacing="2">
            <tr><td width="130">Nama :</td><td><input type="text" name="nama"
value="Sumardi"></td></tr>
            <tr><td>
```

```

        <input type="submit" name="btnLogin" value="Kirim">
        <input type="reset" name="reset" value="Reset"></td></tr>
    </table>
</form>
</body>
</html>

```

Nama :

hasilkirim.php

```

<?php
if (empty($_POST['nama'])){
    header("location:kosong.php");
}else{
    echo "<center>Nama :".$_POST['nama']. "<center><br>";
}
?>

```

localhost/Tugas/hasilkirim.php

Nama :Dio Dimas Ramadhan

kosong.php

```

<?php
echo "Data Kosong";
?>

```

Data Kosong

TUGAS

Tugas 1

```
<html>
<head><title>Tanggalan</title></head>
<body>
<?php
    echo date('l, d-m-Y');
    echo "<br/>";
    echo date('D . m / y');
    echo "<br/>";
    echo date('D - M . Y');
    echo "<br/>";
    echo "Tanggal: ".date('d-m-Y');
    echo "<br/>";
    echo "Jam : " . date("h:i:s a");
    echo "<br/>";
    echo "Tgl : ".date('d');
    echo "<br/>";
    echo "Bulan : ".date('M');
    echo "<br/>";
    echo "Tahun : ".date('Y');
    echo "<br/>";
?>
</body>
</html>
```

Thursday, 15-12-2022
Thu . 12 / 22
Thu - Dec . 2022
Tanggal: 15-12-2022
Jam : 08:29:52 am
Tgl : 15
Bulan : Dec
Tahun : 2022

Tugas 2

```
<!DOCTYPE html>
<html>
<head>
    <title>Tugas Akhir - Bioda</title>
    <style>
        body{font-family: 'Fira Sans', sans-serif;color:rgb(120, 120, 120);}
        td {
            color: rgb(120, 120, 120);
            background-color: rgba(244, 244, 244, 0.3);
            border-width: 1px;
            border-style: solid;
```

```

        border-color: rgb(244, 244, 244, 0.3);
        font-size: 9pt;
        padding-top: 10px;
        padding-right: 10px;
        padding-bottom: 10px;
        padding-left: 10px;
        font-size: 12pt
    }
    td.atas {
        color: rgb(120, 120, 120);
        background-color: #f2efef;
        border-width: 1px;
        border-style: solid;
        border-color: #f2efef;
        font-size: 10pt;
        font-weight: bold;
        padding-top: 2px;
        padding-right: 2px;
        padding-bottom: 2px;
        padding-left: 2px;
        text-align: right;
    }
</style>
</head>

<body>
    <?php
        echo "<center><form method='POST'>";
        echo "<h1>BIO DATA</h1>";
        echo "<table width='60%'>";
        echo "<tr><td class='atas' width='30%'>Nama :</td><td width='30%'><input
type='text' name='name' value='Dio Dimas Ramadhan'></td></tr>";
        echo "<tr><td class='atas'>NIM :</td><td><input type='text' name='name'
value='2170236003'></td></tr>";
        echo "<tr><td class='atas'>Kelas :</td><td><input type='text' name='name'
value='P2K'></td></tr>";
        echo "<tr><td class='atas'>Program Study :</td><td><input type='text'
name='name' value='Teknik Informatika'></td></tr>";
        echo "<tr><td class='atas'>Agama :</td><td><select name='agama'>
<option value='islam'>Islam</option>
<option value='protestan'>Protestan Java</option>
<option value='katolik'>Katolik</option>
<option value='hindu'>Hindu</option>
<option value='budha'>Budha</option>";
        echo "</select></td></tr>";
        echo "<tr><td class='atas'>Jenis Kelamin :</td><td><input type='radio'
name='jenis_kelamin' value='l'>Laki-laki
<input type='radio' name='jenis_kelamin' value='p'>Perempuan</td></tr>";


```

```

        echo "<tr><td class='atas'>E-Mail :</td><td><input type='email'
name='email' value='biodata@gmail.com'></td></tr>";
        echo "<tr><td class='atas'>Foto :</td><td><img src='dimas.jpg'
width='200px'></img></td></tr>";
        echo "<tr><td class='atas'>&nbsp;</td><td class='atas'><center><input
type='submit' value=' Simpan ' > <input type='reset' value=' Cancel
'></center></td></tr>";
        echo "</table>";
        echo "</form></center>";
    ?>
</body>
</html>

```

BIO DATA

Nama :	<input type="text" value="Dio Dimas Ramadhan"/>
NIM :	<input type="text" value="2170234022"/>
Kelas :	<input type="text" value="P2K"/>
Program Study :	<input type="text" value="Teknik Informatika"/>
Agama :	<input type="text" value="Islam"/>
Jenis Kelamin :	<input type="radio"/> Laki-laki <input type="radio"/> Perempuan
E-Mail :	<input type="text" value="isibiodata@gmail.com"/>
Foto :	
<input type="button" value="Simpan"/> <input type="button" value="Cancel"/>	

Tugas 3

```

<?php
include "login.php";
if (!empty($_POST['nama'])){
    ?>
    <!DOCTYPE html>
    <html>
    <head>
        <title>Halaman Website Ku</title>
    </head>
    <body>
        <hr><table width="400" align="center" cellpadding="2" cellspacing="2">
        <tr><td width="130">Nama :</td><td><input type="text" name="nama"
value="<?php echo $_POST['nama'];?>"></td></tr>

```



```

        <tr><td>E-Mail :</td><td><input type="email" name="email"
value="biodata@gmail.com"></td></tr>
    </table>
</form>
</body>
</html>
<?php
}
?>

```

Login Name :

Login

Nama :

Dio Dimas Ramadhan

E-Mail :

biodata@gmail.com

login.php

```

<!DOCTYPE html>
<html>
<head>
    <title>Login Form</title>
</head>
<body>
    <form method="POST" action="tugas3.php">
        <table width="400" align="center" cellpadding="2" cellspacing="2">
            <tr><td width="130">Login Name :</td><td><input type="text"
name="nama"></td></tr>
            <tr><td>
                <input type="submit" name="btnLogin" value="Login">
            </td></tr>
        </table>
    </form>
</body>
</html>

```

Login Name :

Login

***** SELESAI *****