


First Order Date

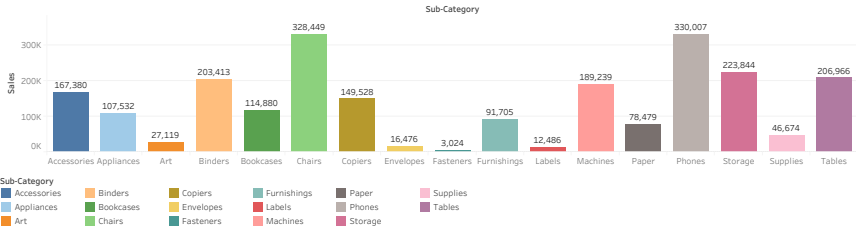


Region
Central

Subcategory Central Sales

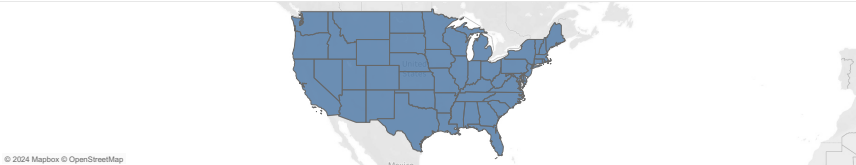
Sub-Catego...	Min Sales	Max Sales	Total Sales
Accessories	2	1,929	33,956
Appliances	0	2,405	23,582
Art	1	210	5,765
Binders	1	9,893	56,923
Bookcases	68	2,396	24,157
Chairs	27	3,505	85,231
Coolers	320	17,500	37,260
Envelopes	2	605	4,637
Fasteners	2	58	778
Furnishings	2	1,336	15,254
Labels	2	492	2,451
Machines	84	8,160	26,797
Paper	4	629	17,492
Phones	6	2,736	72,403
Storage	9	1,555	45,930
Supplies	2	4,164	9,467
Tables	67	2,679	39,155

Sub Category Total Sales



Region
All

Primary Map



Region
Multiple values

Primary Region Dashboard

Avg Sales/Order	458
Count of Orders	5,171
Discount	972
Max Sales	17,500
Min Sales	0
No of Customer	755
No of Order	2,576
No of Product	1,724
Profit	131,229
Quantity	19,398
Sales	1,180,021
Total Sales	1,180,021

Region
East

Sub Category East Sales

Sub-Catego...	Min Sales	Max Sales	Total Sales
Accessories	3	2,310	45,033
Appliances	2	2,625	34,188
Art	2	289	7,486
Binders	1	4,355	53,498
Bookcases	35	4,405	43,819
Chairs	48	4,416	96,261
Coolers	480	11,200	53,219
Envelopes	2	362	4,376
Fasteners	1	41	520
Furnishings	3	1,049	29,071
Labels	3	122	2,603
Machines	13	9,100	66,106
Paper	3	448	20,173
Phones	3	4,549	100,615
Storage	8	2,934	71,613
Supplies	3	4,664	10,760
Tables	27	2,065	39,140

Region
East

Secondary Region Dashboard

Avg Sales/Order	484
Count of Orders	2,848
Discount	414
Max Sales	11,200
Min Sales	1
No of Customer	674
No of Order	1,401
No of Product	1,422
Profit	91,523
Quantity	10,618
Sales	678,781
Total Sales	678,781

Region
East

Secondary Map

