

Sales Performance Analysis

DASHBOARD

DETAILS

Number of Region

7

Count of Region

Number of Countries

76

Count of Country

Number of Items

12

Count of Item Type

Total Profit

44.17M

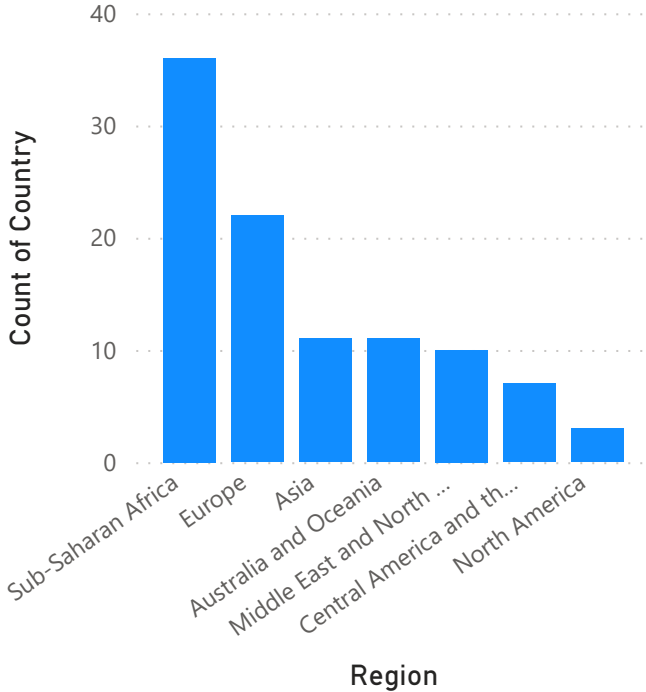
Sum of Total Profit

Total Revenue

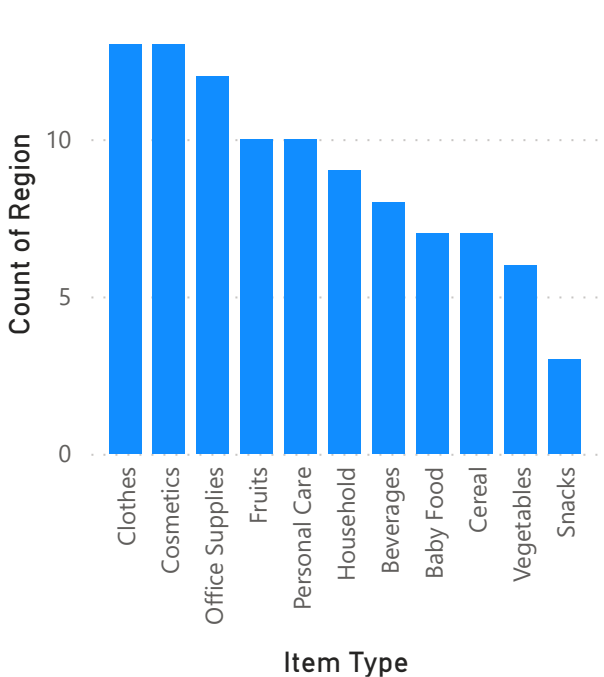
137.35M

Sum of Total Revenue

Count of Country by Region



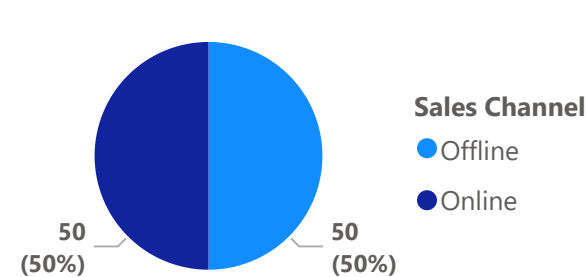
Count of Region by Item Type



SUMMARY

Asia	Bangladesh
Region	Country
9,02,980.64	6,06,834.72
Sum of Total Re...	Sum of Total Profit
Asia	Brunei
Region	Country

Count of Sales Channel by Sales Channel



Sales Performance Analysis

DASHBOARD

DETAILS

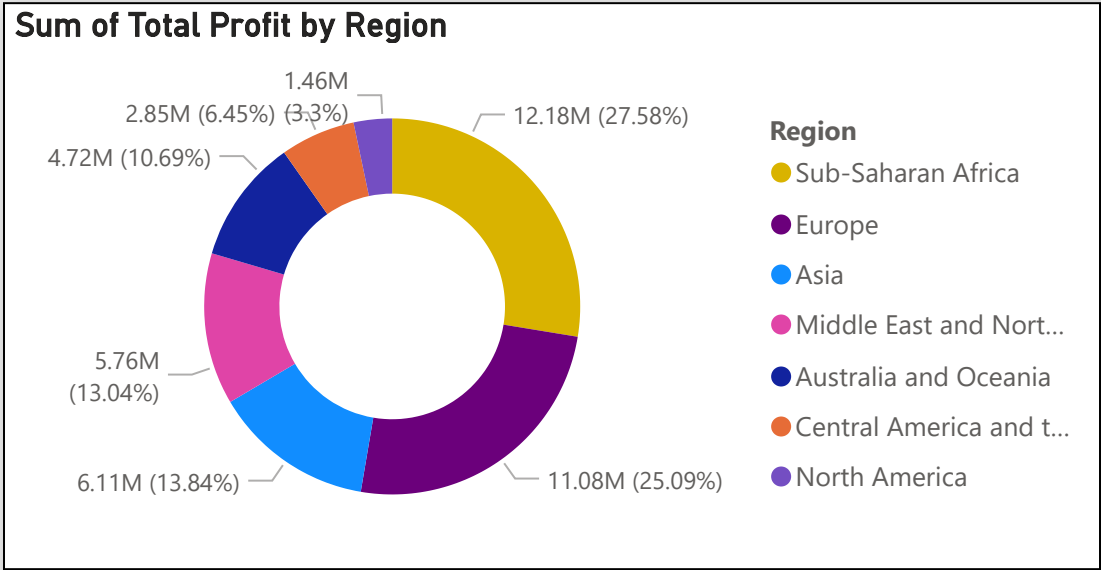
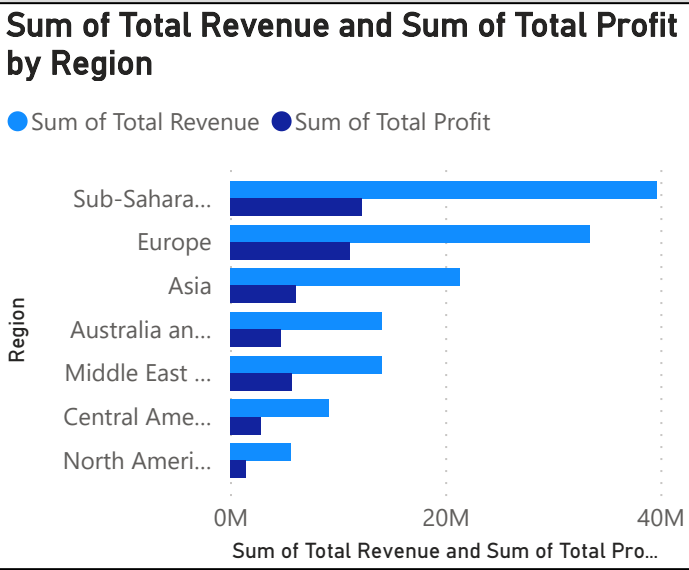
Region	Country	Sales Channel	Sum of Unit Cost	Sum of Unit Price	Sum of Units Sold	Sum of Total Profit	Sum c^
Asia	Bangladesh	Online	35.84	109.28	8263	6,06,834.72	
Asia	Brunei	Online	524.96	651.21	6708	8,46,885.00	
Asia	Kyrgyzstan	Online	90.93	154.06	124	7,828.12	
Asia	Laos	Offline	90.93	154.06	3732	2,35,601.16	
Asia	Malaysia	Offline	6.92	9.33	6267	15,103.47	
Asia	Mongolia	Offline	56.67	81.73	4901	1,22,819.06	
Asia	Myanmar	Offline	502.54	668.27	8250	13,67,272.50	
Asia	Myanmar	Online	35.84	109.28	5930	4,35,499.20	
Asia	Sri Lanka	Offline	263.33	437.20	6952	12,08,744.24	
Asia	Turkmenistan	Offline	502.54	668.27	3830	6,34,745.90	
Asia	Turkmenistan	Online	524.96	651.21	5010	6,32,512.50	
Australia and Oceania	Australia	Offline	148.90	253.15	10071	2,07,450.12	
Australia and Oceania	Australia	Online	524.96	651.21	2924	3,69,155.00	
Australia and Oceania	East Timor	Online	364.69	421.89	5908	3,37,937.60	
Australia and Oceania	Federated States of Micronesia	Online	31.79	47.45	9379	1,46,875.14	
Australia and Oceania	Fiji	Offline	35.84	109.28	9905	7,27,423.20	
Australia and Oceania	Kiribati	Online	6.92	9.33	5398	13,009.18	
Australia and Oceania	New Zealand	Online	6.92	9.33	2187	5,270.67	
Australia and Oceania	Samoa	Online	263.33	437.20	9654	16,78,540.98	
Australia and Oceania	Solomon Islands	Online	159.42	255.28	2974	2,85,087.64	
Australia and Oceania	Tuvalu	Offline	159.42	255.28	9925	9,51,410.50	
Central America and the Caribbean	Belize	Offline	35.84	109.28	5498	4,03,773.12	
Central America and the Caribbean	Costa Rica	Offline	56.67	81.73	6409	1,60,609.54	
Central America and the Caribbean	Grenada	Online	117.11	205.70	2804	2,48,406.36	
Total			19,104.80	27,676.13	512871	4,41,68,198.40	1^
<							>

SALES BY REGION :

Region's List

- Region

▼
- ☐ Select all
- ☐ Asia
- ☐ Australia and Oceania
- ☐ Central America and the Caribbean
- ☐ Europe
- ☐ Middle East and North Africa
- ☐ North America
- ☐ Sub-Saharan Africa



Total Profit

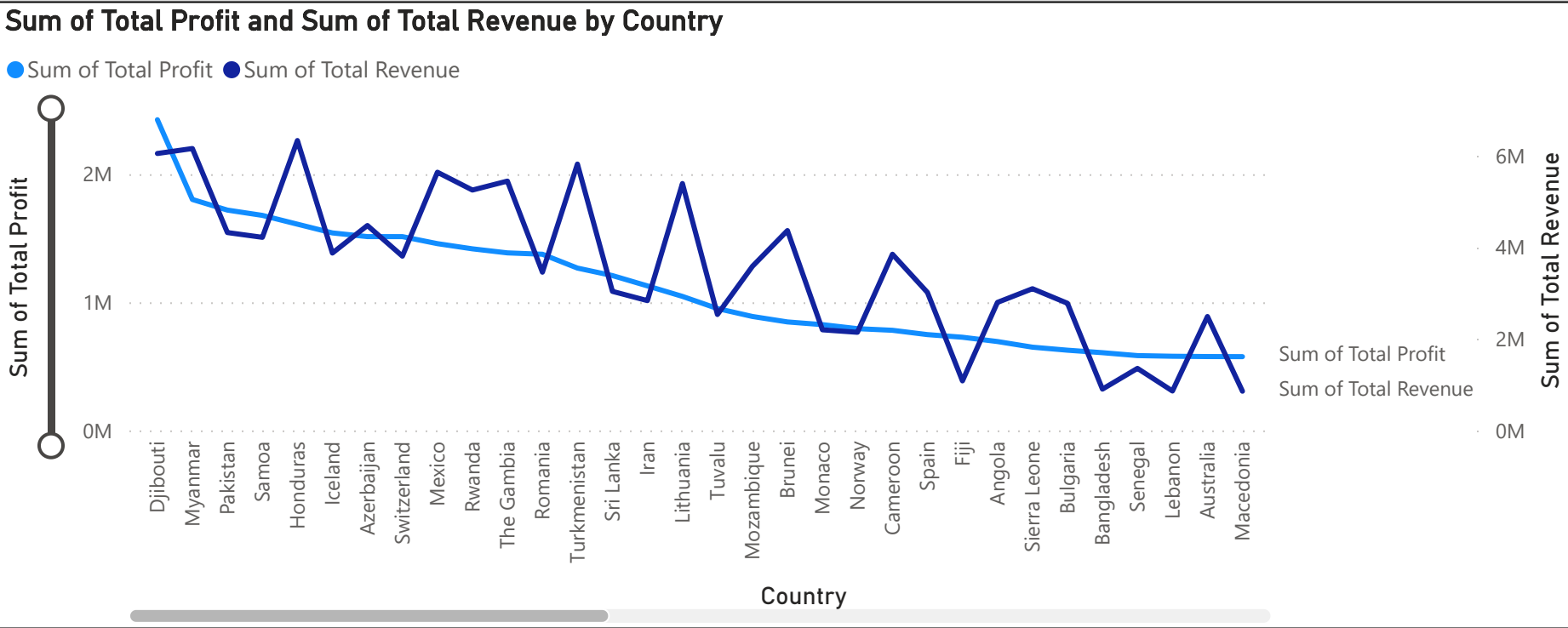
44.17M

Sum of Total Profit

Total Revenue

137.35M

Sum of Total Revenue



ITEM SALES BY UNITS :

Item's List

Item Type

☐ Select all

☐ Baby Food

☐ Beverages

☐ Cereal

☐ Clothes

☐ Cosmetics

☐ Fruits

☐ Household

☐ Meat

☐ Office Supplies

☐ Personal Care

☐ Snacks

☐ Vegetables

Number of Region

7

Count of Region

Number of Countries

76

Count of Country

Total Profit

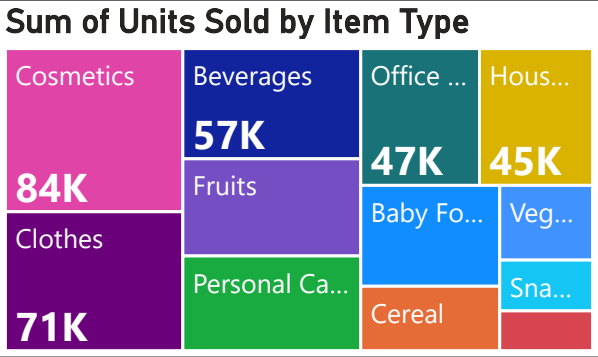
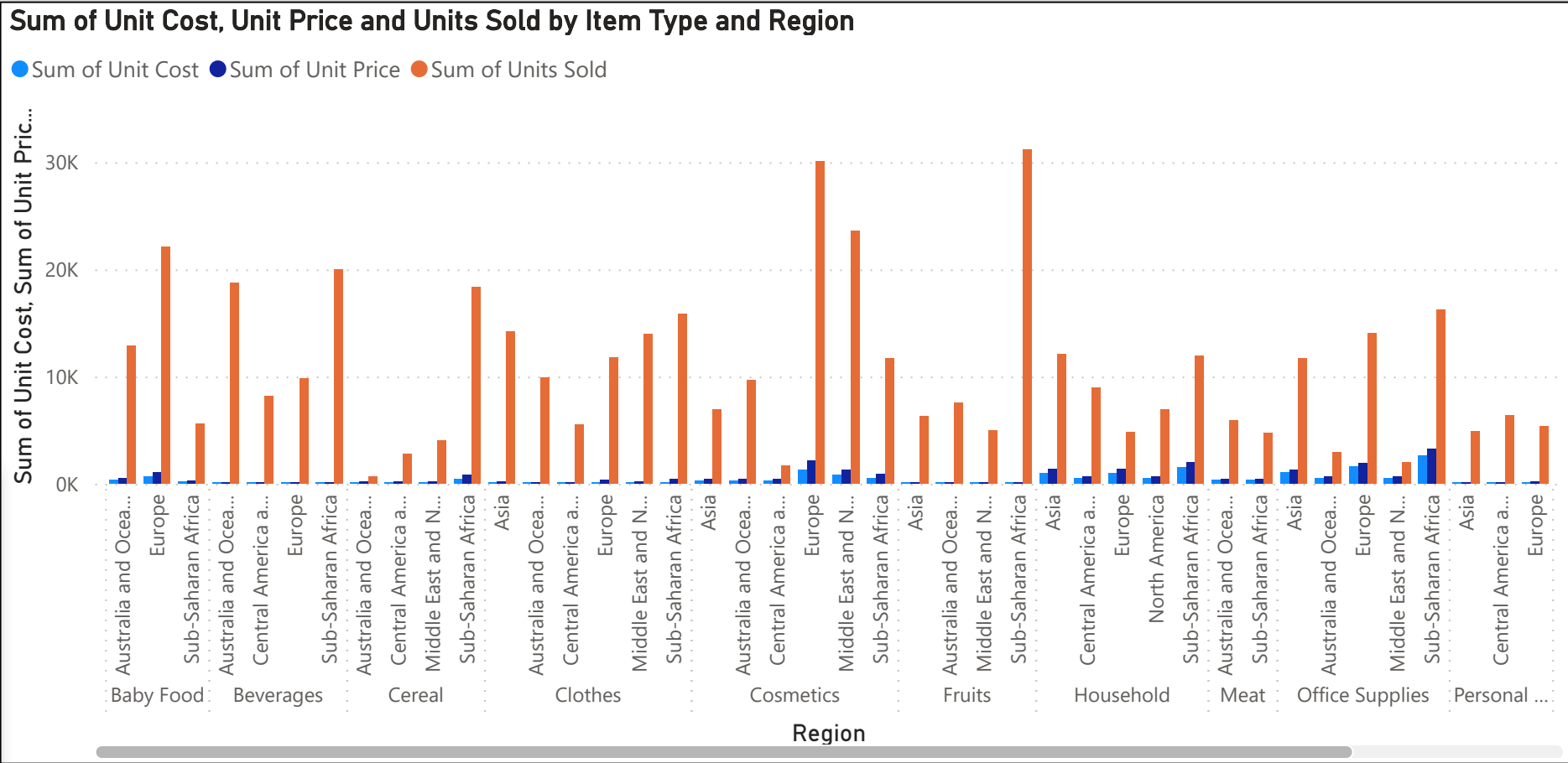
44.17M

Sum of Total Profit

Total Revenue

137.35M

Sum of Total Revenue



TARGETED SALES TO 150%

ALL REGIONS

Region

All

ALL ITEMS

Item Type

All

