

FILTER 

Outlet Location Type

All

Outlet Size

High

Medium

Small

Outlet Type

Grocery Store

Supermarket  
Type1

Supermarket  
Type2

Supermarket  
Type3

\$1.20M

TOTAL SALES



\$141

AVG SALES



8523

NO OF ITEMS



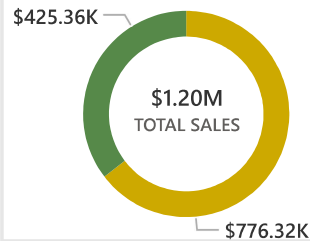
3.9

AVG RATING



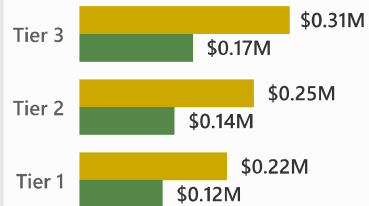
#### FAT CONTENT

Low Fat Regular

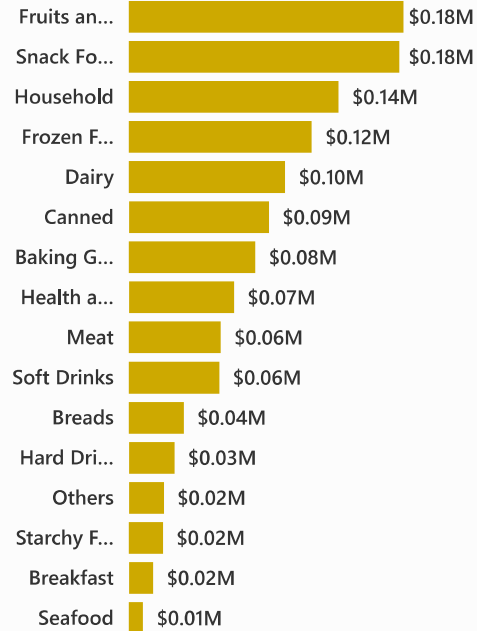


#### FAT BY OUTLET

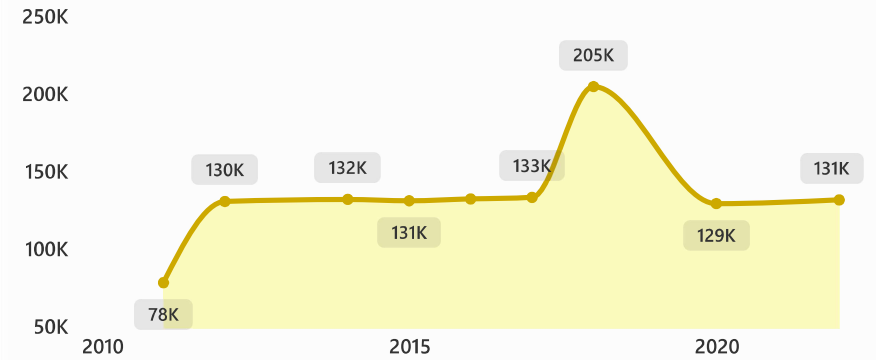
Low Fat Regular



#### ITEM TYPE

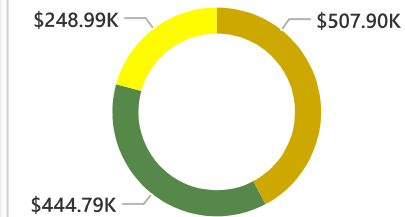


#### OUTLET ESTABLISHMENT

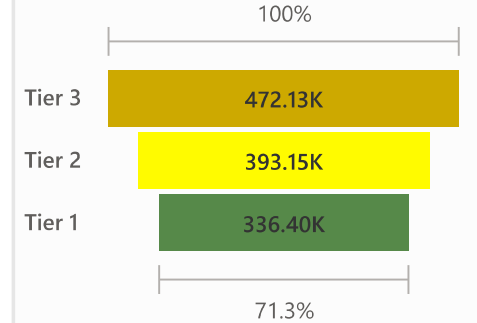


#### FAT CONTENT

Medium Small High



#### OUTLET LOCATION



#### OUTLET TYPE

Outlet Type	Total_Sales	No of Items	Avg_Sales	Avg_Rating	Average of Item Visibility
Supermarket Type1	\$787.55K	5577	\$141	4	0.06
Grocery Store	\$151.94K	1083	\$140	4	0.10
Supermarket Type2	\$131.48K	928	\$142	4	0.06
Supermarket Type3	\$130.71K	935	\$140	4	0.06